# **Consolidated Reports of Condition and Income for a Bank with Domestic Offices Only—FFIEC 041**

### Report at the close of business September 30, 2021

This report is required by law: 12 U.S.C. §324 (State member banks); 12 U.S.C. §1817 (State nonmember banks); 12 U.S.C. §161 (National banks); and 12 U.S.C. §1464 (Savings associations).

NOTE: Each bank's board of directors and senior management are

responsible for establishing and maintaining an effective system of

internal control, including controls over the Reports of Condition and

Income. The Reports of Condition and Income are to be prepared in

accordance with federal regulatory authority instructions. The Reports of Condition and Income must be signed by the Chief Financial

Officer (CFO) of the reporting bank (or by the individual performing an

equivalent function) and attested to by not less than two directors

(trustees) for State nonmember banks and three directors for state

I, the undersigned CFO (or equivalent) of the named bank, attest

that the Reports of Condition and Income (including the supporting

member banks, national banks, and savings associations.

### (20210930) (RCON 9999)

Unless the context indicates otherwise, the term "bank" in this report form refers to both banks and savings associations.

This report form is to be filed by banks with domestic offices only and total consolidated assets of less than \$100 billion, except those banks that file the FFIEC 051, and those banks that are advanced approaches institutions for regulatory capital purpose that are required to file the FFIEC 031.

schedules) for this report date have been prepared in conformance with the instructions issued by the appropriate Federal regulatory authority and are true and correct to the best of my knowledge and belief.

We, the undersigned directors (trustees), attest to the correctness of the Reports of Condition and Income (including the supporting schedules) for this report date and declare that the Reports of Condition and Income have been examined by us and to the best of our knowledge and belief have been prepared in conformance with the instructions issued by the appropriate Federal regulatory authority and are true and correct.

	Director (Trustee)
Signature of Chief Financial Officer (or Equivalent)	Director (Trustee)
October 20, 2021	
Date of Signature	Director (Trustee)
Submission of Donorte	

### Submission of Reports

FDIC Certificate Number

Each bank must file its Reports of Condition and Income (Call Report) data by either:

- (a) Using computer software to prepare its Call Report and then submitting the report data directly to the FFIEC's Central Data Repository (CDR), an Internet-based system for data collection (https://cdr.ffiec.gov/cdr/), or
- (b) Completing its Call Report in paper form and arranging with a software vendor or another party to convert the data into the electronic format that can be processed by the CDR. The software vendor or other party then must electronically submit the bank's data file to the CDR.

For technical assistance with submissions to the CDR, please contact the CDR Help Desk by telephone at (888) CDR-3111, by fax at (703) 774-3946, or by e-mail at cdr.help@cdr.ffiec.gov.

To fulfill the signature and attestation requirement for the Reports of Condition and Income for this report date, attach your bank's completed signature page (or a photocopy or a computer-generated version of this page) to the hard-copy record of the data file submitted to the CDR that your bank must place in its files.

The appearance of your bank's hard-copy record of the submitted data file need not match exactly the appearance of the FFIEC's sample report forms, but should show at least the caption of each Call Report item and the reported amount.

#### **Provident Trust Company**

Legal Title of Bank (RSSD 9017)	
Waukesha	
City (RSSD 9130)	
WI	53188
State Abbreviation (RSSD 9200)	Zip Code (RSSD 9220)
Legal Entity Identifier (LEI)	
(Report only if your institution already has a	n LEI.)(RCON 9224)

The estimated average burden associated with this information collection is 55.53 hours per respondent and is expected to vary by institution, depending on individual circumstances. Burden estimates include the time for reviewing instructions, gathering and maintaining data in the required form, and completing the information collection, but exclude the time for compiling and maintaining business records in the normal course of a respondent's activities. A Federal agency may not conduct or sponsor, and an organization(or a person) is not required to respond to a collection of information, unless it displays a currently valid OMB control number. Comments concerning the accuracy of this burden estimate and suggestions for reducing this burden should be directed to the Office of Information and Regulatory Affairs, Office of Management and Budget, Washington, DC 20503, and to one of the following: Secretary, Board of Governors of the Federal Reserve System, 20th and C Streets, NW, Washington, DC 20551; Legislative and Regulatory Analysis Division, Office of the Comptroller of the Currency. Washington, DC 20219; Assistant Executive Secretary, Federal Deposit Insurance Corporation, Washington, DC 20429.

57404 (RSSD 9050)

# **Consolidated Reports of Condition and Income for a Bank with Domestic Offices Only**

### **Table of Contents**

Signature Page	1	Schedule RC-E - Deposit Liabilities	RC-17, 18, 19
Contact Information	3,4	Schedule RC-F - Other Assets	RC-20
Report of Income		Schedule RC-G - Other Liabilities	RC-20
Schedule RI - Income Statement	_ RI-1, 2, 3, 4	Schedule RC-K - Quarterly Averages	RC-21, 22
Schedule RI-A - Changes in Bank Equity Capital	RI-5	Schedule RC-L - Derivatives and	
Schedule RI-B - Charge-offs and Recoveries on		Off-Balance Sheet Items	RC-23, 24, 25, 26
Loans and Leases and Changes in Allowances for Credit Losses		Schedule RC-M - Memoranda	RC-27, 28, 29, 30
Part I. Charge-offs and Recoveries on Loans and		Schedule RC-N - Past Due and Nonaccrual Loans, Leases, and Other Assets	RC-31, 32, 33, 34, 35
Leases Part II. Changes in Allowances for Credit Losses		Schedule RC-O - Other Data for Deposit	
	K1-0	Insurance Assessments	PC-36 37 38 30 40 41
Schedule RI-C - Disaggregated Data on the Allowance for Loan and Lease Losses			<u></u>
(to be completed only by selected banks)		Schedule RC-P— 1-4 Family Residential	
Part I. Disaggregated Data on the Allowance for		Mortgage Banking Activities (to be completed	
Loan and Lease Losses	RI-9	only by selected banks)	RC-42
Part II. Disaggregated Data on the Allowance for Credit Losses	RI-10	Schedule RC-Q— Assets and Liabilities Measured	
		at Fair Value on a Recurring Basis (to	
Schedule RI-E - Explanations	RI-11, 12	be completed only by selected banks)	RC-43, 44, 45
Report of Condition		Schedule RC-R - Regulatory Capital:	
Schedule RC - Balance Sheet	RC-1, 2	Part I. Regulatory Capital Components	
	·	and Ratios	RC-46, 47, 48, 49
Schedule RC-A - Cash and Balances Due		Part II. Risk-Weighted Assets	
From Depository Institutions		51, 52, 53, 54, 55, 56,	57, 58, 59, 60, 61, 62,63
(to be completed only by selected banks)	RC-3		
		Schedule RC-S - Servicing, Securitization,	
Schedule RC-B - Securities R	.C-3, 4, 5, 6, 7	and Asset Sale Activities	RC-64, 65
Schedule RC-C - Loans and Lease Financing Receivables:		Schedule RC-T - Fiduciary and Related Services	RC-66, 67, 68, 69
Part I. Loans and LeasesRC- 8, 9,	10, 11, 12,13		
Part II. Loans to Small Businesses and		Schedule RC-V - Variable Interest Entities	RC-70
Small Farms	RC-14, 15		
		Optional Narrative Statement Concerning	
Schedule RC-D - Trading Assets and Liabilities		the Amounts Reported in the consolidated Reports	
(to be completed only by selected banks)	<u> </u>	of Condition and Income	RC-71

For information or assistance, national banks, state nonmember banks, and savings associations should contact the FDIC's Data Collection and Analysis Section, 550 17th Street, NW, Washington, DC 20429, toll free on (800) 688-FDIC(3342), Monday through Friday between 8:00 a.m. and 5:00 p.m., Eastern Time. State member banks should contact their Federal Reserve District Bank.

### **Contact Information for the Reports of Condition and Income**

To facilitate communication between the Agencies and the bank concerning the Reports of Condition and Income, please provide contact information for (1) the Chief Financial Officer (or equivalent) of the bank signing the reports for this quarter, and (2) the person at the bank - other than the Chief Financial Officer (or equivalent) - to whom questions about the reports should be directed. If the Chief Financial Officer (or equivalent) is the primary contact for questions about the reports, please provide contact information for another person at the bank who will serve as a secondary contact for communications between the Agencies and the bank concerning the Reports of Condition and Income. Enter "none" for the contact's e-mail address or fax number if not available. Contact information for the Reports of Condition and Income is for the confidential use of the Agencies and will not be released to the public.

# Chief Financial Officer (or Equivalent) Signing the Reports

# Other Person to Whom Questions about the Reports Should be Directed

James Daley	Tammy Messmer
Name (TEXT C490)	Name (TEXT C495)
Compliance Officer	Administrative Officer
Title (TEXT C491)	Title (TEXT C496)
jdaley@provtrust.com	tmessmer@provtrust.com
E-mail Address (TEXT C492)	E-mail Address (TEXT 4086)
(262) 521-2337	(262) 521-2322
Area Code/Phone Number/Extension (TEXT C493)	Area Code/Phone Number/Extension (TEXT 8902)
(262) 521-2301	(262) 521-2301
Area Code/FAX Number (TEXT C494)	Area Code/FAX Number (TEXT 9116)

### **Chief Executive Officer Contact Information**

This information is being requested so the Agencies can distribute notifications about policy initiatives, deposit insurance assessments, and other matters directly to the Chief Executive Officers of reporting institutions. Notifications about other matters may include emergency notifications that may or may not also be sent to the institution's emergency contacts listed below. Please provide contact information for the Chief Executive Officer of the reporting institution. Enter "none" for the Chief Executive Officer's e-mail address or fax number if not available. Chief Executive Officer contact information is for the confidential use of the Agencies and will not be released to the public.

### **Chief Executive Officer**

Scott Harkness	(262) 521-2300
Name (TEXT FT42 )	Area Code/Phone Number/Extension (TEXT FT43)
sharkness@provtrust.com	(262) 521-2301
E-mail Address (TEXT FT44)	Area Code/FAX Number (TEXT FT45)

### **Emergency Contact Information**

This information is being requested so the Agencies can distribute critical, time sensitive information to emergency contacts at banks. Please provide primary contact information for a senior official of the bank who has decision-making authority. Also provide information for a secondary contact if available. Enter "none" for the contact's e-mail address or fax number if not available. Emergency contact information is for the confidential use of the Agencies and will not be released to the public.

### **Primary Contact**

### Secondary Contact

Tammy Messmer	
Name (TEXT C366)	Name (TEXT C371)
Administrative Officer	
Title (TEXT C367)	Title (TEXT C372)
tmessmer@provtrust.com	
E-mail Address (TEXT C368)	E-mail Address (TEXT C373)
(262) 521-2322	
Area Code/Phone Number/Extension (TEXT C369)	Area Code/Phone Number/Extension (TEXT C374)
(262) 521-2301	
Area Code/FAX Number (TEXT C370)	Area Code/FAX Number (TEXT C375)

### USA PATRIOT Act Section 314(a) Anti-Money Laundering Contact Information

This information is being requested to identify points-of-contact who are in charge of your bank's USA PATRIOT Act Section 314(a) information requests. Bank personnel listed could be contacted by law enforcement officers or the Financial Crimes Enforcement Network (FinCEN) for additional information related to specific Section 314(a) search requests or other anti-terrorist financing and anti-money laundering matters. Communications sent by FinCEN to the bank for purposes other than Section 314(a) notifications will state the intended purpose and should be directed to the appropriate bank personnel for review. Any disclosure of customer records to law enforcement officers or FinCEN must be done in compliance with applicable law, including the Right to Financial Privacy Act (12 U.S.C. 3401 et seq.).

Please provide information for a primary and secondary contact. Information for a third and fourth contact may be provided at the bank's option. Enter "none" for the contact's e-mail address if not available. This contact information is for the confidential use of the Agencies, FinCEN, and law enforcement officers and will not be released to the public.

Primary Contact Secondary Contact		
Tammy Messmer	james Daley	
Name (TEXT C437)	Name (TEXT C442)	
Administrative Officer	Compliance Officer	
Title (TEXT C438)	Title (TEXT C443)	
tmessmer@provtrust.com	jdaley@provtrust.com	
E-mail Address (TEXT C439)	E-mail Address (TEXT C444)	
(262) 521-2322	(262) 521-2337	
Area Code/Phone Number/Extension (TEXT C440)	Area Code/Phone Number/Extension (TEXT C445)	
Third Contact	Fourth Contact	
Name (TEXT C870)	Name (TEXT C875)	
Title (TEXT C871)	Title (TEXT C876)	
E-mail Address (TEXT C872)	E-mail Address (TEXT C877)	
Area Code/Phone Number/Extension (TEXT C873)	Area Code/Phone Number/Extension (TEXT C878)	

Provident Trust Company			
Legal Title of Bank			
Waukesha			
City			
WI		53188	
State		Zip Code	
FDIC Certificate Number:	57404		

# Consolidated Report of Income for the period January 1, 2021 – September 30, 2021

### Schedule RI—Income Statement

a. Interest and fee income on loans:          (1) Loans secured by real estate:       4435       0       1.a.1.a         (a) Loans secured by real estate:       4436       0       1.a.1.b         (b) All other loans secured by real estate.       4436       0       1.a.1.b         (c) Commercial and industrial loans.       4012       0       1.a.2         (3) Loans to individuals for household, family, and other personal expenditures:       8485       0       1.a.3.a         (a) Credit cards_       B485       0       1.a.3.a         (b) Other (Includes revolving credit plans other than credit cards, automobile loans, and other consumer loans)       8486       0       1.a.3.a         (c) Nucler loans (sum of items 1.a.(1)(a) through 1.a.(5))       4010       0       1.a.5         (c) Interest and fee income on loans (sum of items 1.a.(1)(a) through 1.a.(5))       4010       0       1.a.6         (1) U.S. Treasury securities and U.S. Government agency obligations (excluding mortgage-backed securities)       8488       1       1.d.1         (c) Not applicable       4051       0       1.d.2       4060       1.d.2         (1) U.S. Treasury securities and U.S. Government agency obligations (excluding mortgage-backed securities issued by states and political subdivisions in the U.S.)       8488       1       1.d.1         (c) Mot apage-backed securities is	Dollar Amo	ounts in Thousands	RIAD	Amount	
a. Interest and fee income on loans:          (1) Loans secured by real estate:       4435       0       1.a.1.a         (a) Loans secured by real estate:       4436       0       1.a.1.b         (b) All other loans secured by real estate.       4436       0       1.a.1.b         (c) Commercial and industrial loans.       4012       0       1.a.2         (3) Leans to individuals for household, family, and other personal expenditures:       9485       0       1.a.3.a         (a) Credit cards_       9485       0       1.a.3.a         (b) Other (Includes revolving credit plans other than credit cards, automobile loans, and other consumer loans)       9486       0       1.a.3.a         (f) Not applicable       4058       0       1.a.5       1.a.5         (c) Nuther loans (sum of items 1.a.(1)(a) through 1.a.(5))       4010       0       1.a.5         (l) U.S. Treasury securities and U.S. Government agency obligations (excluding mortgage-backed securities)       9488       1       1.d.1         (c) Not applicable       4050       1.d.2       4060       1.d.2         (l) U.S. Treasury securities and U.S. Government agency obligations (excluding mortgage-backed securities purchased under agreements to resell       4020       0       1.f.4         (l) All other securities (includes securities purchased under agreements to resell       4020					
(1) Loans secured by 1-4 family residential properties       4435       0       1.a.1.a         (a) Loans secured by 1-4 family residential properties       4435       0       1.a.1.a         (b) All other loans secured by real estate       4435       0       1.a.1.a         (2) Commercial and industrial loans       4012       0       1.a.2         (3) Leans to individuals for household, family, and other personal expenditures:       9485       0       1.a.3.a         (a) Credit cards       9485       0       1.a.3.a         (b) Other (includes revolving credit plans other than credit cards, automobile loans, and other consumer loans)       4056       0       1.a.5         (4) Not applicable       4058       0       1.a.6       1.a.5         (b) Other (includes revolving credit plans other than credit cards, automobile loans, and other consumer loans (sum of items 1.a.(1)(a) through 1.a.(5))       4010       0       1.a.5         (c) Total interest and fee income on loans (sum of items 1.a.(1)(a) through 1.a.(5))       4010       0       1.a.6         (1) U.S. Treasury securities       4055       0       1.d.1         (2) Mortgage-backed securities       9488       1       1.d.1         (2) Mortgage-backed securities       9488       1       1.d.2         (a) Liduer securities (includes securitie	1. Interest income:				
(a) Loans secured by 1-4 family residential properties       4435       0       1.a.1.a         (b) All other loans secured by real estate       4436       0       1.a.1.b         (2) Commercial and industrial loans       4012       0       1.a.2         (3) Loans to individuals for household, family, and other personal expenditures:       8465       0       1.a.3.a         (a) Credit cards       8465       0       1.a.3.a         (b) Other (includes revolving credit plans other than credit cards, automobile loans, and other consumer loans)       8466       0       1.a.3.a         (5) All other loans(1)       4058       0       1.a.4.6         (c) Total interest and fee income on loans (sum of items 1.a.(1)(a) through 1.a.(5))       4010       0       1.a.6         b. Income from lease financing receivables       4115       0       1.c.4         (1) U.S. Treasury securities and U.S. Government agency obligations       8488       1       1.d.1         (2) Mortgage-backed securities)       8488       1       1.d.2       3.a         (3) All other securities income on securities issued by states and political subdivisions in the U.S.)       4060       16       1.d.3         e. Not applicable       1.       1.       1.       1.       1.       1.         (2) Mortgage-backed s	a. Interest and fee income on loans:				
(b) All other loans secured by real estate       4436       0       1.a.1.b         (2) Commercial and industrial loans       4012       0       1.a.2         (3) Loans to individuals for household, family, and other personal expenditures:       6       6       1.a.2         (a) Credit cards       B465       0       1.a.3.a         (b) Other (includes revolving credit plans other than credit cards, automobile loans, and other consumer loans)       B466       0       1.a.3.b         (b) Not applicable       4010       0       1.a.5       0       1.a.5         (c) Tother form lease financing receivables       4005       0       1.a.5         (1) U.S. Treasury securities and U.S. Government agency obligations       4115       0       1.c.4         (1) U.S. Treasury securities and U.S. Government agency obligations       B488       1       1.d.1         (2) Mortagae-backed securities       B489       0       1.d.2         (3) All other securities (includes securities purchased under agreements to resell       4020       0       1.f.         (2) Mortagae-backed securities purchased under agreements to resell       4020       0       1.f.         (3) All other securities (includes sold and securities purchased under agreements to resell       4020       0       1.f.         (2) Mortarasetion a	(1) Loans secured by real estate:				
(b) An other bodies securities issue by fact resturce       4012       0         (2) Commercial and industrial loans       4012       0         (3) Loans to individuals for household, family, and other personal expenditures:       8485       0         (a) Credit cards       B485       0       1.a.3.a         (b) Other (includes revolving credit plans other than credit cards, automobile loans, and other consumer loans)       4012       0       1.a.3.b         (c) All other loans(1)       4058       0       1.a.5       1.a.5         (6) Total interest and fee income on loans (sum of items 1.a.(1)(a) through 1.a.(5))       4010       0       1.a.5         (d) Interest income on balances due from depository institutions (2)       4115       0       1.c         (d) U.S. Treasury securities and U.S. Government agency obligations       8489       0       1.d.1         (2) Mortgage-backed securities       8489       0       1.d.2         (3) All other securities (includes securities issued by states and political subdivisions in the U.S.)       8489       0       1.d.2         (a) All other securities (includes securities purchased under agreements to resell       4020       0       1.d.1         (a) All other securities (includes securities purchased under agreements to resell       4020       0       1.d.3         (a) Notransact	(a) Loans secured by 1-4 family residential properties		4435	0	1.a.1.a
(a) Loans to individuals for household, family, and other personal expenditures:       (a) Credit cards       B485       (b)         (a) Credit cards       B485       (c)       1.a.3.a         (b) Other (includes revolving credit plans other than credit cards, automobile loans, and other consumer loans)       B486       (c)         (a) Credit cards       4058       (c)       1.a.3.a         (b) Other (includes revolving credit plans other than credit cards, automobile loans, and other consumer loans)       4056       (c)         (c) Station threads and fee income on loans (sum of items 1.a.(1)(a) through 1.a.(5))       4010       (c)       1.a.6         (b) Income from lease financing receivables       4065       (c)       1.b.         (c) Interest income on balances due from depository institutions (2)       4115       (c)       1.c.         (c) Interest and dividend income on securities:       (c)       4115       (c)       1.c.         (c) Wortage-backed securities       B489       (c)       1.d.1         (c) Wortage-backed securities issued by states and political subdivisions in the U.S.)       4060       16       1.d.3         (c) Nortage-backed securities purchased under agreements to resell       4020       (c)       1.f.         (d) All other securities (includes sold and securities purchased under agreements to resell       4080       1.g	(b) All other loans secured by real estate		4436	0	1.a.1.b
expenditures:       (a) Credit cards	(2) Commercial and industrial loans		4012	0	1.a.2
(a) Credit cardsB48501.a.3.a(b) Other (includes revolving credit plans other than credit cards, automobile loans, and other consumer loans)B4860(c) All other loans(1)405801.a.3.b(f) Not applicable405801.a.5(f) Total interest and fee income on loans (sum of items 1.a.(1)(a) through 1.a.(5))401001.a.6b. Income from lease financing receivables406501.b1.cc. Interest income on balances due from depository institutions (2)411501.cd. Interest and dividend income on securities:1.1.11.d.11.d.2(1) U.S. Treasury securities and U.S. Government agency obligationsB48811.d.1(2) Mortgage-backed securitiesB48901.d.3e. Not applicable4060161.d.3f. Interest income on federal funds sold and securities purchased under agreements to resell40200g. Other interest income (sum of items 1.a.(6) through 1.g)4107171.h2. Interest income (sum of items 1.a.(6) through 1.g)4107171.h2. Interest on deposits: (1) Transaction accounts (interest-bearing demand deposits, NOW accounts, ATS accounts, and telephone and preauthorized transfer accounts)009302.a.2.a(a) Savings deposits (includes MMDAs)009302.a.2.a2.a.2.a(b) Time deposits of soft of s	(3) Loans to individuals for household, family, and other personal				
(b) Other (includes revolving credit plans other than credit cards, automobile loans, and other consumer loans)       B486       0         (4) Not applicable       4058       0         (5) All other loans(1)       4058       0         (6) Total interest and fee income on loans (sum of items 1.a.(1)(a) through 1.a.(5))       4010       0         (7) Other (includes revolving credit plans other than credit cards, automobile loans, and other consumer loans)       4005       0         (1) Other (includes revolving credit plans other than credit cards, automobile loans, and other consumer loans)       4000       0         (2) Notapplicable       4005       0       1.a.6         (1) U.S. Treasury securities and U.S. Government agency obligations (excluding mortgage-backed securities)       B488       1       1.d.1         (2) Mortgage-backed securities issued by states and political subdivisions in the U.S.)       4060       16       1.d.2         (3) All other securities (includes securities purchased under agreements to resell       4020       0       1.f         (2) Mortgage-backed scurities purchased under agreements to resell       4020       0       1.f         (3) All other securities (includes meand deposits, NOW accounts, ATS accounts, and telephone and preauthorized transfer accounts)       1.g       1.h         1. Interest on deposits:       (1) Transaction accounts:       2.a.1       2.	expenditures:				
other consumer loans)       B486       0       1.a.3.b         (4) Not applicable       4058       0         (5) All other loans(1)       4010       0       1.a.6         (6) Total interest and fee income on loans (sum of items 1.a.(1)(a) through 1.a.(5))       4010       0       1.a.6         b. Income from lease financing receivables       4065       0       1.b       1.c         c. Interest income on balances due from depository institutions (2)       4115       0       1.c         (1) U.S. Treasury securities and U.S. Government agency obligations       E488       1       1.d.1         (2) Mortgage-backed securities)       E488       1       1.d.2         (3) All other securities (includes securities issued by states and political subdivisions in the U.S.)       E488       1       1.d.3         e. Not applicable       1.d.3       1.d.3       1.g       1.g       1.g         f. Interest income on federal funds sold and securities purchased under agreements to resell       4020       0       1.f         1. Interest income (sum of items 1.a.(6) through 1.g)       4107       1.g       1.h         1. Interest on deposits:       (1) Transaction accounts (interest-bearing demand deposits, NOW accounts, ATS accounts, and telephone and preauthorized transfer accounts)       4508       0       2.a.1 </td <td>(a) Credit cards</td> <td></td> <td>B485</td> <td>0</td> <td>1.a.3.a</td>	(a) Credit cards		B485	0	1.a.3.a
(4) Not applicable       4058       1.a.5         (5) All other loans(1)       4010       0         (6) Total interest and fee income on loans (sum of items 1.a.(1)(a) through 1.a.(5))       4010       0         (6) Total interest and fee income on loans (sum of items 1.a.(1)(a) through 1.a.(5))       4010       0         (7) Therest income on balances due from depository institutions (2)       4115       0         (1) U.S. Treasury securities and U.S. Government agency obligations       1.d.2         (2) Mortgage-backed securities       8489       0         (2) Mortgage-backed securities issued by states and       9460       16         (2) Mortgage-backed securities issued by states and       4060       16         (3) All other securities (includes securities purchased under agreements to resell       4020       1.d.2         (3) All other securities (includes securities purchased under agreements to resell       4020       1.f         (a) Other interest income (sum of items 1.a.(6) through 1.g)       4107       17         (b) Time deposits of s250,000 or les       4508       0       2.a.2.a         (a) Savings deposits (includes MMDAs)       0093       0       2.a.2.b         (b) Time deposits of \$250,000       HK03       0       2.a.2.b         (c) Time deposits of s250,000       HK04       0 <td>(b) Other (includes revolving credit plans other than credit cards, automobile loans, and</td> <td></td> <td></td> <td></td> <td></td>	(b) Other (includes revolving credit plans other than credit cards, automobile loans, and				
(5) All other loans(1)405801.a.5(6) Total interest and fee income on loans (sum of items 1.a.(1)(a) through 1.a.(5))401001.a.6b. Income from lease financing receivables406501.bc. Interest income on balances due from depository institutions (2)411501.cd. Interest and dividend income on securities:1.c1.c1.c(1) U.S. Treasury securities and U.S. Government agency obligationsB48811.d.1(2) Mortgage-backed securities issued by states andB48811.d.2(3) All other securities (includes securities issued by states and political subdivisions in the U.S.)4060161.d.3e. Not applicable400001.g1.d.1f. Interest income on federal funds sold and securities purchased under agreements to resell400001.gh. Total interest income (sum of items 1.a.(6) through 1.g)4107171.h2. Interest on deposits: (1) Transaction accounts (interest-bearing demand deposits, NOW accounts, ATS accounts, and telephone and preauthorized transfer accounts)450802.a.1(2) Nontransaction accounts: (a) Savings deposits (includes MMDAs)009302.a.2.a2.a.2.a(b) Time deposits of \$250,000HESSHK0302.a.2.c2.a.2.cb. Expense of federal funds purchased and securities sold under agreements to repurchase418002.a.2.cb. Expense of federal funds purchased and securities sold under agreements to repurchase418002.a.2.c <td>other consumer loans)</td> <td></td> <td>B486</td> <td>0</td> <td>1.a.3.b</td>	other consumer loans)		B486	0	1.a.3.b
(6) Total interest and fee income on loans (sum of items 1.a.(1)(a) through 1.a.(5))4010       1.a.6         (b) Income from lease financing receivables4065       0         (c) Interest income on balances due from depository institutions (2)4115       4065       0         (d) Interest and dividend income on securities:       4115       0       1.c         (1) U.S. Treasury securities and U.S. Government agency obligations       8488       1       1.d.1         (2) Mortgage-backed securities       8489       0       1.d.2         (3) All other securities (includes securities issued by states and political subdivisions in the U.S.)_       8489       0       1.d.3         e. Not applicable       4000       1.f       1.d.3       1.d.3         f. Interest income on federal funds sold and securities purchased under agreements to resell       4000       1.f         g. Other interest income (sum of items 1.a.(6) through 1.g)       4107       17       1.h         2. Interest on deposits:       4508       0       2.a.1         (2) Nontransaction accounts:       4508       0       2.a.2.a         (a) Savings deposits (includes MMDAs)       0093       0       2.a.2.a         (b) Time deposits of more than \$250,000       HK03       2.a.2.c       2.a.2.c       2.a.2.c         (c) Tim	(4) Not applicable				
b. Income from lease financing receivables	(5) All other loans(1)		4058	0	1.a.5
b. Income from lease financing receivables       4065       0       1.b         c. Interest income on balances due from depository institutions (2)	(6) Total interest and fee income on loans (sum of items 1.a.(1)(a) through 1.a.(5))		4010	0	1.a.6
c. Interest and divident of buildness due from teposity instructions (2)			4065	0	1.b
(1) U.S. Treasury securities and U.S. Government agency obligations       B488       1       1.d.1         (2) Mortgage-backed securities       B489       0         (3) All other securities (includes securities issued by states and political subdivisions in the U.S.)       4060       16         e. Not applicable       4000       16       1.d.3         f. Interest income on federal funds sold and securities purchased under agreements to resell       4020       0       1.f         g. Other interest income	c. Interest income on balances due from depository institutions (2)		4115	0	1.c
(excluding mortgage-backed securities)       B488       1       1.d.1         (2) Mortgage-backed securities       B489       0         (3) All other securities (includes securities issued by states and political subdivisions in the U.S.)       4060       16         e. Not applicable       4060       16         f. Interest income on federal funds sold and securities purchased under agreements to resell       4020       0         g. Other interest income (sum of items 1.a.(6) through 1.g)       4107       17         h. Total interest on deposits:       4107       17         (1) Transaction accounts (interest-bearing demand deposits, NOW accounts, ATS accounts, and telephone and preauthorized transfer accounts)       4508       0         (2) Nontransaction accounts:       0093       0       2.a.2.a         (a) Savings deposits (includes MMDAs)       0093       0       2.a.2.b         (b) Time deposits of \$250,000 or less       HK03       0       2.a.2.b         (c) Time deposits of more than \$250,000       HK04       0       2.a.2.c         b. Expense of federal funds purchased and securities sold       4180       0       2.b	d. Interest and dividend income on securities:				
(2) Mortgage-backed securities       B489       0         (3) All other securities (includes securities issued by states and political subdivisions in the U.S.)       4060       16         (a) All other securities (includes securities issued by states and political subdivisions in the U.S.)       4060       16         (a) All other securities (includes securities purchased under agreements to resell       4020       0       1.f         (a) Contrast income       4518       0       1.g       1.g         (b) Transaction accounts (interest-bearing demand deposits, NOW accounts, ATS accounts, and telephone and preauthorized transfer accounts)       4508       0       2.a.1         (a) Savings deposits (includes MMDAs)       0093       0       2.a.2.a         (b) Time deposits of \$250,000 or less       HK03       0       2.a.2.b         (c) Time deposits of more than \$250,000       HK04       0       2.a.2.c         b. Expense of federal funds purchased and securities sold       4180       0       2.b	(1) U.S. Treasury securities and U.S. Government agency obligations				
(2) Horigge backet securities       (2) Horigge backet securities       (2) Horigge backet securities         (3) All other securities (includes securities issued by states and political subdivisions in the U.S.)       4060       16         (a) All other securities (includes securities purchased under agreements to resell       4020       0         (b) The interest income       4518       0       1.9         (c) Therest income (sum of items 1.a.(6) through 1.g)       4107       17       1.6         2. Interest expense:       4508       0       2.a.1         (c) Nontransaction accounts (interest-bearing demand deposits, NOW accounts, ATS accounts, and telephone and preauthorized transfer accounts)       4508       0         (c) Nontransaction accounts:       0093       0       2.a.2.a         (b) Time deposits of \$250,000 or less       0093       0       2.a.2.b         (c) Time deposits of more than \$250,000       HK03       0       2.a.2.c         b. Expense of federal funds purchased and securities sold under agreements to repurchase       4180       0       2.b	(excluding mortgage-backed securities)		B488	1	1.d.1
political subdivisions in the U.S.)406016e. Not applicable40200f. Interest income on federal funds sold and securities purchased under agreements to resell40200g. Other interest income45180h. Total interest income (sum of items 1.a.(6) through 1.g)4107171.h1.h172. Interest expense: a. Interest on deposits: (1) Transaction accounts (interest-bearing demand deposits, NOW accounts, ATS accounts, and telephone and preauthorized transfer accounts)45080(2) Nontransaction accounts: (a) Savings deposits (includes MMDAs)009302.a.2.a(b) Time deposits of \$250,000 or less009302.a.2.b(c) Time deposits of more than \$250,000HK0402.a.2.cb. Expense of federal funds purchased and securities sold under agreements to repurchase418002.b	(2) Mortgage-backed securities		B489	0	1.d.2
e. Not applicable f. Interest income on federal funds sold and securities purchased under agreements to resell 4020 0 1.f g. Other interest income	(3) All other securities (includes securities issued by states and				
e. Not applicableImage: solution of the solution of t	political subdivisions in the U.S.)		4060	16	1.d.3
f. Interest income on federal funds sold and securities purchased under agreements to resell       4020       0       1.f         g. Other interest income       4518       0       1.g         h. Total interest income (sum of items 1.a.(6) through 1.g)       4107       17       1.h         2. Interest expense:       a. Interest on deposits:       1.h       1.h         (1) Transaction accounts (interest-bearing demand deposits, NOW accounts, ATS accounts, and telephone and preauthorized transfer accounts)       4508       0       2.a.1         (2) Nontransaction accounts:       4508       0       2.a.1         (a) Savings deposits (includes MMDAs)       0093       0       2.a.2.b         (b) Time deposits of \$250,000 or less       HK03       0       2.a.2.b         (c) Time deposits of more than \$250,000       HK04       0       2.a.2.b         b. Expense of federal funds purchased and securities sold       4180       0       2.b					
g. other interest income       4107       17         h. Total interest income (sum of items 1.a.(6) through 1.g)       11.h         2. Interest expense:       a. Interest on deposits:         (1) Transaction accounts (interest-bearing demand deposits, NOW accounts, ATS accounts, and telephone and preauthorized transfer accounts)       4508       0         (2) Nontransaction accounts:       4508       0       2.a.1         (2) Nontransaction accounts:       0093       0       2.a.2.a         (a) Savings deposits (includes MMDAs)       0       2.a.2.a       2.a.2.a         (b) Time deposits of \$250,000 or less       HK03       0       2.a.2.b         (c) Time deposits of more than \$250,000       HK04       0       2.a.2.c         b. Expense of federal funds purchased and securities sold       4180       0       2.b			4020	0	1.f
h. Total interest income (sum of items 1.a.(6) through 1.g)       4107       17       1.h         2. Interest expense:       a. Interest on deposits:       4107       17       1.h         a. Interest on deposits:       (1) Transaction accounts (interest-bearing demand deposits, NOW accounts, ATS accounts, and telephone and preauthorized transfer accounts)       4508       0       2.a.1         (2) Nontransaction accounts:       4508       0       2.a.1         (a) Savings deposits (includes MMDAs)       0093       0       2.a.2.a         (b) Time deposits of \$250,000 or less       HK03       0       2.a.2.b         (c) Time deposits of more than \$250,000       HK04       0       2.a.2.c         b. Expense of federal funds purchased and securities sold       4180       0       2.b	g. Other interest income		4518	0	1.g
2. Interest expense:       a. Interest on deposits:			4107	17	1.h
(1) Transaction accounts (interest-bearing demand deposits, NOW accounts, ATS accounts, and telephone and preauthorized transfer accounts)       4508       0       2.a.1         (2) Nontransaction accounts:       0093       0       2.a.2.a         (a) Savings deposits (includes MMDAs)       0093       0       2.a.2.a         (b) Time deposits of \$250,000 or less       HK03       0       2.a.2.b         (c) Time deposits of more than \$250,000       HK04       0       2.a.2.c         b. Expense of federal funds purchased and securities sold       4180       0       2.b					
and telephone and preauthorized transfer accounts)450802.a.1(2) Nontransaction accounts:009302.a.2.a(a) Savings deposits (includes MMDAs)009302.a.2.a(b) Time deposits of \$250,000 or lessHK0302.a.2.b(c) Time deposits of more than \$250,000HK0402.a.2.cb. Expense of federal funds purchased and securities sold418002.bunder agreements to repurchase418002.b	a. Interest on deposits:				
(2) Nontransaction accounts:       0093       2.a.2.a         (a) Savings deposits (includes MMDAs)       0093       0         (b) Time deposits of \$250,000 or less       HK03       0         (c) Time deposits of more than \$250,000       HK04       0         2.a.2.c       Expense of federal funds purchased and securities sold       4180       0         2.b       2.b       2.b       0	(1) Transaction accounts (interest-bearing demand deposits, NOW accounts, ATS accounts,				
(a) Savings deposits (includes MMDAs)009302.a.2.a(b) Time deposits of \$250,000 or lessHK0302.a.2.b(c) Time deposits of more than \$250,000HK0402.a.2.cb. Expense of federal funds purchased and securities sold418002.bunder agreements to repurchase418002.b	and telephone and preauthorized transfer accounts)		4508	0	2.a.1
(b) Time deposits of \$250,000 or less       HK03       0       2.a.2.b         (c) Time deposits of more than \$250,000       HK04       0       2.a.2.c         b. Expense of federal funds purchased and securities sold       4180       0       2.b	(2) Nontransaction accounts:				
(b) Hine deposits of \$250,000 cm less       Image: Comparison of \$250,000 cm less       I	(a) Savings deposits (includes MMDAs)		0093	0	2.a.2.a
b. Expense of federal funds purchased and securities sold under agreements to repurchase	(b) Time deposits of \$250,000 or less		HK03	0	2.a.2.b
under agreements to repurchase2.b			HK04	0	2.a.2.c
	b. Expense of federal funds purchased and securities sold				
	under agreements to repurchase		4180	0	2.b
c. Interest on trading liabilities and other borrowed money 4185 0 2.c			4185	0	2.c
d. Interest on subordinated notes and debentures 2.d 2.d			4200	0	2.d
e. Total interest expense (sum of items 2.a through 2.d) 2.e	e. Total interest expense (sum of items 2.a through 2.d)		4073	0	2.e

(1) Includes interest and fee income on "Loans to depository institutions and acceptances of other banks," "Loans to finance agricultural production and other loans to farmers," "Obligations (other than securities and leases) of states and political subdivisions in the U.S.," and "Loans to nondepository financial institutions and other loans."

(2) Includes interest income on time certificates of deposit not held for trading.

Legal Title of Bank FDIC Certificate Number: 57404

# **Schedule RI—Continued**

	Ye	ear-to-date	]		
Dollar Amounts in Thousands	RIAD	Amount	1		
3. Net interest income (item 1.h minus 2.e)			4074	17	3
4. Provision for loan and lease losses(1)			JJ33	0	4
5. Noninterest income:		_			
a. Income from fiduciary activities (2)	4070	21,612	5.a		
b. Service charges on deposit accounts	4080	0	5.b		
c. Trading revenue (3)	A220	0	5.c		
d. Income from securities-related and insurance activities:					
(1) Fees and commissions from securities brokerage	C886	0	5.d.1		
(2) Investment banking, advisory, and underwriting fees and commissions	C888	0	•		
(3) Fees and commissions from annuity sales	C887	0	•		
(4) Underwriting income from insurance and reinsurance activities	C386	0	•		
(5) Income from other insurance activities	C387	0	1_		
e. Venture capital revenue	B491	0	1		
f. Net servicing fees	B492	0	•		
g. Net securitization income	B493	0	5.g		
h. Not applicable					
i. Net gains (losses) on sales of loans and leases	5416	0	5.i		
j. Net gains (losses) on sales of other real estate owned	5415	0	5.j		
k. Net gains (losses) on sales of other assets (4)	B496	0	5.k		
I. Other noninterest income*	B497	0	5.1		
m. Total noninterest income (sum of items 5.a through 5.l)	_		4079	21,612	5.m
6. a. Realized gains (losses) on held-to-maturity securities	_		3521	0	6.a
b. Realized gains (losses) on available-for-sale debt securities	_		3196	0	6.b
7. Noninterest expense:					
a. Salaries and employee benefits	4135	6,387	7.a		
b. Expenses of premises and fixed assets (net of rental income)					
(excluding salaries and employee benefits and mortgage interest)	4217	121	7.b		
c. (1) Goodwill impairment losses	C216	0	7.c.1		
(2) Amortization expense and impairment losses for other intangible assets	C232	0	7.c.2		
d. Other noninterest expense*	4092	1,370	7.d		
e. Total noninterest expense (sum of items 7.a through 7.d)			4093	7,878	7.e
8. a. Income (loss) before change in net unrealized holding gains (losses) on equity					
securities not held for trading, applicable income taxes, and discontinued			L		
operations (item 3 plus or minus items 4, 5.m, 6.a, 6.b, and 7.e)	-		HT69	13,751	8.a
b. Change in net unrealized holding gains(losses) on equity securities			<b> </b>		
not held for trading(5)	-		HT70	0	8.b
c. Income (loss) before applicable income taxes and discontinued operations				·	0 -
(sum of items 8.a and 8.b)	-		4301	13,751	8.c
9. Applicable income taxes (on item 8.c)	-		4302	0	9
10. Income (loss) before discontinued operations (item 8.c minus item 9)	-		4300	13,751	10
11. Discontinued operations, net of applicable income taxes*	-		FT28	0	11
12. Net income (loss) attributable to bank and noncontrolling (minority)			C104	40.754	10
interests (sum of items 10 and 11)	-		G104	13,751	12
13. LESS: Net income (loss) attributable to noncontrolling (minority) interests (if net			G103	0	13
income, report as a positive value; if net loss, report as a negative value)	-		4340	13,751	14
<u>14. Net income</u> (loss) attributable to bank (item 12 minus item 13)			1510	13,751	11
* Describe on Schedule RI-E—Explanations.		a all financial acc	oto		
(1) Institutions that have adopted ASU 2016-13 should report in item 4 the provisions for credit		n all financial ass	ets		
and off-balance-sheet credit exposures that fall within the scope of the standard.		reported in Scho			
(2) For banks required to complete Schedule RC-T, items 14 through 22, income from fiduciary a item 5.2, must equal the amount reported in Schedule RC-T, item 22.	activities		aule KI,		
item 5.a, must equal the amount reported in Schedule RC-T, item 22. (3) For banks required to complete Schedule RI, Memorandum item 8, trading revenue reported	in Scher	lule RI item 5 c			
must equal the sum of Memorandum items 8.a through 8.e.					
(4) Exclude net gains (losses) on sales of trading assets and held-to-maturity and available-for-s	ale debt	securities.			

- (5) Item 8.b is to be completed by all institutions. See the instructions for this item and the Glossary entry for "Securities Activities" for further detail on accounting for investments in equity securities.

Legal Title of Bank FDIC Certificate Number: 57404

### Schedule RI—Continued

<ul> <li>banks with \$300 million or more in total assets, and</li> <li>banks with less than \$300 million in total assets that have loans to finance agricultural production and other loans to farmers (Schedule RC-C, Part I, item 3) exceeding 5 percent of total loans.</li> <li>6. Interest and fee income on loans to finance agricultural production and other loans to farmers (included in Schedule RI, item 1.a.(5))</li> <li>7. If the reporting institution has applied push down accounting this calendar year, report the date of the institution's acquisition (see instructions)(2)</li> <li>9106</li> <li>9106</li> <li>00000000</li> <li>8. Not applicable</li> <li>Memorandum items 9.a and 9.b are to be completed by banks with \$10 billion or more in total assets.(1)</li> <li>9. Net gains (losses) recognized in earnings on credit derivatives that economically hedge credit exposures held outside the trading account:</li> <li>a. Net gains (losses) on credit derivatives held for trading</li></ul>	Memoranda		Ye	ar-to-date	
August 7, 1986, that is not deductible for federal income tax purposes       4513       0       M.1         Memorandum item 2 is to be completed by banks with \$1 billion or more in total assets(1)       9431       N/A         2. Income from the sale and servicing of mutual funds and anuities (included in Schedule RI, item 8)       9431       N/A         3. Income on tax-exempt loans and leases to states and political subdivisions in the U.S. (included in Schedule RI, item 1.d.(3))       4507       M.3         4. Income on tax-exempt securities issued by states and political subdivisions in the U.S. (included in Schedule RI, item 1.d.(3))       4507       M.4         5. Number of full-time equivalent employees at end of current period (round to nearest whole number)       M.5       M.4         Memorandum item 6 is to be completed by: (1)       • banks with \$300 million or more in total assets, and       • anas to finance agricultural production and other loans to finance agricultural production and other loans to farmers (included in Schedule RI, item 1.a.(5))       M.6         7. If the reporting institution has applied push dwn accounting this calendar year, report the date of the institution's acquisition (see instructions)(2)       9106       00000000         8. Not applicable       Memorandum items 9 is and 9.b are to be completed by banks with \$10 billion or more in total assets.(1)       M.9.a         9. Net gains (losses) on credit derivatives held for trading accounting its calendar year, report the date of the institution's acquisition (see instructions)(2)		Dollar Amounts in Thousands RIA	AD	Amount	
Mail       Note and the first experimental function for the partoses       Mail       Mail         Memorandum item 2 is to be completed by banks with \$1 billion or more in total assets(1)       B431       N/A         2. Income from the sale and servicing of mutual funds and annuities (included in Schedule RI, items 1. a and 1.b)       4313       O         3. Income on tax-exempt loans and leases to states and political subdivisions in the U.S.       4313       O         4. Income on tax-exempt securities issued by states and political subdivisions in the U.S.       final function for the securities issued by states and political subdivisions in the U.S.       M.4         5. Number of full-time equivalent employees at end of current period (round to nearest whole number)       4150       12         M.s       M.4       Second full for total assets, and       is to be completed by: (1)       is back with \$300 million or more in total assets that have loans to finance agricultural production and other       Amount         Interest and fee income on loans to finance agricultural production second full for more in total assets that have loans to finance agricultural production (see instructions)(2)       9106       000000000         8. Not applicable       Menorandum items 9. and 9. b are to be completed by banks with \$10 billion or more in total assets.(1)       M.5         Memorandum items 10 is to be completed by banks with \$300 million or more in total assets.(1)       M.5         Net gains (losses) on credit derivatives hel	1. Interest expense incurred to carry tax-exempt securities, loans, and leases acquire	ed after			
2. Income from the sale and servicing of mutual funds and annuities (included in Schedule RI, item 8)       8431       N/A         3. Income on tax-exempt loans and leases to states and political subdivisions in the U.S.       4313       0         (included in Schedule RI, items 1.a and 1.b)       4313       0         4. Income on tax-exempt securities issued by states and political subdivisions in the U.S.       4507       6         (included in Schedule RI, item 1.d.(3)       4507       5         5. Number of full-time equivalent employees at end of current period (round to nearest whole number)       4150       12 <i>Memorandum item 6 is to be completed by: (1) is to be completed by: (1) is bank swith 4300 million in total assets, and is bank swith 4300 million in total assets, and is bank swith ess than \$300 million in total assets that have loans to finance agricultural production and other is amount</i> Ioans to farmers (included in Schedule RC-C, Part I, item 3) exceeding 5 percent of total loans. <i>Amount</i> M.6         7. If the reporting institution has applied push down accounting this calendar year, report the date of the institution's acquisition (see instructions)(2)       9106       00000000       M.7         8. Not agains (losses) on credit derivatives held for traing       C889       N/A       M.9.a         9. Net gains (losses) on credit derivatives held for purposes other than trading       C890       N/A	August 7, 1986, that is not deductible for federal income tax purposes	45	13	0	M.1
2. Income on tax-exempt loans and leases to states and political subdivisions in the U.S. (included in Schedule RI, items 1.a and 1.b)       4313       0         4. Income on tax-exempt securities issued by states and political subdivisions in the U.S. (included in Schedule RI, item 1.d.(3))	Memorandum item 2 is to be completed by banks with \$1 billion or more in total ass	sets(1)			
(included in Schedule RI, items 1.a and 1.b)       4313       0       M.3         4. Income on tax-exempt securities issued by states and political subdivisions in the U.S.       4507       5         (included in Schedule RI, item 1.d.(3))       4507       5         5. Number of full-time equivalent employees at end of current period (round to nearest whole number)       4150       12         Memorandum item 6 is to be completed by: (1)       • banks with \$300 million or more in total assets, and       • banks with \$300 million or more in total assets, and       • banks with \$300 million or more in total assets, and       • banks with \$300 million or more in total assets that have loans to finance agricultural production and other loans to finance agricultural production and other loans to finance agricultural production and other loans to farmers (Schedule RC-C, Part I, Item 3) exceeding 5 percent of total loans.       Amount         7. If the reporting institution has applied push down accounting this calendar year, report the date of the institution's acquisition (see instructions)(2)       9106       00000000         8. Not applicable       M.7         Memorandum items 9.a and 9.b are to be completed by banks with \$10 billion or more in total assets.(1)       M.9.a         9. Net gains (losses) on credit derivatives held for trading count:       a. Net gains (losses) on credit derivatives held for purposes other than trading design (losses) on credit derivatives held for purposes other than trading design (losses) on credit derivatives held for purposes other than trading design (losses) on credit derivat	2. Income from the sale and servicing of mutual funds and annuities (included in Sch	hedule RI, item 8) 84	31	N/A	M.2
(Included in Schedule RJ, item 1.1d in 1.0)       4507       5         (Included in Schedule RI, item 1.1d.(3))       4507       5         5. Number of full-time equivalent employees at end of current period (round to nearest whole number)       4150       12         Memorandum item 6 is to be completed by: (1)       4150       12         banks with \$300 million or more in total assets, and       4150       12         banks with \$300 million or more in total assets, and       4024       N/A         banks with less than \$300 million in total assets that have loans to finance agricultural production and other loans to farmers (Schedule RC-C, Part I, item 3) exceeding 5 percent of total loans.       4024       N/A         6. Interest and fee income on loans to finance agricultural production and other loans to farmers (included in Schedule RI, item 1.a.(5))       7       M.6         7. If the reporting institution has applied push down accounting this calendar year, report the date of the institution's acquisition (see instructions)(2)       9106       00000000         8. Not applicable       Memorandum items 9.a and 9.b are to be completed by banks with \$10 billion or more in total assets.(1)       M.9.a         9. Net gains (losses) on credit derivatives held for trading	3. Income on tax-exempt loans and leases to states and political subdivisions in the	U.S.			
(included in Schedule RI, item 1.d.(3))       4507       5         5. Number of full-time equivalent employees at end of current period (round to nearest whole number)       1       Number         4150       12       Number         4150       12       M.5         Memorandum item 6 is to be completed by: (1)       banks with \$300 million or more in total assets, and       4150       12         banks with \$300 million or more in total assets, and       banks with \$300 million in total assets, and       Amount         banks with less than \$300 million in total assets that have loans to finance agricultural production and other loans to farmers (Schedule RC-C, Part I, item 3) exceeding 5 percent of total loans.       Amount         6. Interest and fee income on loans to finance agricultural production and other loans to farmers (included in Schedule RI, item 1.a.(5))       4024       N/A         7. If the reporting institution has applied push down accounting this calendar year, report the date of the institution's acquisition (see instructions)(2)       9106       00000000         8. Not applicable       Memorandum items 9.a and 9.b are to be completed by banks with \$10 billion or more in total assets.(1)       M.7         9. Net gains (losses) on credit derivatives held for trading count:       Amount       M.9.a         a. Net gains (losses) on credit derivatives held for purposes other than trading count:       Amount       M.9.a         10. Credit losses on deri	(included in Schedule RI, items 1.a and 1.b)	43	13	0	M.3
(Inductor in Schedule Ri, Itel, 10, 10)       Number         Number of full-time equivalent employees at end of current period (round to nearest whole number)       4150       12         Memorandum item 6 is to be completed by: (1)       • banks with §300 million or more in total assets, and       4150       12         • banks with less than \$300 million in total assets that have loans to finance agricultural production and other loans to farmers (Schedule RC-C, Part I, Item 3) exceeding 5 percent of total loans.       Amount         6. Interest and fee income on loans to finance agricultural production and other loans to farmers (Schedule RI, item 1.a.(5))       4024       N/A         7. If the reporting institution has applied push down accounting this calendar year, report the date of the institution's acquisition (see instructions)(2)       9106       00000000       M.7         8. Not applicable       Memorandum items 9.a and 9.b are to be completed by banks with \$10 billion or more in total assets.(1)       M.9.a         9. Net gains (losses) on credit derivatives held for trading	4. Income on tax-exempt securities issued by states and political subdivisions in the	U.S.			
5. Number of full-time equivalent employees at end of current period (round to       Number         nearest whole number)       4150       12         Memorandum item 6 is to be completed by: (1)       • banks with \$300 million or more in total assets, and       M.5         • banks with \$300 million in total assets that have loans to finance agricultural production and other loans to farmers (Schedule RC-C, Part I, item 3) exceeding 5 percent of total loans.       Amount         6. Interest and fee income on loans to finance agricultural production and other loans to farmers (included in Schedule RI, item 1.a.(5))       4024       N/A         7. If the reporting institution has applied push down accounting this calendar year, report the date of the institution's acquisition (see instructions)(2)       9106       00000000         8. Not applicable       Memorandum items 9. and 9.b are to be completed by banks with \$10 billion or more in total assets.(1)       9106       000000000         9. Net gains (losses) recognized in earnings on credit derivatives that economically hedge credit exposures held outside the trading account: <ul> <li>a. Net gains (losses) on credit derivatives held for runding</li></ul>		450	07	÷	M.4
nearest whole number)       4150       12         Memorandum item 6 is to be completed by: (1)       • banks with \$300 million or more in total assets, and       • banks with \$300 million or more in total assets, and         • banks with less than \$300 million in total assets that have loans to finance agricultural production and other loans to farmers (Schedule RC-C, Part I, item 3) exceeding 5 percent of total loans.       Amount         6. Interest and fee income on loans to finance agricultural production and other loans to farmers (included in Schedule RI, item 1.a.(S))       4024       N/A         7. If the reporting institution has applied push down accounting this calendar year, report the date of the institution's acquisition (see instructions)(2)       9106       000000000         8. Not applicable       Memorandum items 9.a and 9.b are to be completed by banks with \$10 billion or more in total assets.(1)       M.9.a         M. Stagins (losses) on credit derivatives held for trading	5. Number of full-time equivalent employees at end of current period (round to			Number	
<ul> <li>banks with \$300 million or more in total assets, and</li> <li>banks with less than \$300 million in total assets that have loans to finance agricultural production and other loans to farmers (Schedule RC-C, Part I, item 3) exceeding 5 percent of total loans.</li> <li>6. Interest and fee income on loans to finance agricultural production and other loans to farmers (included in Schedule RI, item 1.a.(5))</li> <li>7. If the reporting institution has applied push down accounting this calendar year, report the date of the institution's acquisition (see instructions)(2)</li> <li>9106</li> <li>9106</li> <li>00000000</li> <li>8. Not applicable</li> <li>Memorandum items 9.a and 9.b are to be completed by banks with \$10 billion or more in total assets.(1)</li> <li>9. Net gains (losses) recognized in earnings on credit derivatives that economically hedge credit exposures held outside the trading account:</li> <li>a. Net gains (losses) on credit derivatives held for trading</li></ul>		41	50	12	M.5
<ul> <li>banks with less than \$300 million in total assets that have loans to finance agricultural production and other loans to farmers (Schedule RC-C, Part I, item 3) exceeding 5 percent of total loans.</li> <li>Interest and fee income on loans to finance agricultural production and other loans to farmers (included in Schedule RI, item 1.a.(5))</li></ul>	Memorandum item 6 is to be completed by: (1)				
and other loans to farmers (Schedule RC-C, Part I, item 3) exceeding 5 percent of total loans.       Amount         6. Interest and fee income on loans to finance agricultural production and other loans to farmers (included in Schedule RI, item 1.a.(5))	<ul> <li>banks with \$300 million or more in total assets, and</li> </ul>				
6. Interest and fee income on loans to finance agricultural production and other       Amount         Ioans to farmers (included in Schedule RI, item 1.a.(5))	• banks with less than \$300 million in total assets that have loans to finance agric	ultural production			
Note that the mean control of the institution is applied built of the institution is acquisition (see instructions)(2)       4024       N/A       M.6         7. If the reporting institution has applied push down accounting this calendar year, report the date of the institution's acquisition (see instructions)(2)       9106       00000000       M.7         8. Not applicable       Memorandum items 9.a and 9.b are to be completed by banks with \$10 billion or more in total assets.(1)       9106       00000000       M.7         9. Net gains (losses) recognized in earnings on credit derivatives that economically hedge credit exposures held outside the trading account:       Amount       Amount         a. Net gains (losses) on credit derivatives held for trading	and other loans to farmers (Schedule RC-C, Part I, item 3) exceeding 5 percent of	of total loans.	-		
RIAD       Date         9106       00000000         M.7         7. If the reporting institution has applied push down accounting this calendar year, report the date of the institution's acquisition (see instructions)(2)       9106       00000000         8. Not applicable       9106       00000000       M.7         8. Not applicable       Memorandum items 9.a and 9.b are to be completed by banks with \$10 billion or more in total assets.(1)       9106       00000000         9. Net gains (losses) recognized in earnings on credit derivatives that economically hedge credit exposures held outside the trading account: a. Net gains (losses) on credit derivatives held for trading	6. Interest and fee income on loans to finance agricultural production and other			Amount	
A the reporting institution institution in statution is acquisition (see instructions)(2)       9106       00000000       M.7         8. Not applicable       Memorandum items 9.a and 9.b are to be completed by banks with \$10 billion or more in total assets.(1)       9106       00000000       M.7         9. Net gains (losses) recognized in earnings on credit derivatives that economically hedge credit exposures held outside the trading account: a. Net gains (losses) on credit derivatives held for trading	loans to farmers (included in Schedule RI, item 1.a.(5))	402	24		M.6
accounting this calendar year, report the date of the institution's acquisition (see instructions)(2)	7. If the reporting institution has applied push down	RIA	AD	Date	
Memorandum items 9.a and 9.b are to be completed by banks with \$10 billion or more in total assets.(1)       Image: Completed by banks with \$10 billion or more in total assets.(1)         9. Net gains (losses) recognized in earnings on credit derivatives that economically hedge credit exposures held outside the trading account:       Image: Amount         a. Net gains (losses) on credit derivatives held for trading       C889       N/A         b. Net gains (losses) on credit derivatives held for purposes other than trading       C890       N/A         Memorandum item 10 is to be completed by banks with \$300 million or more in total assets:(1)       Image: Cegno million or more in total assets:(1)       M.10         10. Credit losses on derivatives (see instructions)	accounting this calendar year, report the date of the institution's acquisition (see	instructions)(2) 910	.06	0000000	M.7
9. Net gains (losses) recognized in earnings on credit derivatives that economically hedge       Amount         credit exposures held outside the trading account:       Amount         a. Net gains (losses) on credit derivatives held for trading       C889       N/A         b. Net gains (losses) on credit derivatives held for purposes other than trading       C890       N/A         M.9.a       M.9.a         b. Net gains (losses) on credit derivatives held for purposes other than trading       C890       N/A         Memorandum item 10 is to be completed by banks with \$300 million or more in total assets:(1)       M.10         10. Credit losses on derivatives (see instructions)       A251       N/A         11. Does the reporting bank have a Subchapter S election in effect for federal income tax purposes for the current tax year?       A530       YES         Memorandum item 12 is to be completed by banks that are required to complete Schedule RC-C, Part I, Memorandum items 8.b and 8.c and is to be completed semiannually in the       M.11	8. Not applicable				
credit exposures held outside the trading account:       Amount         a. Net gains (losses) on credit derivatives held for trading       C889       N/A         b. Net gains (losses) on credit derivatives held for purposes other than trading       C890       N/A         b. Net gains (losses) on credit derivatives held for purposes other than trading       C890       N/A         Memorandum item 10 is to be completed by banks with \$300 million or more in total assets:(1)       M.10         10. Credit losses on derivatives (see instructions)       A251       N/A         11. Does the reporting bank have a Subchapter S election in effect for federal income tax purposes for the current tax year?       M.10         Memorandum item 12 is to be completed by banks that are required to complete Schedule RC-C, Part I, Memorandum items 8.b and 8.c and is to be completed semiannually in the       M.11	Memorandum items 9.a and 9.b are to be completed by banks with \$10 billion or me	ore in total assets.(1)			
a. Net gains (losses) on credit derivatives held for trading       C889       N/A         b. Net gains (losses) on credit derivatives held for purposes other than trading       C890       N/A         b. Net gains (losses) on credit derivatives held for purposes other than trading       C890       N/A         Memorandum item 10 is to be completed by banks with \$300 million or more in total assets:(1)       M.9.b         10. Credit losses on derivatives (see instructions)       A251       N/A         11. Does the reporting bank have a Subchapter S election in effect for federal income tax purposes for the current tax year?       RIAD       YES / NO         Memorandum item 12 is to be completed by banks that are required to complete Schedule RC-C, Part I, Memorandum items 8.b and 8.c and is to be completed semiannually in the       M.11	9. Net gains (losses) recognized in earnings on credit derivatives that economically h	nedge	c.		
a. Net gains (losses) on credit derivatives held for trading	credit exposures held outside the trading account:				
D: Net gains (losses) on clean derivatives ned for purposes other than trading	a. Net gains (losses) on credit derivatives held for trading				
10. Credit losses on derivatives (see instructions)       A251       N/A       M.10         11. Does the reporting bank have a Subchapter S election in effect for federal income tax purposes for the current tax year?       RIAD       YES / NO       M.11         Memorandum item 12 is to be completed by banks that are required to complete Schedule RC-C, Part I, Memorandum items 8.b and 8.c and is to be completed semiannually in the       M.11	b. Net gains (losses) on credit derivatives held for purposes other than trading	C89	90	N/A	M.9.b
11. Does the reporting bank have a Subchapter S election in effect for federal income tax purposes for the current tax year?       RIAD       YES / NO         Memorandum item 12 is to be completed by banks that are required to complete Schedule       M.11	Memorandum item 10 is to be completed by banks with \$300 million or more in tota	. ,	_		
In bots the reporting balanchive a subchapter 5 election in encer for federal income tax purposes for the current tax year?       A530 YES       M.11         Memorandum item 12 is to be completed by banks that are required to complete Schedule       RC-C, Part I, Memorandum items 8.b and 8.c and is to be completed semiannually in the       M.11	10. Credit losses on derivatives (see instructions)	A25	51	N/A	M.10
federal income tax purposes for the current tax year?       A530       YES       M.11         Memorandum item 12 is to be completed by banks that are required to complete Schedule       RC-C, Part I, Memorandum items 8.b and 8.c and is to be completed semiannually in the       M.11	11. Does the reporting bank have a Subchapter S election in effect for	RIA	AD	YES / NO	
Memorandum item 12 is to be completed by banks that are required to complete Schedule         RC-C, Part I, Memorandum items 8.b and 8.c and is to be completed semiannually in the		A5	30	YES	M.11
RC-C, Part I, Memorandum items 8.b and 8.c and is to be completed semiannually in the		hedule			
	June and December reports only.				
12. Noncash income from negative amortization on closed-end loans secured by 1-4 family		family			
residential properties (included in Schedule RI, item 1.a.(1)(a))F228 N/A M.12			28	N/A	M.12

- (1) For the \$300 million, \$1 billion, and \$10 billion asset-size tests for report dates through December 31, 2021, an institution may use the lesser of the total assets reported in its Report of Condition as of December 31, 2019, or June 30, 2020. If the total assets reported as of one of these two report dates are less than \$300 million, the same report date should be used for the 5 percent of total loans test. If the total assets reported for both of these two report dates are less than \$300 million, the 5 percent of total loans test should be based on the total loans reported in the Report of Condition as of June 30, 2020.
- (2) Report the date in YYYYMMDD format. For example, a bank acquired on March 1, 2021, would report 20210301.

### Schedule RI—Continued

Memoranda — Continued		Ye	ar-to-date	
Dollar	Amounts in Thousands	RIAD	Amount	
Memorandum item 13 is to be completed by banks that have elected to account for				
assets and liabilities under a fair value option.				
13. Net gains (losses) recognized in earnings on assets and liabilities that are reported				
at fair value under a fair value option:				
a. Net gains (losses) on assets		F551	N/A	M.13.a
(1) Estimated net gains (losses) on loans attributable to changes in				
instrument-specific credit risk		F552	N/A	M.13.a.1
b. Net gains (losses) on liabilities		F553	N/A	M.13.b
(1) Estimated net gains (losses) on liabilities attributable to changes in				
instrument-specific credit risk		F554	N/A	M.13.b.1
14. Other-than-temporary impairment losses on held-to-maturity and available-for-sale				
debt securities recognized in earnings (included in Schedule RI, items 6.a and 6.b)(	1)	J321	0	M.14.
Memorandum item 15 is to be completed by institutions with \$1 billion or more				
in total assets(2) that answered "Yes" to Schedule RC-E, Memorandum item 5.				
15. Components of service charges on deposit accounts (sum of Memorandum items 15.	a through			
15.d must equal Schedule RI, item 5.b):				
a. Consumer overdraft-related service charges levied on those				
transaction account and nontransaction savings account deposit				
products intended primarily for individuals for personal, household, or				
family use		H032	N/A	M.15.a.
b. Consumer account periodic maintenance charges levied on those				
transaction account and nontransaction savings account deposit				
products intended primarily for individuals for personal, household, or				
family use		H033	N/A	M.15.b.
c. Consumer customer automated teller machine (ATM) fees levied on				
those transaction account and nontransaction savings account				
deposit products intended primarily for individuals for personal,				
household, or family use		H034	N/A	M.15.c.
d. All other service charges on deposit accounts		H035	N/A	M.15.d.

(1) Memorandum item 14 is to be completed only by institutions that have not adopted ASU 2016-13.

(2) For the \$1 billion asset-size tests for report dates through December 31, 2021, an institution may use the lesser of the total assets reported in its Report of Condition as of December 31, 2019, or June 30, 2020.

Legal Title of Bank FDIC Certificate Number: 57404

# Schedule RI-A—Changes in Bank Equity Capital

Dollar Amounts in Thousands	RIAD	Amount	
1. Total bank equity capital most recently reported for the December 31, 2020, Reports of Condition			
and Income (i.e., after adjustments from amended Reports of Income)	3217	11,569	1
2. Cumulative effect of changes in accounting principles and corrections of material accounting errors*	B507	-2,530	2
3. Balance end of previous calendar year as restated (sum of items 1 and 2)	B508	9,039	3
4. Net income (loss) attributable to bank (must equal Schedule RI, item 14)	4340	13,751	4
5. Sale, conversion, acquisition, or retirement of capital stock, net (excluding treasury stock transactions)	B509	0	5
6. Treasury stock transactions, net	B510	0	6
7. Changes incident to business combinations, net	4356	0	7
8. LESS: Cash dividends declared on preferred stock	4470	0	8
9. LESS: Cash dividends declared on common stock	4460	6,200	9
10. Other comprehensive income(1)	B511	-11	10
11. Other transactions with stockholders (including a parent holding company)*			
(not included in items 5, 6, 8, or 9 above)	4415	0	11
12. Total bank equity capital end of current period (sum of items 3 through 11)(must equal			
Schedule RC, item 27.a)	3210	16,579	12

\* Describe on Schedule RI-E - Explanations.

(1) Includes, but is not limited to, changes in net unrealized holding gains (losses) on available-for-sale debt securities, changes in accumulated net gains (losses) on cash flow hedges, and pension and other postretirement plan-related changes other than net periodic benefit cost.

# Schedule RI-B—Charge-offs and Recoveries on Loans and Leases and Changes in Allowances for Credit Losses

### Part I. Charge-offs and Recoveries on Loans and Leases

Part I includes charge-offs and recoveries through the allocated transfer risk reserve.		Column A) rge-offs(1) Calendar ye	ear-to-d		
Dollar Amounts in Thousands	RIAD	Amount	RIAD	Amount	
1. Loans secured by real estate:					
a. Construction, land development, and other land loans:					
(1) 1-4 family residential construction loans	C891	0	C892	0	1.a.1
(2) Other construction loans and all land development					
and other land loans	C893	0	C894	0	1.a.2
b. Secured by farmland	3584	0	3585	0	1.b
c. Secured by 1-4 family residential properties:					
(1) Revolving, open-end loans secured by 1-4 family residential					
properties and extended under lines of credit	5411	0	5412	0	1.c.1
(2) Closed-end loans secured by 1-4 family residential properties:					
(a) Secured by first liens	C234	0	C217	0	1.c.2.a
(b) Secured by junior liens	C235	0	C218	0	1.c.2.b
d. Secured by multifamily (5 or more) residential properties	3588	0	3589	0	1.d
e. Secured by nonfarm nonresidential properties:					
(1) Loans secured by owner-occupied nonfarm nonresidential properties	C895	0	C896	0	1.e.1
(2) Loans secured by other nonfarm nonresidential properties	C897	0	C898	0	1.e.2
2. and 3. Not applicable					
4. Commercial and industrial loans	4638	0	4608	0	4
5. Loans to individuals for household, family, and other personal expenditures:					
a. Credit cards	B514	0	B515	0	5.a
b. Automobile Loans	K129	0	K133	0	5.b
c. Other (includes revolving credit plans other than credit cards and					
other consumer loans)	K205	0	K206	0	5.c
6. Not applicable					
7. All other loans (2)	4644	0	4628	0	7
8. Lease financing receivables	4266	0	4267	0	8
9. Total (sum of items 1 through 8)	4635	0	4605	0	9

(1) Include write-downs arising from transfers of loans to a held-for-sale account.

(2) Includes charge-offs and recoveries on "Loans to depository institutions and acceptances of other banks," "Loans to finance agricultural production and other loans to farmers," "Obligations (other than securities and leases) of states and political subdivisions in the U.S.," and "Loans to nondepository financial institutions and other loans."

# Schedule RI-B—Continued

(Column A) (Column B) Charge-offs(1) Recoveries					
Memoranda		Calendar Year-to-date			
Dollar Amounts in Thousands	RIAD	Amount	RIAD	Amount	
1. Loans to finance commercial real estate, construction, and land					
development activities (not secured by real estate) included in					
Schedule RI-B, Part I, items 4 and 7, above	5409	0	5410	0	M.1
2. Memorandum items 2.a. through 2.d. are to be completed					
by banks with \$300 million or more in total assets:(2)					
a. Loans secured by real estate to non-U.S. addressees (domicile)					
(included in Schedule RI-B, Part I, item 1, above)	4652	N/A	4662	N/A	M.2.a
b. Not applicable					
c. Commercial and industrial loans to non-U.S. addressees (domicile)					
(included in Schedule RI-B, Part I, item 4 above)	4646	N/A	4618	N/A	M.2.c
d. Leases to individuals for household, family, and other personal					
expenditures (included in Schedule RI-B, Part I, item 8, above)	F185	N/A	F187	N/A	M.2.d
Memorandum item 3 is to be completed by:(2)					
<ul> <li>banks with \$300 million or more in total assets, and</li> </ul>					
<ul> <li>banks with less than \$300 million in total assets that have loans to</li> </ul>					
finance agricultural production and other loans to farmers					
(Schedule RC-C, Part I, item 3) exceeding 5 percent of total loans:					
3. Loans to finance agricultural production and other loans to					
farmers (included in Schedule RI-B, Part I, item 7, above)	4655	N/A	4665	N/A	M.3
Memorandum item 4 is to be completed by banks that (1) together with affiliated					
institutions, have outstanding credit card receivables (as defined in the instructions)					
that exceed \$500 million as of the report date or (2) are credit card specialty banks				Calendar	
as defined for Uniform Bank Performance Report purposes. year-to-date					
4. Uncollectible retail credit card fees and finance charges reversed against income (i.e., not incl	uded		RIAD	Amount	

N/A M.4

C388

(1) Include write-downs arising from transfers of loans to a held-for-sale account.

in charge-offs against the allowance for loan and lease losses)(3)

(2) For the \$300 million asset-size test for report dates through December 31, 2021, an institution may use the lesser of the total assets reported in its Report of Condition as of December 31, 2019, or June 30, 2020. If the total assets reported as of one of these two report dates are less than \$300 million, the same report date should be used for the 5 percent of total loans test. If the total assets reported for both of these two report dates are less than \$300 million, the 5 percent of total loans test should be based on the total loans reported in the Report of Condition as of June 30, 2020.

(3) Institutions that have adopted ASU-2016-13 should report in Memorandum item 4 uncollectible retail credit card fees and finance charges reversed against income (i.e., not included in charge-offs against the allowance for credit losses on loans and leases).

### **Schedule RI-B-Continued**

#### Part II. Changes in Allowances for Credit Losses(1)

	(Column A) Loans and Leases Held for			Column B) Held-to- urity Debit	Ava Sa	Column C) ilable-for- le Debit	
Dollar Amounts in Thousands	RIAD	Investment Amount	Se RIAD	curities(2) Amount	RIAD	curities(2) Amount	
1. Balance most recently reported for the December 31, 2020, Reports of Condition and Income (i.e., after	KIAD	Anount	KIAD	Amount	KIAD	Amount	
adjustments from amended Reports of Income)	B522	0	JH88	N/A	JH94	N/A	1
<ol> <li>Recoveries (column A must equal Part I, item 9, column B, above)</li> </ol>	4605	0	JH89	N/A	JH95	N/A	2
<ol> <li>LESS: Charge-offs (column A must equal Part I, item 9, column A, above less Schedule RI-B, Part II,</li> </ol>							
item 4, column A)	C079	0	JH92	N/A	JH98	N/A	3
4. LESS: Write-downs arising from transfers of		-					
financial assets(3)	5523		JJ00		JJ01	N/A	
5. Provisions for credit losses(4, 5)	4230	0	JH90	N/A	JH96	N/A	5
6. Adjustments* (see instructions for this schedule)	C233	0	JH91	N/A	JH97	N/A	6
<ol> <li>Balance end of current period (sum of items 1, 2, 5, and 6, less items 3 and 4) (column A must equal</li> </ol>							
Schedule RC, item 4.c)	3123	0	JH93	N/A	JH99	N/A	7

\* Describe on Schedule RI-E—Explanations.

(1) Institutions that have not adopted ASU 2016-13 should report changes in the allowance for loan and lease losses in column A.

(2) Columns B and C are to be completed only by institutions that have adopted ASU 2016-13.

(4) Institutions that have not yet adopted ASU 2016-13 should report the provision for loan and lease losses in item 5, column A, and the amount reported must equal Schedule RI, item 4.

(5) For institutions that have adopted ASU 2016-13, the sum of item 5, columns A through C, plus schedule RI-B, Part II, Memorandum items 5 and 7, below, must equal Schedule RI, item 4.

	Dollar Amounts in Thousands	RIAD	Amount	
Memoranda				
1. Allocated transfer risk reserve included in Schedule RI-B, Part II, item 7, column	A, above	C435	0	M.1
Memorandum items 2 and 3 are to be completed by banks that (1) together with	affiliated institutions, have			
outstanding credit card receivables (as defined in the instructions) that exceed \$5	00 million as of the report			
date or (2) are credit card specialty banks as defined for Uniform Bank Performan	ce Report purposes.			
2. Separate valuation allowance for uncollectible retail credit card fees and finance	charges	C389	N/A	M.2
3. Amount of allowance for loan and lease losses attributable to retail credit card fe	es			
and finance charges(1)		C390	N/A	M.3
4. Amount of allowance for post-acquisition credit losses on purchased credit-impair	ed loans accounted			
for in accordance with FASB ASC 310-30 (former AICPA Statement of Position 03	-3)			
(included in Schedule RI-B, part II, item 7, column A, above)(2)		C781	0	M.4
5. Provisions for credit losses on other financial assets measured at				
amortized cost(not included in item 5, above)(3)		JJ02	N/A	M.5
6. Allowance for credit losses on other financial assets measured at		RCON		
amortized cost(not included in item 7, above)(3)		JJ03	N/A	M.6
		RIAD		
7. Provisions for credit losses on off-balance-sheet credit exposures(3)		MG93	N/A	M.7
8. Estimated amount of expected recoveries of amounts previously writte	n off included within			
the allowance for credit losses on loans and leases held for investment	(included in item 7,			
column A, "Balance end of current period," above)(3)		MG94	N/A	M.8

 Institutions that have adopted ASU 2016-13 should report in Memorandum item 3 the amount of allowance for credit losses on loans and leases attributable to retail credit card fees and finance changes.

(2) Memorandum item 4 is to be completed only by institutions that have not yet adopted ASU 2016-13.

(3) Memorandum items 5, 6, 7, and 8 are to be completed only by institutions that have adopted ASU 2016-13.

<sup>(3)</sup> Institutions that have not yet adopted ASU 2016-13 should report write-downs arising from transfers of loans to a held-for-sale account in item 4, column A.

Legal Title of Bank FDIC Certificate Number: 57404

### Schedule RI-C – Disaggregated Data on the Allowance for Loan and Lease Losses

### Part I. Disaggregated Data on the Allowance for Loan and Lease Losses(1)

Schedule RI-C. Part I, is to be completed by institutions with \$1 billion or more in total assets.(2)

	Indivi for Im Determi	ded Investment: dually Evaluated apairment and	Allowa Indivi for In Determi	mn B) ance Balance: dually Evaluated npairment and ined to be Impaired 310-10-35)	Recor Collec for In	mn C) ded Investment: tively Evaluated npairment 450-20)	Allowa Collec for In	nn D) ance Balance: tively Evaluated npairment 450-20)	(Column E) Recorded Invest Purchased Credi Impaired Loans (ASC 310-30)		(Column F) Allowance Balar Purchased Cred Impaired Loans (ASC 310-30)	lit-	
Dollar Amounts in Thousands	RCON	Amount	RCON	Amount	RCON	Amount	RCON	Amount	RCON	Amount	RCON	Amount	
1. Real estate loans:													
a. Construction loans	M708	N/A	M709	N/A	M710	N/A	M711	N/A	M712	N/A	M713	N/A	1.a
b. Commercial real estate loans	M714	N/A	M715	N/A	M716	N/A	M717	N/A	M719	N/A	M720	N/A	1.b
c. Residential real estate loans	M721	N/A	M722	N/A	M723	N/A	M724	N/A	M725	N/A	M726	N/A	1.c
2. Commercial loans(3)	M727	N/A	M728	N/A	M729	N/A	M730	N/A	M731	N/A	M732	N/A	2
3. Credit cards	M733	N/A	M734	N/A	M735	N/A	M736	N/A	M737	N/A	M738	N/A	3
4. Other consumer loans	M739	N/A	M740	N/A	M741	N/A	M742	N/A	M743	N/A	M744	N/A	4
5. Unallocated, if any							M745	N/A					5
6. Total (sum of													
items 1.a through 5)(4)	M746	N/A	M747	N/A	M748	N/A	M749	N/A	M750	N/A	M751	N/A	6

(1) Only institutions that have not yet adopted ASU 2016-13 are to complete Schedule RI-C, Part I.

(2) For the \$1 billion asset-size test for report dates through December 31, 2021, an institution may use the lesser of the total assets reported in its Report of Condition as of December 31, 2019, or June 30, 2020.

(3) Include all loans and leases not reported as real estate loans, credit cards, or other consumer loans in items 1, 3, or 4 of Schedule RI-C.

(4) The sum of item 6, columns B, D, and F, must equal Schedule RC, item 4.c. Item 6, column E, must equal Schedule RC-C, Part I,

Memorandum item 7.b. Item 6, column F must equal Schedule RI-B, Part II, Memorandum item 4.

Legal Title of Bank FDIC Certificate Number: 57404

# Schedule RI-C Continued

### Part II. Disaggregated Data on the Allowances for Credit Losses(1)

Schedule RI-C, Part II, is to be completed by institutions with \$1 billion or more in total assets.(2)

	(	Column A)	(	Column B)	
	Am	ortized Cost	Allow	ance Balance	
Dollar Amounts in Thousands	RCON	Amount	RCON	Amount	
Loans and Leases Held for Investment:					
1. Real estate loans:		_			
a. Construction loans	JJ04	N/A	JJ12	N/A	1.a
b. Commercial real estate loans	JJ05	N/A	JJ13	N/A	1.b
c. Residential real estate loans	JJ06	N/A	JJ14	N/A	1.c
2. Commercial loans(3)	JJ07	N/A	JJ15	N/A	2
3. Credit cards	JJ08	N/A	JJ16	N/A	3
4. Other consumer loans	3309	N/A	JJ17	N/A	4
5. Unallocated, if any			JJ18	N/A	5
6. Total (sum of items 1.a through 5)(4)	JJ11	N/A	JJ19	N/A	6

	Allow	ance Balance	
Dollar Amounts in Thousands	RCON	Amount	
Held-to-Maturity Securities:			
7. Securities issued by states and political subdivisions in the U.S	JJ20	N/A	7
8. Mortgage-backed securities (MBS) (including CMOs, REMICs, and stripped MBS)	JJ21	N/A	8
9. Asset-backed securities and structured financial products	JJ23	N/A	9
10. Other debt securities	JJ24	N/A	10
11. Total (sum of items 7 through 10)(5)	JJ25	N/A	11

(1) Only institutions that have adopted ASU 2016-13 are to complete Schedule RI-C, Part II.

(2) For the \$1 billion asset-size test for report dates through December 31, 2021, an institution may use the lesser of the total assets reported in its Report of Condition as of December 31, 2019, or June 30, 2020.

(3) Include all loans and leases not reported as real estate loans, credit cards, or other consumer loans in

items 1, 3, or 4 of Schedule RI-C, Part II.

(4) Item 6, column B, must equal Schedule RC, item 4.c.

(5) Item 11 must equal Schedule RI-B, Part II, item 7, column B.

Legal Title of Bank FDIC Certificate Number: 57404

## Schedule RI-E—Explanations

Schedule RI-E is to be completed each quarter on a calendar year-to-date basis.

Detail all adjustments in Schedule RI-A and RI-B, all discontinued operations in Schedule RI, and all significant items of other noninterest income and other noninterest expense in Schedule RI. (See instructions for details.)

					Ye	ar-to-date	
		Dollar Amounts ir	n Thousa	ands	RIAD	Amount	
1. Othe	er non	interest income (from Schedule RI, item 5.I)					
Item	nize ar	nd describe amounts greater than \$100,000					
that	excee	ed 7 percent of Schedule RI, item 5.I:					
	a.	Income and fees from the printing and sale of checks			C013	0	1.a
	b.	Earnings on/increase in value of cash surrender value of life insurance			C014	0	1.b
	c.	Income and fees from automated teller machines (ATMs)			C016	0	1.c
	d.	Rent and other income from other real estate owned			4042	0	1.d
	e.	Safe deposit box rent			C015	0	1.e
	f.	Bank card and credit card interchange fees			F555	0	1.f
	g.	Income and fees from wire transfers not reportable as service charges on deposit acc	counts		T047	0	1.g
Ţ	<b>TEXT</b>						
h. 🗠	4461				4461	0	1.h
i. 4	4462				4462	0	1.i
j. 🗠	4463				4463	0	1.j
2. Othe	er non	interest expense (from Schedule RI, item 7.d)					
Iten	nize a	nd describe amounts greater than \$100,000					
that	t exce	ed 7 percent of Schedule RI, item 7.d:					
	a.	Data processing expenses			C017	0	2.a
	b.	Advertising and marketing expenses			0497	0	2.b
	с.	Directors' fees			4136	0	2.c
	d.	Printing, stationery, and supplies			C018	0	2.d
	e.	Postage			8403	0	2.e
	f.	Legal fees and expenses			4141	0	2.f
	g.	FDIC deposit insurance assessments			4146	0	2.g
	h.	Accounting and auditing expenses			F556	0	2.h
	i.	Consulting and advisory expenses			F557	0	2.i
	j.	Automated teller machine (ATM) and interchange expenses			F558	0	2.j
	k.	Telecommunications expenses			F559	0	2.k
	١.	Other real estate owned expenses			Y923	0	2.1
	m.	Insurance expenses (not included in employee expenses, premises and					
		fixed asset expenses, and other real estate owned expenses)			Y924	70	2.m
	<u>EXT</u>						-
	4464				4464	0	2.n
	4467				4467	0	2.0
· · -	4468				4468	0	2.p
		ed operations and applicable income tax effect (from Schedule RI, item 11)					
(iterr	nize a	nd describe each discontinued operation):					
ωF		TEXT					<b>.</b> .
· · · 🖵	FT29	Annlinghle in generation official		-	FT29	0	3.a.1
(2)		Applicable income tax effect	FT30	0		-	3.a.2
· · · 🖵	FT31	Annlinghle in generation official		-	FT31	0	3.b.1
(2)		Applicable income tax effect	FT32	0			3.b.2

### Schedule RI-E—Continued

	Yea	ar-to-date	
Dollar Amounts in Thousands	RIAD	Amount	
4. Cumulative effect of changes in accounting principles			
and corrections of material accounting errors			
(from Schedule RI-A, item 2) (itemize and describe all such effects):			
a. Effect of adoption of current expected credit losses methodology - ASU 2016-13(1, 2)	JJ26	0	4.a
b. Effect of adoption of lease accounting standard - ASC Topic 842	KW17	N/A	4.b
TEXT			
c. B526 Accrual versu Cash Basis for Icome Received	B526	-2,530	4.c
TEXT			
d. B527	B527	0	4.d
5. Other transactions with stockholders (including a parent holding company)			
(from Schedule RI-A, item 11) (itemize and describe all such transactions):			
TEXT			
a. 4498	4498	0	5.a
b. 4499	4499	0	5.b
6. Adjustments to allowances for credit losses(3)			
(from Schedule RI-B, Part II, item 6) (itemize and describe all adjustments):			
a. Initial allowances for credit losses recognized upon the acquisition of purchased			
credit-deteriorated assets on or after the effective date of ASU 2016-13(1)	JJ27	0	6.a
b. Effect of adoption of current expected credit losses methodology on allowances for credit			
losses (1, 2)	JJ28	0	6.b
TEXT			
c. 4521	4521	0	6.c
d. 4522	4522	0	6.d
7. Other explanations (the space below is provided for the bank to briefly describe, at its option, any other			

Other explanations (the space below is provided for the bank to briefly describe, at its option, any other significant items affecting the Report of Income):

	RIAD	YES / NO	
Comments?	4769	NO	7

Other explanations (please type or print clearly; 750 character limit):

	TEXT ( 75 characters per line )
4769	

(1) Only institutions that have adopted ASU 2016-13 should report amounts in items 4.a, 6.a, and 6.b, if applicable.

(2) An institution should complete item 4.a and item 6.b in the quarter that it adopts ASU 2016-13 and in the quarter-end Call Reports for the remainder of that calendar year only.

(3) Institutions that have not adopted ASU 2016-13 should report adjustments to the allowance for loan and lease losses in items 6.c and 6.d, if applicable.

Provident Trust Company			
Legal Title of Bank			
Waukesha			
City			
WI		53188	
State		Zip Code	
FDIC Certificate Number:	57404		

# **Consolidated Report of Condition for Insured Banks**

### and Savings Associations for September 30, 2021

All schedules are to be reported in thousands of dollars. Unless otherwise indicated, report the amount outstanding as of the last business day of the guarter.

### Schedule RC—Balance Sheet

	sands	RCON	Amount		
Assets					
1. Cash and balances due from depository institutions (from Schedule RC-A):					
a. Noninterest-bearing balances and currency and coin(1)			0081	12,806	1.a
b. Interest-bearing balances(2)			0071	0	1.b
2. Securities:					
a. Held-to-maturity securities (from Schedule RC-B, column A)(3)			JJ34	0	2.a
b. Available-for-sale debt securities (from Schedule RC-B, column D)			1773	1,865	2.b
c. Equity securities with readily determinable fair values not held for trading	(4)		JA22	2,299	2.c
3. Federal funds sold and securities purchased under agreements to resell:					
a. Federal funds sold		B987	0	3.a	
b. Securities purchased under agreements to resell(5, 6)		B989	0	3.b	
4. Loans and lease financing receivables (from Schedule RC-C):					
a. Loans and leases held for sale			5369	0	4.a
b. Loans and leases held for investment	B528	0	2		4.b
c. LESS: Allowance for loan and lease losses	3123	0			4.c
d. Loans and leases held for investment, net of allowance (item 4.b minus 4	l.c)(7)		B529	0	4.d
5. Trading assets (from Schedule RC-D)			3545	0	5
6. Premises and fixed assets (including capitalized leases)		2145	10	6	
7. Other real estate owned (from Schedule RC-M)		2150	0	7	
8. Investments in unconsolidated subsidiaries and associated companies		2130	0	8	
9. Direct and indirect investments in real estate ventures		3656	0	9	
10. Intangible assets (from Schedule RC-M)		2143	98	10	
11. Other assets (from Schedule RC-F)(6)			2160	0	11
12. Total assets (sum of items 1 through 11)			2170	17,078	12

(1) Includes cash items in process of collection and unposted debits.

(2) Includes time certificates of deposit not held for trading.

(3) Institutions that have adopted ASU 2016-13 should report in item 2.a amounts net of any applicable allowance for credit losses, and item 2.a should equal Schedule RC-B, item 8, column A, less Schedule RI-B, Part II, item 7, column B.

(4) Item 2.c is to be completed by all institutions. See the instructions for this item and the Glossary entry for "Securities Activities" for further detail on accounting for investments in equity securities.

(5) Includes all securities resale agreements, regardless of maturity.

(6) Institutions that have adopted ASU 2016-13 should report in items 3.b and 11 amounts net of any applicable allowance for credit losses.

(7) Institutions that have adopted ASU 2016-13 should report in item 4.c the allowance for credit losses on loans and leases.

Legal Title of Bank FDIC Certificate Number: 57404

# **Schedule RC - Continued**

Dolla	RCON	Amount			
Liabilities					
13. Deposits:					
a. In domestic offices (sum of totals of columns A and C from Schedule RC-E)			2200	0	13.a
(1) Noninterest-bearing(8)	6631	0			13.a.1
(2) Interest-bearing	6636	0			13.a.2
b. Not applicable					
14. Federal funds purchased and securities sold under agreements to repurchase:					
a. Federal funds purchased(9)			B993	0	14.a
b. Securities sold under agreements to repurchase(10)			B995	0	14.b
15. Trading liabilities (from Schedule RC-D)			3548	0	15
16. Other borrowed money (includes mortgage indebtedness) (from Schedule RC-M)			3190	0	16
17. and 18. Not applicable					
19. Subordinated notes and debentures(11)			3200	0	19

(8) Includes noninterest-bearing demand, time, and savings deposits.

(9) Report overnight Federal Home Loan Bank advances in Schedule RC, item 16, "Other borrowed money."

(10) Includes all securities repurchase agreements, regardless of maturity.

(11) Includes limited-life preferred stock and related surplus.

Legal Title of Bank FDIC Certificate Number: 57404

### **Schedule RC - Continued**

	Dollar Amounts in Thousands	RCON	Amount	
Liabilities—continued				
20. Other liabilities (from Schedule RC-G)		2930	500	20
21. Total liabilities (sum of items 13 through 20)		2948	500	21
22. Not applicable				
Equity Capital				
Bank Equity Capital				
23. Perpetual preferred stock and related surplus		3838	0	23
24. Common stock		3230	400	24
25. Surplus (exclude all surplus related to preferred stock)		3839	1,667	25
26. a. Retained earnings		3632	14,507	26.a
b. Accumulated other comprehensive income(1)		B530	4	26.b
c. Other equity capital components (2)		A130	0	26.c
27. a. Total bank equity capital (sum of items 23 through 26.c)		3210	16,578	27.a
b. Noncontrolling (minority) interests in consolidated subsidiaries		3000	0	27.b
28. Total equity capital (sum of items 27.a and 27.b)		G105	16,578	28
29. Total liabilities and equity capital (sum of items 21 and 28)		3300	17,078	29

#### Memoranda

#### To be reported with the March Report of Condition.

 Indicate in the box at the right the number of the statement below that best describes the most comprehensive level of auditing work performed for the bank by independent external auditors as of any date during 2020 \_\_\_\_\_

1a = An integrated audit of the reporting institution's financial state-
ments and its internal control over financial reporting conducted
in accordance with the standards of the American Institute of
Certified Public Accountants (AICPA) or the Public Company
Accounting Oversight Board (PCAOB) by an independent public
accountant that submits a report on the institution

- 1b = An audit of the reporting institution's financial statements only conducted in accordance with the auditing standards of the AICPA or the PCAOB by an independent public accountant that submits a report on the institution
- 2a = An integrated audit of the reporting institution's parent holding company's consolidated financial statements and its internal control over financial reporting conducted in accordance with the standards of the AICPA or the PCAOB by an independent public accountant that submits a report on the consolidated holding company (but not on the institution separately)

### To be reported with the March Report of Condition.

2. Bank's fiscal year-end date (report the date in MMDD format)

(1) Includes, but is not limited to, net unrealized holding gains (losses) on available-for-sale securities, accumulated net gains (losses)
on cash flow hedges, and accumulated defined benefit pension and other postretirement plan adjustments.

(2) Includes treasury stock and unearned Employee Stock Ownership Plan shares.

2b = An audit of the reporting institution's parent holding company's consolidated financial statements only conducted in accordance with the auditing standards of the AICPA or the PCAOB by an independent public accountant that submits a report on the consolidated holding company (but not on the institution separately)

Number

N/A

M.1

RCON

6724

- 3 = This number is not to be used
- 4 = Directors' examination of the bank conducted in accordance with generally accepted auditing standards by a certified public accounting firm (may be required by state-chartering authority)
- 5 = Directors' examination of the bank performed by other external auditors (may be required by state-chartering authority)
- 6 = Review of the bank's financial statements by external auditors
- 7 = Compilation of the bank's financial statements by external auditors
- 8 = Other audit procedures (excluding tax preparation work)
- 9 = No external audit work

RCON	MMDD	
8678	N/A	M.2

# Schedule RC-A—Cash and Balances Due from Depository Institutions

Schedule RC-A is to be completed only by banks with \$300 million or more in total assets(1). Exclude assets held for trading.

Dollar Amounts in Thousands	RCON	Amount	
1. Cash items in process of collection, unposted debits, and currency and coin:		_	
a. Cash items in process of collection and unposted debits	0020	N/A	1.a
b. Currency and coin	0080	N/A	1.b
2. Balances due from depository institutions in the U.S	0082	N/A	2
3. Balances due from banks in foreign countries and foreign central banks	0070	N/A	3
4. Balances due from Federal Reserve Banks	0090	N/A	4
5. Total (sum of items 1 through 4) (must equal Schedule RC, sum of items 1.a and 1.b)	0010	N/A	5

(1) For the \$300 million asset-size test for report dates through December 31, 2021, an institution may use the lesser of the total assets reported in its Report of Condition as of December 31, 2019, or June 30, 2020.

### **Schedule RC-B—Securities**

Exclude assets held for trading.

	Held-to-maturity				Available-for-sale				
	(	(Column A)		(Column B)		(Column C)		(Column D)	
	An	nortized Cost		Fair Value		nortized Cost	Fair Value		
Dollar Amounts in Thousands	RCON	Amount	RCON	Amount	RCON	Amount	RCON	Amount	
1. U.S. Treasury securities	0211	0	0213	0	1286	1,580	1287	1,580	1
2. U.S. Government agency									
and sponsored agency									
obligations (exclude mortgage-									
backed securities)(1)	HT50	0	HT51	0	HT52	0	HT53	0	2
3. Securities issued by states and									
political subdivisions in the U.S	8496	0	8497	0	8498	0	8499	0	3

(1) Includes Small Business Administration "Guaranteed Loan Pool Certificates"; U.S. Maritime Administration obligations; Export-Import Bank participation certificates; and obligations (other than mortgage-backed securities) issued by the Farm Credit System, the Federal Home Loan Bank System, the Federal Home Loan Mortgage Corporation, the Federal National Mortgage Association, the Resolution Funding Corporation, the Student Loan Marketing Association, and the Tennessee Valley Authority.

## Schedule RC-B—Continued

	Held-to-maturity				Available-for-sale				
	(	Column A)		(Column B)	(Column C)		(Column D)		
	Am	ortized Cost		Fair Value	An	nortized Cost	Fair Value		
Dollar Amounts in Thousands	RCON	Amount	RCON	Amount	RCON	Amount	RCON	Amount	
4. Mortgage-backed securities (MBS):									
a. Residential mortgage									
pass-through securities:							1		
(1) Guaranteed by GNMA	G300	-			G302	0		0	4.a.1
(2) Issued by FNMA and FHLMC	G304	-	G305		G306	0		0	4.a.2
(3) Other pass-through securities	G308	0	G309	0	G310	0	G311	0	4.a.3
b. Other residential mortgage-									
backed securities (include CMOs,									
REMICs, and stripped MBS):									
(1) Issued or guaranteed by									
U.S. Government agencies							1		
or sponsored agencies.(1)	G312	0	G313	0	G314	0	G315	0	4.b.1
(2) Collateralized by MBS issued									
or guaranteed by									
U.S. Government agencies							1		
or sponsored agencies.(1)	G316	0	G317	C	G318	0	G319	0	4.b.2
(3) All other residential							1		
MBS	G320	0	G321	C	G322	0	G323	0	4.b.3
c. Commercial MBS:									
(1) Commercial mortgage									
pass-through securities:									
(a). Issued or guaranteed by							1		
FNMA,FHLMC or GNMA	K142	-	K143		K144		K145	0	4.c.1.a
(b). Other pass-through securities	K146	0	K147	0	K148	0	K149	0	4.c.1.b

(1) U.S. Government agencies include, but are not limited to, such agencies as the Government National Mortgage Association (GNMA), the Federal Deposit Insurance Corporation (FDIC), and the National Credit Union Administration (NCUA). U.S. Government-sponsored agencies include, but are not limited to, such agencies as the Federal Home Loan Mortgage Corporation (FHLMC) and the Federal National Mortgage Association (FNMA).

# Schedule RC-B—Continued

	Held-to-maturity			Available-for-sale					
	(Column A) (Column B)		(Column C)		(Column D)				
	Am	ortized Cost		Fair Value	An	nortized Cost	Fair Value		
Dollar Amounts in Thousands	RCON	Amount	RCON	Amount	RCON	Amount	RCON	Amount	
4. c. (2) Other commercial MBS:									
(a). Issued or guaranteed by									
U.S. Government agencies					-				
or sponsored agencies(1)	K150	0	K151	0	K152	0	K153	0	4.c.2.a
(b). All other commercial MBS	K154	0	K155	0	K156	0	K157	0	4.c.2.b
5. Asset-backed securities and									
structured financial products:									
a. Asset-backed									
securities (ABS)	C026	0	C988	0	C989	0	C027	0	5.a
b. Structured financial products	HT58	0	HT59	0	HT60	0	HT61	0	5.b
6. Other debt securities:									
a. Other domestic debt securities	1737	0	1738	0	1739	275	1741	285	6.a
b. Other Foreign debt securities	1742	0	1743	0	1744	0	1746	0	6.b
7. Not applicable.									
8. Total (sum of items 1									
through 6.b)(2)	1754	0	1771	0	1772	1,855	1773	1,865	8

(1) U.S. Government agencies include, but are not limited to, such agencies as the Government National Mortgage Association (GNMA), the Federal Deposit Insurance Corporation (FDIC), and the National Credit Union Administration (NCUA). U.S. Government-sponsored agencies include, but are not limited to, such agencies as the Federal Home Loan Mortgage Corporation (FHLMC) and the Federal National Mortgage Association (FNMA).

(2) For institutions that have adopted ASU 2016-13, the total reported in column A must equal Schedule RC, item 2.a, plus Schedule RI-B, Part II, item 7, column B. For institutions that have not adopted ASU 2016-13, the total reported in column A must equal Schedule RC, item 2.a. For all institutions, the total reported in column D must equal Schedule RC, item 2.b.

### Schedule RC-B—Continued

### Memoranda

Dollar Amounts in Thousands	RCON	Amount	
1. Pledged securities(1)	0416	0	M.1
2. Maturity and repricing data for debt securities (excluding those in nonaccrual status):			
a. Securities issued by the U.S. Treasury, U.S. Government agencies, and states			
and political subdivisions in the U.S.; other non-mortgage debt securities; and			
mortgage pass-through securities other than those backed by closed-end			
first lien 1-4 family residential mortgages with a remaining maturity or			
next repricing date of:(2,3)			
(1) Three months or less	A549	1,570	M.2.a.1
(2) Over three months through 12 months	A550	126	M.2.a.2
(3) Over one year through three years	A551	159	M.2.a.3
(4) Over three years through five years	A552	0	M.2.a.4
(5) Over five years through 15 years	A553	0	M.2.a.5
(6) Over 15 years	A554	0	M.2.a.6
b. Mortgage pass-through securities backed by closed-end first lien			
1-4 family residential mortgages with a remaining maturity or			
next repricing date of:(2,4)			
(1) Three months or less	A555	0	M.2.b.1
(2) Over three months through 12 months	A556	0	M.2.b.2
(3) Over one year through three years	A557	0	M.2.b.3
(4) Over three years through five years	A558	0	M.2.b.4
(5) Over five years through 15 years	A559	0	M.2.b.5
(6) Over 15 years	A560	0	M.2.b.6
c. Other mortgage-backed securities (include CMOs, REMICs, and stripped MBS;			
exclude mortgage pass-through securities) with an expected average life of:(5)			
(1) Three years or less	A561	0	M.2.c.1
	A562	0	M.2.c.2
d. Debt securities with a REMAINING MATURITY of one year or less			
(included in Memorandum items 2.a through 2.c above)	A248	0	M.2.d
Memorandum item 3 is to be completed semiannually in the June and December reports only.			
3. Amortized cost of held-to-maturity securities sold or transferred to available-for-sale or			
trading securities during the calendar year-to-date (report the amortized cost at date			
of sale or transfer)	1778	N/A	M.3
4. Structured notes (included in the held-to-maturity and available-for-sale			
accounts in Schedule RC-B, items 2, 3, 5, and 6):			
a. Amortized cost	8782	0	M.4.a
	8783	0	M.4.b

(1) Includes held-to-maturity securities at amortized cost, available-for-sale debt securities at fair value, and equity

securities with readily determinable fair values not held for trading (reported in Schedule RC, item 2.c) at fair value.

(2) Report fixed-rate debt securities by remaining maturity and floating-rate debt securities by next repricing date.

- (3) Sum of Memorandum items 2.a.(1) through 2.a.(6) plus any nonaccrual debt securities in the categories of debt securities reported in Memorandum item 2.a that are included in Schedule RC-N, item 10, column C, must equal Schedule RC-B, sum of items 1, 2, 3, 4.c.(1), 5, and 6, columns A and D, plus residential mortgage pass-through securities other than those backed by closed-end first lien 1-4 family residential mortgages included in Schedule RC-B, item 4.a, columns A and D.
- (4) Sum of Memorandum items 2.b.(1) through 2.b.(6) plus any nonaccrual mortgage pass-through securities backed by closed-end first lien 1-4 family residential mortgages included in Schedule RC-N, item 10, column C, must equal Schedule RC-B, item 4.a, sum of columns A and D, less the amount of residential mortgage pass-through securities other than those backed by closed-end first lien 1-4 family residential mortgages included in Schedule RC-B, item 4.a, columns A and D.
- (5) Sum of Memorandum items 2.c.(1) and 2.c.(2) plus any nonaccrual "Other mortgage-backed securities" included in Schedule RC-N, item 10, column C, must equal Schedule RC-B, sum of items 4.b and 4.c.(2), columns A and D.

# Schedule RC-B—Continued

### Memoranda — Continued

		Held-to	o-matur	ity		Availat	ole-for-	sale	
	(	(Column A)		(Column B)		(Column C)		(Column D)	
	An	nortized Cost		Fair Value		nortized Cost		Fair Value	
Dollar Amounts in Thousands	RCON	Amount	RCON	Amount	RCON	Amount	RCON	Amount	
Memorandum items 5.a									
through 5.f and 6.a through									
6.g are to be completed by banks with									
\$10 billion or more in total									
assets.(1)									
5. Asset-backed securities									
(ABS)(for each column,									
sum of Memorandum									
items 5.a through 5.f									
must equal Schedule									
RC-B, item 5.a):	0000		8020						
a. Credit card receivables	B838		B839	N/A	B840	N/A		N/A	M.5.a
b. Home equity lines	B842		B843	N/A	B844	N/A		N/A	M.5.b
c. Automobile loans	B846		B847	N/A	B848		B849	N/A	M.5.c
d. Other consumer loans	B850		B851	N/A	B852	N/A	B853	N/A	M.5.d
e. Commercial and industrial loans	B854		B855	N/A	B856	N/A	B857	N/A	M.5.e
f. Other	B858	N/A	B859	N/A	B860	N/A	B861	N/A	M.5.f
6. Structured financial									
products by underlying collateral									
or reference assets (for									
each column, sum of									
Memorandum items 6.a through									
6.g must equal Schedule RC-B,									
items 5.b:									
a. Trust preferred securities									
issued by financial institutions	G348	N/A	G349	N/A	G350	N/A	G351	N/A	M.6.a
b. Trust preferred securities									
issued by real estate									
investment trusts	G352	N/A	G353	N/A	G354	N/A	G355	N/A	M.6.b
c. Corporate and								1.07	
similar loans	G356	N/A	G357	N/A	G358	N/A	G359	N/A	M.6.c
d. 1-4 family residential MBS				1.071		10/7			1 mone
issued or guaranteed by									
U.S. Government-sponsored									
enterprises (GSEs)	G360	N/A	G361	N/A	G362	N/A	G363	N/A	M.6.d
e. 1-4 family residential	0000	N/A	0501	N/A	0502	IN/A	000	IN/A	M.0.0
-									
MBS not issued or	G364		G365		G366	N1/A	G367		MEa
guaranteed by GSEs	3307	N/A	3303	IN/A	0000	N/A	1000	N/A	M.6.e
f. Diversified (mixed)									
pools of structured financial	G368		C260		C270		6274		MCC
products	3300	N/A	G369	N/A	G370	N/A	G371	N/A	M.6.f
g. Other collateral or	G372	N1/A	G373		C274		C275		MC
reference assets	0572	N/A	3/3	N/A	G374	N/A	G375	N/A	M.6.g

(1) For the \$10 billion asset-size test for report dates through December 31, 2021, an institution may use the lesser of the total assets reported in its Report of Condition as of December 31, 2019, or June 30, 2020.

# Schedule RC-C—Loans and Lease Financing Receivables

#### Part I. Loans and Leases

Do not deduct the allowance for loan and lease losses or the allocated transfer					
risk reserve from amounts reported in this schedule.(1) Report	(	Column A)	(	Column B)	
(1) loans and leases held for sale at the lower of cost or fair value,	To B	e Completed	To Be	e Completed	
(2) loans and leases held for investment, net of unearned income, and	by Banks with		by Banks with by All Banks		
(3) loans and leases accounted for at fair value under a fair value option.	\$300 Million or More		e		
Exclude assets held for trading and commercial paper.	in To	otal Assets(2)			
Dollar Amounts in Thousands	RCON	Amount	RCON	Amount	
1. Loans secured by real estate:					
a. Construction, land development, and other land loans:					
(1) 1-4 family residential construction loans			F158	0	1.a.1
(2) Other construction loans and all land development and other					
land loans			F159	0	1.a.2
b. Secured by farmland (including farm residential and other improvements)			1420	0	1.b
c. Secured by 1-4 family residential properties:					
(1) Revolving, open-end loans secured by 1-4 family residential properties and					
extended under lines of credit			1797	0	1.c.1
(2) Closed-end loans secured by 1-4 family residential properties:					
(a) Secured by first liens			5367	0	1.c.2.a
(b) Secured by junior liens			5368	0	1.c.2.b
d. Secured by multifamily (5 or more) residential properties			1460	0	1.d
e. Secured by nonfarm nonresidential properties:					
(1) Loans secured by owner-occupied nonfarm nonresidential					
properties			F160	0	1.e.1
(2) Loans secured by other nonfarm nonresidential properties			F161	0	1.e.2
2. Loans to depository institutions and acceptances of other banks			1288	0	2
a. To commercial banks in the U.S	B531	N/A			2.a
b. To other depository institutions in the U.S	B534	N/A			2.b
c. To banks in foreign countries:	B535	N/A			2.c
3. Loans to finance agricultural production and other loans to farmers			1590	0	3
4. Commercial and industrial loans			1766	0	4
a. To U.S. addressees (domicile)	1763	N/A			4.a
b. To non-U.S. addressees (domicile)	1764	N/A			4.b
5. Not applicable					
6. Loans to individuals for household, family, and other personal expenditures					
(i.e., consumer loans) (includes purchased paper):					
a. Credit cards			B538	0	6.a
b. Other revolving credit plans			B539	0	6.b
c. Automobile Loans			K137	0	6.c
d. Other consumer loans (includes single payment and installment,					
loans other than automobile loans, and all student loans)			K207	0	6.d
7. Not applicable					
8. Obligations (other than securities and leases) of states and political subdivisions					
in the U.S			2107	0	8

(1) Institutions that have adopted ASU 2016-13 should not deduct the allowance for credit losses on loans and leases or the allocated transfer risk reserve from amounts reported on this schedule.

(2) For the \$300 million asset-size test for report dates through December 31, 2021, an institution may use the lesser of the total assets reported in its Report of Condition as of December 31, 2019, or June 30, 2020.

# Schedule RC-C—Continued

Part I. Continued	(	Column A)		(Column B)					
	To Be Completed		To Be Completed		1				
	by	by Banks with		Banks with by		by Banks with		y All Banks	1
	\$300	Million or More			1				
Dollar Amounts in Thousands	in To	otal Assets(1)			1				
	RCON	Amount	RCON	Amount					
9. Loans to nondepository financial institutions and other loans:				_					
a. Loans to nondepository financial institutions			J454	0	9.a				
b. Other loans			J464	0	9.b				
(1) Loans for purchasing or carrying securities (secured and unsecured)	1545	N/A			9.b.1				
(2) All other loans (exclude consumer loans)	J451	N/A			9.b.2				
10. Lease financing receivables (net of unearned income)			2165	0	10				
a. Leases to individuals for household, family, and other personal					1				
expenditures (i.e., consumer leases)	F162	N/A			10.a				
b. All other leases	F163	N/A			10.b				
11. LESS: Any unearned income on loans reflected in items 1-9 above			2123	0	11.				
12. Total loans and leases held for investment and held for sale (sum of items 1 through					1				
10 minus item 11) (must equal Schedule RC, sum of items 4.a and 4.b)			2122	0	12				

### Memoranda

Dollar Amounts in Thousands				Amount	
1.Loans restructured in troubled debt restructurings that are in compliance with their modified					
terms(included in Schedule RC-C, Part I, and not reported as past due or nonaccrual in					
Schedule RC-N, Memorandum item 1):					
a.Construction, land development, and other land loans:					
(1)1 - 4 family residential construction loans			K158	0	M.1.a.1
(2)Other construction loans and all land development and other land loans			K159	0	M.1.a.2
b. Loans secured by 1-4 family residential properties			F576	0	M.1.b
c. Secured by multifamily (5 or more) residential properties			K160	0	M.1.c
d. Secured by nonfarm nonresidential properties:					
(1) Loans secured by owner-occupied nonfarm nonresidential properties			K161	0	M.1.d.1
(2) Loans secured by other nonfarm nonresidential properties			K162	0	M.1.d.2
e. Commercial and Industrial loans:			K256	0	M.1.e
Memorandum items 1.e.(1) and (2) are to be completed by banks with \$300 million or more in					
total assets (1) (sum of Memorandum items 1.e(1) and (2) must equal Memorandum item 1.e):					
(1) To U.S.addressees (domicile)	K163	N/A			M.1.e.1
(2) To non-U.S. addressees (domicile)	K164	N/A			M.1.e.2
f. All other loans(include loans to individuals for household, family, and other personal					
expenditures)			K165	0	M.1.f
Itemize loan categories included in Memorandum item 1.f, above that exceed 10 percent of					
total loans restructured in troubled debt restructurings that are in compliance with their					
modified terms(sum of Memorandum items 1.a through 1.e plus 1.f):					
(1) Loans secured by farmland	K166	0			M.1.f.(1)
(2) and (3) Not applicable					

(1) For the \$300 million asset-size test for report dates through December 31, 2021, an institution may use the lesser of the total assets reported in its Report of Condition as of December 31, 2019, or June 30, 2020.

### Schedule RC-C—Continued

### Part I. Continued

Memoranda — Continued	Dollar Amounts in Thousands	RCON	Amount
1.f. (4) Loans to individuals for household, family, and other per	sonal expenditures:		
(a) Credit Cards	К098	0	M.1.f.
(b) Automobile Loans	K203	0	M.1.f.
(c) Other (includes revolving credit plans other than cred	lit cards and other		
consumer loans)	K204	0	M.1.f.
Memorandum item 1.f.(5) is to be completed by(1):			
- Banks with \$300 million or more in total assets			
- Banks with less than \$300 million in total assets that have l	loans to finance		
agricultural production and other loans to farmers (Schedule	RC-C, Part I,		
item 3) exceeding 5 percent of total loans			
(5) Loans to finance agricultural production and other loans t	to farmers included in		
Schedule RC-C, Part I, Memorandum item 1.f, above	K168	N/A	M.1.f.
g. Total loans restructured in troubled debt restructurings that	are in compliance with their		
modified terms (sum of Memorandum items 1.a.(1) throug	h 1.e plus 1.f)	HK25	<b>0</b> M.1.g
. Maturity and repricing data for loans and leases (excluding the	ose in nonaccrual status):		
a. Closed-end loans secured by first liens on 1-4 family reside	ntial properties		
(reported in Schedule RC-C, Part I, item 1.c.(2)(a), column	B) with a remaining maturity		
or next repricing date of:(2,3)			
(1) Three months or less		A564	0 M.2.a
(2) Over three months through 12 months		A565	0 M.2.a
(3) Over one year through three years		A566	0 M.2.a
(4) Over three years through five years		A567	0 M.2.a
(5) Over five years through 15 years		A568	0 M.2.a
(6) Over 15 years		A569	0 M.2.a
b. All loans and leases (reported in Schedule RC-C, Part I, iter	ms 1 through 10, column B, above)		
EXCLUDING closed-end loans secured by first liens on 1-4	family residential properties		
(reported in Schedule RC-C, Part I, item 1.c.(2)(a), column	n B, above) with a remaining maturity		
or next repricing date of:(2,4)			
(1) Three months or less		A570	0 M.2.b
(2) Over three months through 12 months		A571	0 M.2.b
(3) Over one year through three years		A572	0 M.2.b
(4) Over three years through five years		A573	0 M.2.b
(5) Over five years through 15 years		A574	0 M.2.b
(6) Over 15 years		A575	0 M.2.b
c. Loans and leases (reported in Schedule RC-C, Part I, items	1 through 10, column B, above)		
with a REMAINING MATURITY of one year or less (excludi	ing those in nonaccrual status)	A247	0 M.2.c

(1) For the \$300 million asset-size test for report dates through December 31, 2021, an institution may use the lesser of the total assets reported in its Report of Condition as of December 31, 2019, or June 30, 2020. If the total assets reported as of one of these two report dates are less than \$300 million, the same report date should be used for the 5 percent of total loans test. If the total assets reported for both of these two report dates are less than \$300 million, the Same report dates are less than \$300 million, the 5 percent of total loans test should be based on the total loans reported in the Report of Condition as of June 30, 2020.

(2) Report fixed-rate loans and leases by remaining maturity and floating rate loans by next repricing date.

(3) Sum of Memorandum items 2.a.(1) through 2.a.(6) plus total nonaccrual closed-end loans secured by first liens on 1-4 family residential properties included in Schedule RC-N, item 1.c.(2)(a), column C, must equal total closed-end loans secured by first liens on 1-4 family residential properties from Schedule RC-C, Part I, item 1.c.(2)(a), column B.

(4) Sum of Memorandum items 2.b.(1) through 2.b.(6), plus total nonaccrual loans and leases from Schedule RC-N, sum of items 9, column C, minus nonaccrual closed-end loans secured by first liens on 1-4 family residential properties included in Schedule RC-N, item 1.c.(2)(a), column C, must equal total loans and leases from Schedule RC-C, Part I, sum of items 1 through 10, column B, minus total closed-end loans secured by first liens on 1-4 family residential properties from Schedule RC-C, Part I, item 1.c.(2)(a), column B.

### Part I. Continued

Memoranda — Continued	Dollar Amounts in Thousands	RCON	Amount	
3. Loans to finance commercial real estate, construction, and land developm	ent activities			
(not secured by real estate)				
included in Schedule RC-C, Part I, items 4 and 9, column B(1)		2746	0	M.3
4. Adjustable-rate closed-end loans secured by first liens on 1-4 family reside	ential properties			
(included in Schedule RC-C, Part I, item 1.c.(2)(a), column B)		5370	0	M.4
5. To be completed by banks with \$300 million or more in total assets:(2)				
Loans secured by real estate to non-U.S. addressees (domicile)				
(included in Schedule RC-C, Part I, items 1.a through 1.e, column B)		B837	N/A	M.5
Memorandum item 6 is to be completed by banks that (1) together with affil	liated institutions, have outstanding			
credit card receivables (as defined in the instructions) that exceed \$500 milli				
are credit card specialty banks as defined for Uniform Bank Performance Rep	port purposes.			
6. Outstanding credit card fees and finance charges included in Schedule RC	-C,			
Part I, item 6.a.		C391	N/A	M.6
Memorandum items 7.a, 7.b, and 8.a are to be completed by all banks semi	<i>iannually in the June and</i>			
December reports only.(3)				
7. Purchased credit-impaired loans held for investment accounted for in accounted for accounted for in accounted for a counted for a co	ordance with			
FASB ASC 310-30 (former AICPA Statement of Position 03-3) (exclude loa	ins held for sale):			
a. Outstanding balance		C779	N/A	M.7.a
b. Amount included in Schedule RC-C, Part I, items 1 through 9		C780	N/A	M.7.b
8. Closed-end loans with negative amortization features secured by 1-4 fam	ily residential properties:			
a. Total amount of closed-end loans with negative amortization features	secured			
by 1–4 family residential properties (included in Schedule RC-C, Part	I, items 1.c.(2)(a) and (b))	F230	N/A	M.8.a
Memorandum items 8.b and 8.c are to be completed semiannually in the	June and December reports only by			
banks that had closed-end loans with negative amortization features secu	ured by 1–4 family residential			
exceeded properties(as reported in Schedule RC-C, Part I, Memorandum	item 8.a.)as of December 31, 2020,			
that the lesser of \$100 million or 5 percent of total loans and leases held	for investment and held for sale			
(as reported in Schedule RC-C, Part I, item 12, column B).				
b. Total maximum remaining amount of negative amortization contractua	ally permitted on			
closed-end loans secured by 1–4 family residential properties		F231	N/A	M.8.b
c. Total amount of negative amortization on closed-end loans secured by	1–4 family			
residential properties included in the amount reported in Memorandun	n item 8.a above	F232	N/A	M.8.c
9. Loans secured by 1-4 family residential properties in process of foreclosu	re (included in			
Schedule RC-C, Part I, items 1.c.(1), 1.c.(2)(a), and 1.c.(2)(b))		F577	0	M.9
10 and 11 Not applicable				

10. and 11. Not applicable

(1) Exclude loans secured by real estate that are included in Schedule RC-C, Part I, items 1.a through 1.e, column B.

(2) For the \$300 million asset-size test for report dates through December 31, 2021, an institution may use the lesser of the total assets reported in its Report of Condition as of December 31, 2019, or June 30, 2020.

(3) Memorandum item 7 is to be completed only by institutions that have not yet adopted ASU 2016-13.

Legal Title of Bank FDIC Certificate Number: 57404

# Schedule RC-C—Continued

### Part I. Continued

### Memoranda — Continued

Dollar Amounts in Thousands	F Ac an Acc	(Column A) Fair value of Acquired Loans and Leases at Acquisition Date		(Column B) Gross Contractual Amounts Receivable at Acquisition Date		Column C) t Estimate at sition Date of ntractual Cash Not Expected pe Collected	
Memorandum items 12.a, 12.b, 12.c, and 12.d are to be	RCON	Amount	RCON	Amount	RCON	Amount	
completed semiannually in the June and December							
reports only.							
12. Loans (not subject to the requirements of							
FASB ASC 310-30 (former AICPA Statement of Position 03-3)) and leases held for investment							
that were acquired in business combinations with							
acquisition dates in the current calendar year:(1)							
a. Loans secured by real estate	G091	N/A	G092	N/A	G093	N/A	M.12.a
b. Commercial and industrial loans	G094	N/A			G096	N/A	M.12.b
c. Loans to individuals for household, family, and							
other personal expenditures	G097	N/A	G098	N/A	G099	N/A	M.12.c
d. All other loans and all leases	G100	N/A	G101	N/A	G102	N/A	M.12.d
		Dollar Amounts in	Thousa	inds	RCON	Amount	
Memorandum item 13 is to be completed by banks that had cor loans (as reported in Schedule RC-C, Part I, item 1.a, col	umn B) tha	t exceeded the s		r land			
	umn B) tha em 26) plus es on loans ecember 31 rest reserves es (included i	t exceeded the s the allowance and leases, as 1, 2020.		r land	G376	N/A	M.13.a
<ul> <li>loans (as reported in Schedule RC-C, Part I, item 1.a, coll of tier 1 capital (as reported in Schedule RC-R, Part I, ite for loan and lease losses or the allowance for credit loss applicable (as reported in Schedule RC, item 4.c) as of D</li> <li>13. Construction, land development, and other land loans with inter a. Amount of loans that provide for the use of interest reserved Schedule RC-C, Part I, item 1.a, column B)</li> </ul>	umn B) tha em 26) plus es on loans ecember 31 rest reserves: es (included i nstruction, la	t exceeded the s the allowance and leases, as 2, 2020.		r land	RIAD		
<ul> <li>loans (as reported in Schedule RC-C, Part I, item 1.a, coll of tier 1 capital (as reported in Schedule RC-R, Part I, ite for loan and lease losses or the allowance for credit loss applicable (as reported in Schedule RC, item 4.c) as of D</li> <li>13. Construction, land development, and other land loans with intera a. Amount of loans that provide for the use of interest reserves Schedule RC-C, Part I, item 1.a, column B)</li> <li>b. Amount of interest capitalized from interest reserves on condevelopment, and other land loans that is included in interation during the quarter (included in Schedule RI, item 1.a.(1)(b)</li> </ul>	umn B) tha em 26) plus es on loans ecember 31 rest reserves: es (included in instruction, lai rest and fee i	t exceeded the s the allowance and leases, as 2, 2020.		r land		N/A N/A	M.13.a M.13.b
<ul> <li>loans (as reported in Schedule RC-C, Part I, item 1.a, coll of tier 1 capital (as reported in Schedule RC-R, Part I, ite for loan and lease losses or the allowance for credit loss applicable (as reported in Schedule RC, item 4.c) as of D</li> <li>13. Construction, land development, and other land loans with intera. Amount of loans that provide for the use of interest reserves Schedule RC-C, Part I, item 1.a, column B)</li> <li>b. Amount of interest capitalized from interest reserves on condevelopment, and other land loans that is included in interact during the quarter (included in Schedule RI, item 1.a.(1)(b)</li> <li>Memorandum item 14 is to be completed by all banks.</li> </ul>	umn B) tha em 26) plus es on loans ecember 31 rest reserves: es (included in instruction, lai rest and fee i	t exceeded the s the allowance and leases, as 2, 2020.		r land	RIAD G377 RCON	N/A	M.13.b
<ul> <li>loans (as reported in Schedule RC-C, Part I, item 1.a, coll of tier 1 capital (as reported in Schedule RC-R, Part I, ite for loan and lease losses or the allowance for credit loss applicable (as reported in Schedule RC, item 4.c) as of D</li> <li>13. Construction, land development, and other land loans with intera a. Amount of loans that provide for the use of interest reserves Schedule RC-C, Part I, item 1.a, column B)</li> <li>b. Amount of interest capitalized from interest reserves on condevelopment, and other land loans that is included in interative during the quarter (included in Schedule RI, item 1.a.(1)(b)</li> <li>Memorandum item 14 is to be completed by all banks.</li> <li>14. Pledged loans and leases</li></ul>	umn B) tha em 26) plus es on loans ecember 31 rest reserves: es (included i nstruction, la rest and fee i )))	t exceeded the s the allowance and leases, as 2, 2020.		r land	RIAD G377		
<ul> <li>loans (as reported in Schedule RC-C, Part I, item 1.a, coll of tier 1 capital (as reported in Schedule RC-R, Part I, ite for loan and lease losses or the allowance for credit loss applicable (as reported in Schedule RC, item 4.c) as of D</li> <li>13. Construction, land development, and other land loans with intera a. Amount of loans that provide for the use of interest reserves Schedule RC-C, Part I, item 1.a, column B)</li> <li>b. Amount of interest capitalized from interest reserves on condevelopment, and other land loans that is included in interation during the quarter (included in Schedule RI, item 1.a.(1)(b)</li> <li>Memorandum item 14 is to be completed by all banks.</li> <li>14. Pledged loans and leases</li> <li>Memorandum item 15 is to be completed for the December report of the second the sec</li></ul>	umn B) tha em 26) plus es on loans ecember 31 rest reserves: es (included i nstruction, la rest and fee i )))	t exceeded the s the allowance and leases, as 2, 2020.		r land	RIAD G377 RCON	N/A	M.13.b
<ul> <li>loans (as reported in Schedule RC-C, Part I, item 1.a, coll of tier 1 capital (as reported in Schedule RC-R, Part I, ite for loan and lease losses or the allowance for credit losse applicable (as reported in Schedule RC, item 4.c) as of D</li> <li>13. Construction, land development, and other land loans with intera. Amount of loans that provide for the use of interest reserves Schedule RC-C, Part I, item 1.a, column B)</li> <li>b. Amount of interest capitalized from interest reserves on condevelopment, and other land loans that is included in intera during the quarter (included in Schedule RI, item 1.a.(1)(b)</li> <li>Memorandum item 14 is to be completed by all banks.</li> <li>14. Pledged loans and leases</li> <li>Memorandum item 15 is to be completed for the December report of 15. Reverse mortgages:</li> </ul>	umn B) tha em 26) plus es on loans ecember 31 rest reserves: es (included i nstruction, la rest and fee i o))	t exceeded the s the allowance and leases, as 2, 2020.		r land	RIAD G377 RCON	N/A	M.13.b
<ul> <li>loans (as reported in Schedule RC-C, Part I, item 1.a, coll of tier 1 capital (as reported in Schedule RC-R, Part I, ite for loan and lease losses or the allowance for credit losse applicable (as reported in Schedule RC, item 4.c) as of D</li> <li>13. Construction, land development, and other land loans with intera a. Amount of loans that provide for the use of interest reserves Schedule RC-C, Part I, item 1.a, column B)</li> <li>b. Amount of interest capitalized from interest reserves on condevelopment, and other land loans that is included in intera during the quarter (included in Schedule RI, item 1.a.(1)(b)</li> <li>Memorandum item 14 is to be completed by all banks.</li> <li>14. Pledged loans and leases</li> <li>Memorandum item 15 is to be completed for the December report of 15. Reverse mortgages:</li> <li>a. Reverse mortgages outstanding that are held for investment.</li> </ul>	umn B) tha em 26) plus es on loans ecember 31 rest reserves: es (included i nstruction, la rest and fee i o))	t exceeded the s the allowance and leases, as 2, 2020.		r land	RIAD G377 RCON G378	N/A	M.13.b
<ul> <li>loans (as reported in Schedule RC-C, Part I, item 1.a, coll of tier 1 capital (as reported in Schedule RC-R, Part I, ite for loan and lease losses or the allowance for credit loss applicable (as reported in Schedule RC, item 4.c) as of D</li> <li>13. Construction, land development, and other land loans with intera a. Amount of loans that provide for the use of interest reserves Schedule RC-C, Part I, item 1.a, column B)</li> <li>b. Amount of interest capitalized from interest reserves on condevelopment, and other land loans that is included in interating the quarter (included in Schedule RI, item 1.a.(1)(b)</li> <li>Memorandum item 14 is to be completed by all banks.</li> <li>14. Pledged loans and leases</li> <li>Memorandum item 15 is to be completed for the December report of 15. Reverse mortgages: <ul> <li>a. Reverse mortgages outstanding that are held for investment (included in Schedule RC-C, item 1.c, above):</li> </ul> </li> </ul>	umn B) tha em 26) plus es on loans ecember 31 rest reserves: es (included in instruction, la rest and fee i o))	t exceeded the s the allowance and leases, as 2, 2020.		r land	RIAD G377 RCON G378 RCON	N/A 0 Amount	M.13.b M.14
<ul> <li>loans (as reported in Schedule RC-C, Part I, item 1.a, coll of tier 1 capital (as reported in Schedule RC-R, Part I, ite for loan and lease losses or the allowance for credit loss applicable (as reported in Schedule RC, item 4.c) as of D</li> <li>13. Construction, land development, and other land loans with intera a. Amount of loans that provide for the use of interest reserves Schedule RC-C, Part I, item 1.a, column B)</li> <li>b. Amount of interest capitalized from interest reserves on condevelopment, and other land loans that is included in interated during the quarter (included in Schedule RI, item 1.a.(1)(b)</li> <li>Memorandum item 14 is to be completed by all banks.</li> <li>14. Pledged loans and leases</li> <li>Memorandum item 15 is to be completed for the December report of 15. Reverse mortgages: <ul> <li>a. Reverse mortgages outstanding that are held for investmer (included in Schedule RC-C, item 1.c, above):</li> <li>(1) Home Equity Conversion Mortgage (HECM) reverse mortante in the state in the</li></ul></li></ul>	umn B) tha em 26) plus es on loans ecember 31 rest reserves: es (included in instruction, la rest and fee i o))	t exceeded the s the allowance and leases, as 2, 2020.		r land	RIAD G377 RCON G378 RCON J466	N/A 0 Amount N/A	M.13.b
<ul> <li>loans (as reported in Schedule RC-C, Part I, item 1.a, coll of tier 1 capital (as reported in Schedule RC-R, Part I, ite for loan and lease losses or the allowance for credit loss applicable (as reported in Schedule RC, item 4.c) as of D</li> <li>13. Construction, land development, and other land loans with intera a. Amount of loans that provide for the use of interest reserves Schedule RC-C, Part I, item 1.a, column B)</li> <li>b. Amount of interest capitalized from interest reserves on condevelopment, and other land loans that is included in interduring the quarter (included in Schedule RI, item 1.a.(1)(b</li> <li>Memorandum item 14 is to be completed by all banks.</li> <li>14. Pledged loans and leases</li> <li>Memorandum item 15 is to be completed for the December report of 15. Reverse mortgages: <ul> <li>a. Reverse mortgages outstanding that are held for investment (included in Schedule RC-C, item 1.c, above):</li> <li>(1) Home Equity Conversion Mortgage (HECM) reverse mortgages</li> </ul> </li> </ul>	umn B) tha em 26) plus es on loans ecember 31 rest reserves: es (included i nstruction, la rest and fee i o)) only.	t exceeded the s the allowance and leases, as 1, 2020.		r land	RIAD G377 RCON G378 RCON	N/A 0 Amount	M.13.b M.14 M.15.a.1
<ul> <li>loans (as reported in Schedule RC-C, Part I, item 1.a, coll of tier 1 capital (as reported in Schedule RC-R, Part I, ite for loan and lease losses or the allowance for credit loss applicable (as reported in Schedule RC, item 4.c) as of D</li> <li>13. Construction, land development, and other land loans with intera a. Amount of loans that provide for the use of interest reserves Schedule RC-C, Part I, item 1.a, column B)</li> <li>b. Amount of interest capitalized from interest reserves on condevelopment, and other land loans that is included in intera during the quarter (included in Schedule RI, item 1.a.(1)(b)</li> <li>Memorandum item 14 is to be completed by all banks.</li> <li>14. Pledged loans and leases</li> <li>Memorandum item 15 is to be completed for the December report of 15. Reverse mortgages: <ul> <li>a. Reverse mortgages outstanding that are held for investmer (included in Schedule RC-C, item 1.c, above):</li> <li>(1) Home Equity Conversion Mortgage (HECM) reverse mortgages</li></ul></li></ul>	umn B) tha em 26) plus es on loans ecember 31 rest reserves: es (included in instruction, la rest and fee i o))	t exceeded the s the allowance and leases, as 1, 2020.		r land	RIAD G377 RCON G378 RCON J466	N/A 0 Amount N/A	M.13.b M.14 M.15.a.1
<ul> <li>loans (as reported in Schedule RC-C, Part I, item 1.a, coll of tier 1 capital (as reported in Schedule RC-R, Part I, ite for loan and lease losses or the allowance for credit loss applicable (as reported in Schedule RC, item 4.c) as of D</li> <li>13. Construction, land development, and other land loans with intera a. Amount of loans that provide for the use of interest reserves Schedule RC-C, Part I, item 1.a, column B)</li> <li>b. Amount of interest capitalized from interest reserves on condevelopment, and other land loans that is included in interduring the quarter (included in Schedule RI, item 1.a.(1)(b</li> <li>Memorandum item 14 is to be completed by all banks.</li> <li>14. Pledged loans and leases</li> <li>Memorandum item 15 is to be completed for the December report of 15. Reverse mortgages: <ul> <li>a. Reverse mortgages outstanding that are held for investment (included in Schedule RC-C, item 1.c, above):</li> <li>(1) Home Equity Conversion Mortgage (HECM) reverse mortgages</li> </ul> </li> </ul>	umn B) tha em 26) plus es on loans ecember 31 rest reserves: es (included i instruction, lai rest and fee i o))	t exceeded the s the allowance and leases, as 1, 2020.		r land	RIAD G377 RCON G378 RCON J466	N/A 0 Amount N/A	M.13.b M.14 M.15.a.1
<ul> <li>loans (as reported in Schedule RC-C, Part I, item 1.a, coll of tier 1 capital (as reported in Schedule RC-R, Part I, ite for loan and lease losses or the allowance for credit loss applicable (as reported in Schedule RC, item 4.c) as of D</li> <li>13. Construction, land development, and other land loans with intera a. Amount of loans that provide for the use of interest reserves Schedule RC-C, Part I, item 1.a, column B)</li> <li>b. Amount of interest capitalized from interest reserves on condevelopment, and other land loans that is included in interat during the quarter (included in Schedule RI, item 1.a.(1)(b</li> <li>Memorandum item 14 is to be completed by all banks.</li> <li>14. Pledged loans and leases</li> <li>Memorandum item 15 is to be completed for the December report of 15. Reverse mortgages: <ul> <li>a. Reverse mortgages outstanding that are held for investmer (included in Schedule RC-C, item 1.c, above):</li> <li>(1) Home Equity Conversion Mortgage (HECM) reverse mort (2) Proprietary reverse mortgages</li></ul></li></ul>	umn B) that am 26) plus es on loans ecember 31 rest reserves: es (included i instruction, lai rest and fee i o))	t exceeded the s the allowance and leases, as t, 2020. n n n n n n n n n u n n n n n n n n n	sum	r land	RIAD G377 RCON G378 RCON J466 J467	N/A 0 Amount N/A N/A	M.13.b M.14 M.15.a.1

(1) Institutions that have adopted ASU 2016-13 should report only loans held for investment not considered purchased credit-deteriorated in Memorandum item 12.

# Schedule RC-C—Continued

### Part I. Continued

	Dollar Amounts in Thousands	RCON	Amount	
15. c. Principal amount of reverse mortgage originations that have been s	sold during the year:			
(1) Home Equity Conversion Mortgage (HECM) reverse mortgage	2S	J470	N/A	M.15.c.1
(2) Proprietary reverse mortgages		J471	N/A	M.15.c.2
Memorandum item 16 is to be completed by all banks.				
16. Revolving, open-end loans secured by 1-4 family residential	properties and extended			
under lines of credit that have converted to non-revolving cl	osed-end status (included			
in item 1.c.(1) above)	-	LE75	0	M.16
Amounts reported in Memorandum items 17.a and 17.b will not be made	available to the public			
on an individual institution basis.				
17. Eligible loan modifications under Section 4013, Temporary Relief from	n Troubled			
Debt Restructurings, of the 2020 Coronavirus Aid, Relief, and Econor	mic Security Act:		Number	
a. Number of Section 4013 loans outstanding		LG24	0	M.17.a
-			Amount	
b. Outstanding balance of Section 4013 loans		LG25	0	M.17.b

# Schedule RC-C—Continued

### Part II. Loans to Small Businesses and Small Farms

Report the number and amount currently outstanding as of the report date of business loans with "original amounts" of \$1,000,000 or less and farm loans with "original amounts" of \$500,000 or less. The following guidelines should be used to determine the "original amount" of a loan:

- (1) For loans drawn down under lines of credit or loan commitments, the "original amount" of the loan is the size of the line of credit or loan commitment when the line of credit or loan commitment was most recently approved, extended, or renewed prior to the report date. However, if the amount currently outstanding as of the report date exceeds this size, the "original amount" is the amount currently outstanding on the report date.
- (2) For loan participations and syndications, the "original amount" of the loan participation or syndication is the entire amount of the credit originated by the lead lender.
- (3) For all other loans, the "original amount" is the total amount of the loan at origination or the amount currently outstanding as of the report date, whichever is larger.

### Loans to Small Businesses

1. Indicate in the appropriate box at the right whether all or substantially all of the dollar volume of your bank's "Loans secured by nonfarm nonresidential properties" reported in Schedule RC-C, Part I, items 1.e.(1) and 1.e.(2), and all or substantially all of the dollar volume of your bank's "Commercial and industrial loans" reported in Schedule RC-C, Part I, item 4, (1) have original amounts of \$ 100,000 or less (If your bank has no loans outstanding in both of these two loan categories, place an "X" in the box marked "NO.") \_

YES / NO RCON 6999 NO 1

If YES, complete items 2.a and 2.b below, skip items 3 and 4, and go to item 5.

If NO and your bank has loans outstanding in either loan category, skip items 2.a and 2.b, complete items 3 and 4 below, and go to item 5. If NO and your bank has no loans outstanding in both loan categories, skip items 2 through 4, and go to item 5.

2. Report the total number of loans currently outstanding for each of the following	Num	ber of Loans	
Schedule RC-C, Part I, loan categories:			
a. "Loans secured by nonfarm nonresidential properties" reported in			
Schedule RC-C, Part I, items 1.e.(1) and 1.e.(2) (Note: Sum of			
items 1.e.(1) and 1.e.(2) divided by the number of loans should NOT	RCON	Number	
exceed \$100,000.)	5562	N/A	
b. "Commercial and industrial loans " reported in Schedule RC-C, Part I, item 4 (1)			
(Note: Item 4. (1) divided by the number of loans should NOT exceed \$100.000.)	5563	N/A	

(Note: Item 4, (1) divided by the number of loans should NOT exceed \$100,000.)

2.a 2.b

	(Column A) Number		(Column B)		
		of Loans	0	Dutstanding	
Dollar Amounts in Thousands	RCON	Number	RCON	Amount	
3. Number and amount currently outstanding of "Loans secured by					
nonfarm nonresidential properties" reported in Schedule RC-C, Part I,					
items 1.e.(1) and 1.e.(2) (sum of items 3.a through 3.c must be less than					
or equal to Schedule RC-C, Part I, sum of items 1.e.(1) and 1.e.(2)):				-	
a. With original amounts of \$100,000 or less	5564	N/A	5565	N/A	
b. With original amounts of more than \$100,000 through \$250,000	5566		5567	N/A	3.b
c. With original amounts of more than \$250,000 through \$1,000,000	5568	N/A	5569	N/A	3.c
4. Number and amount currently outstanding of "Commercial and industrial					
loans" reported in Schedule RC-C, Part I, item 4 (1) (sum of					
items 4.a through 4.c must be less than or equal to Schedule					
RC-C, Part I, item 4(1)):				-	
a. With original amounts of \$100,000 or less	5570	N/A	5571	N/A	
b. With original amounts of more than \$100,000 through \$250,000	5572		5573	N/A	
c. With original amounts of more than \$250,000 through \$1,000,000	5574	N/A	5575	N/A	4.c

(1) Banks with \$300 million or more in total assets should provide the requested information for "Commercial and industrial loans" based on the loans reported in Schedule RC-C, Part I, item 4.a, column A, "Commercial and industrial loans to U.S. addressees."

# Schedule RC-C—Continued

#### Part II. Continued

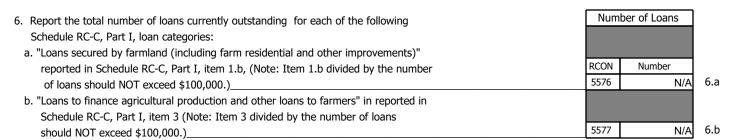
### **Agricultural Loans to Small Farms**

5. Indicate in the appropriate box at the right whether all or substantially all of the dollar volume of your bank's			
"Loans secured by farmland (including farm residential and other improvements)" reported in			
Schedule RC-C, Part I, item 1.b, and all or substantially all of the dollar volume of your bank's			
"Loans to finance agricultural production and other loans to farmers" in reported in Schedule RC-C,			
part I, item 3, haveoriginal amounts of \$100,000 or less (If your bank has no loans outstanding in	RCON	YES / NO	
both of these two loan categories, place an "X" in the box marked "NO.")	6860	NO	5

If YES, complete items 6.a and 6.b below, and do not complete items 7 and 8.

If NO and your bank has loans outstanding in either loan category, skip items 6.a and 6.b and complete items 7 and 8 below.

If NO and your bank has no loans outstanding in both loan categories, do not complete items 6 through 8.



	(Column A)				
				Amount	
		Number		Currently	
		of Loans		Outstanding	
Dollar Amounts in Thousands	RCON	Number	RCON	Amount	
7. Number and amount currently outstanding of "Loans secured by farmland (including					
farm residential and other improvements)" reported in Schedule RC-C, Part I, item 1.b					
(sum of items 7.a through 7.c must be less than or equal to Schedule RC-C, Part I,					
item 1.b):		-		-	
a. With original amounts of \$100,000 or less	5578		5579	N/A	7.a
b. With original amounts of more than \$100,000 through \$250,000	5580	N/A	5581	N/A	7.b
c. With original amounts of more than \$250,000 through \$500,000	5582	N/A	5583	N/A	7.c
8. Number and amount currently outstanding of "Loans to finance agricultural production					
and other loans to farmers" reported in Schedule RC-C, Part I, item 3 (sum of					
items 8.a through 8.c must be less than or equal to Schedule RC-C, Part I, item 3):		1			
a. With original amounts of \$100,000 or less	5584	N/A	5585	N/A	8.a
b. Withoriginal amounts of more than \$100,000 through \$250,000	5586	N/A	5587	N/A	8.b
c. With original amounts of more than \$250,000 through \$500,000	5588	N/A	5589	N/A	8.c

### Schedule RC-D - Trading Assets and Liabilities

Schedule RC-D is to be completed by banks that (1) reported total trading assets of \$10 million or more in any of the four preceding calendar quarters, or (2) meet the FDIC's definition of a large or highly complex institution for deposit insurance assessment purposes.

1	Dollar Amounts in Thousands	RCON	Amount	
Assets				
1. U.S. Treasury securities		3531	N/A	1
2. U.S. Government agency obligations (exclude mortgage-backed securities)		3532	N/A	2
3. Securities issued by states and political subdivisions in the U.S.		3533	N/A	3
4. Mortgage-backed securities (MBS):				
a. Residential mortgage pass-through securities issued or guaranteed by FNI	MA, FHLMC,			
or GNMA		G379	N/A	4.a
b. Other residential MBS issued or guaranteed by U.S. Government agencies	or sponsored			
agencies(1)(include CMOs, REMICs, and stripped MBS)	•	G380	N/A	4.b
c. All other residential MBS		G381	N/A	4.c
d. Commercial MBS issued or guaranteed by U.S. Government agencies or sp				
agencies(1)		K197	N/A	4.d
e. All other commercial MBS		K198	N/A	4.e
5. Other debt securities				
a. Structured financial products		HT62	N/A	5.a
b. All other debt securities		G386	N/A	5.b
6. Loans:				
a. Loans secured by real estate:				
(1) Loans secured by 1-4 family residential properties		HT63	N/A	6.a.1
(2) All other loans secured by real estate		HT64	N/A	6.a.2
b. Commercial and industrial loans		F614	N/A	6.b
c. Loans to individuals for household, family, and other personal				
expenditures (i.e., consumer loans) (includes purchased paper):		HT65	N/A	6.c
d. Other loans		F618	N/A	6.d
7. and 8. Not applicable				
9. Other trading assets		3541	N/A	9
10. Not applicable				
11. Derivatives with a positive fair value		3543	N/A	11
12. Total trading assets (sum of items 1 through 11) (must equal Schedule RC, it	tem 5)	3545	N/A	12
Liabilities				
13. a. Liability for short positions		3546	N/A	13.a
b. Other trading liabilities		F624	N/A	13.b
14. Derivatives with a negative fair value		3547	N/A	14
15. Total trading liabilities (sum of items 13.a through 14) (must equal Schedule	RC, item 15)	3548	N/A	15

(1) U.S. Government agencies include, but are not limited to, such agencies as the Government National Mortgage Association (GNMA), the Federal Deposit Insurance Corporation (FDIC), and the National Credit Union Administration (NCUA). U.S. Government-sponsored agencies include, but are not limited to, such agencies as the Federal Home Loan Mortgage Corporation (FHLMC) and the Federal National Mortgage Association (FNMA).

	Dollar Amounts in Thousands	RCON	Amount	
1. Unpaid principal balance of loans measured at fair value (reported in Sche	dule RC-D,			
items 6.a through 6.d):				
a. Loans secured by real estate:				
(1) Loans secured by 1-4 family residential properties		HT66	N/A	M.1.a.1
(2) All other loans secured by real estate		HT67	N/A	M.1.a.2
b. Commercial and industrial loans		F632	N/A	M.1.b
c. Loans to individuals for household, family, and other personal				
expenditures (i.e., consumer loans) (includes purchased paper)		HT68	N/A	M.1.c
d. Other loans		F636	N/A	M.1.d

# Schedule RC-E—Deposit Liabilities

				Nontransaction			
	Transaction Accounts			Accounts			
		(Column A)		(Column B)	(Column C)		
	Tota	al Transaction	1	1emo: Total	Total		
	Acco	ounts (Including	Demar	nd Deposits(1)	Nontransaction		
	т	otal Demand	(]	included in	Accounts		
Dollar Amounts in Thousands		Deposits)	(	Column A)	(Including MMDAs)		
	RCON	Amount	RCON	Amount	RCON	Amount	
Deposits of:							
1. Individuals, partnerships, and corporations	B549	0			B550	0	1
2. U.S. Government	2202	0			2520	0	2
3. States and political subdivisions in the U.S.	2203	0			2530	0	3
4. Commercial banks and other depository							
institutions in the U.S.	B551	0			B552	0	4
5. Banks in foreign countries	2213	0			2236	0	5
6. Foreign governments and official institutions							
(including foreign central banks)	2216	0			2377	0	6
7. Total (sum of items 1 through 6) (sum of							
columns A and C must equal Schedule RC,							
item 13.a)	2215	0	2210	0	2385	0	7

### Memoranda

Dollar Amounts in Thousands	RCON	Amount	
1. Selected components of total deposits (i.e., sum of item 7, columns A and C):			
a. Total Individual Retirement Accounts (IRAs) and Keogh Plan accounts	6835	0	M.1.a
b. Total brokered deposits	2365	0	M.1.b
c. Brokered deposits of \$250,000 or less (fully insured brokered deposits)(2)	HK05	0	M.1.c.
d. Maturity data for brokered deposits:			
(1) Brokered deposits of \$250,000 or less with a remaining			
maturity of one year or less (included in Memorandum item 1.c above)	HK06	0	M.1.d.1
(2) Not applicable			
(3) Brokered deposits of more than \$250,000 with a remaining maturity			
of one year or less (included in Memorandum item 1.b above)	K220	0	M.1.d.3
e. Preferred deposits (uninsured deposits of states and political subdivisions in the U.S.			
reported in item 3 above which are secured or collateralized as required under state law)			
(to be completed for the December report only)	5590	N/A	M.1.e
f. Estimated amount of deposits obtained through the use of deposit			
listing services that are not brokered deposits	K223	0	M.1.f
g. Total reciprocal deposits	JH83	0	M.1.g
h. Sweep deposits:			
(1) Fully insured, affiliate sweep deposits	MT87	0	M.1.h.1
(2) Not fully insured, affiliate sweep deposits	MT89	0	M.1.h.2
(3) Fully insured, non-affiliate sweep deposits	MT91	0	M.1.h.3
(4) Not fully insured, non-affiliate sweep deposits	MT93	0	M.1.h.4
i. Total sweep deposits that are not brokered deposits	MT95	0	M.1.i

<sup>(1)</sup> Includes interest-bearing and noninterest-bearing demand deposits.

<sup>(2)</sup> The dollar amount used as the basis for reporting in Memorandum item 1.c reflects the deposit insurance limits in effect on the report date.

# Schedule RC-E—Continued

### Memoranda — Continued

Dollar Amounts in Thousands	RCON A	Amount
2. Components of total nontransaction accounts (sum of Memorandum items 2.a through 2.d		
must equal item 7, column C above):		
a. Savings deposits:		
(1) Money market deposit accounts (MMDAs)	6810	0 M.2.a.1
(2) Other savings deposits (excludes MMDAs)	0352	0 M.2.a.2
b. Total time deposits of less than \$100,000	6648	0 M.2.b
c. Total time deposits of \$100,000 through \$250,000	J473	0 M.2.c
d. Total time deposits of more than \$250,000	J474	0 M.2.d
e. Individual Retirement Accounts (IRAs) and Keogh Plan accounts		
of \$100,000 or more included in Memorandum items 2.c and 2.d above	F233	0 M.2.e
3. Maturity and repricing data for time deposits of \$250,000 or less:		
a. Time deposits of \$250,000 or less with a remaining maturity or next repricing date of:(1,2)		
(1) Three months or less	HK07	0 M.3.a.1
(2) Over three months through 12 months	HK08	0 M.3.a.2
(3) Over one year through three years	НК09	0 M.3.a.3
(4) Over three years	HK10	0 M.3.a.4
b. Time deposits of \$250,000 or less with a REMAINING MATURITY of one year or less		
(included in Memorandum items 3.a.(1) and 3.a.(2) above)(3)	HK11	0 M.3.b
4. Maturity and repricing data for time deposits of more than \$250,000:		
a. Time deposits of more than \$250,000 with a remaining maturity or next repricing date of:(1,4)		
(1) Three months or less	HK12	0 M.4.a.1
(2) Over three months through 12 months	HK13	0 M.4.a.2
(3) Over one year through three years	HK14	0 M.4.a.3
(4) Over three years	HK15	0 M.4.a.4
b. Time deposits of more than \$250,000 with a REMAINING MATURITY of one year or less		
(included in Memorandum items 4.a.(1) and 4.a.(2) above)(3)	K222	0 M.4.b
5. Does your institution offer one or more consumer deposit account products,		
i.e., transaction account or nontransaction savings account deposit products		S / NO
intended primarily for individuals for personal, household, or family use?	P752	NO M.5
Memorandum items 6 and 7 are to be completed by institutions with \$1 billion or more in total		
assets(5) that answered "Yes" to Memorandum item 5 above.		

Dollar Amounts in Thousands	RCON	Amount	
6. Components of total transaction account deposits of individuals, partnerships, and corpora-			
tions (sum of Memorandum items 6.a and 6.b must be less than or equal to item 1, column A above):			
a. Total deposits in those noninterest-bearing transaction account deposit products			
intended primarily for individuals for personal, household, or family use	P753	N/A	M.6.a
b. Total deposits in those interest-bearing transaction account deposit products intended			
primarily for individuals for personal, household, or family use	P754	N/A	M.6.b

(1) Report fixed rate time deposits by remaining maturity and floating rate time deposits by next repricing date.

(2) Sum of Memorandum items 3.a.(1) through 3.a.(4) must equal Schedule RC-E, sum of Memorandum items 2.b and 2.c.

(3) Report both fixed and floating-rate time deposits by remaining maturity. Exclude floating rate time deposits with

a next repricing date of one year or less that have a remaining maturity of over one year.

(4) Sum of Memorandum items 4.a.(1) through 4.a.(4) must equal Schedule RC-E, Memorandum item 2.d.

(5) For the \$1 billion asset-size test for report dates through December 31, 2021, an institution may use the lesser of the total assets reported in its Report of Condition as of December 31, 2019, or June 30, 2020.

## Schedule RC-E—Continued

### Memoranda—Continued

Dollar Amounts in Thousands	RCON	Amount	
7. Components of total nontransaction account deposits of individuals, partnerships, and corporations			
(sum of Memorandum items 7.a.(1), 7.a.(2), 7.b.(1), and 7.b.(2) plus all time			
deposits of individuals, partnerships, and corporations must equal item 1, column C, above):			
a. Money market deposit accounts (MMDAs) of individuals, partnerships, and corporations			
(sum of Memorandum items 7.a.(1) and 7.a.(2) must be less than or equal to			
Memorandum item 2.a.(1) above):			
(1) Total deposits in those MMDA deposit products intended primarily for individuals			
for personal, household, or family use	P756	N/A	M.7.a.1
(2) Deposits in all other MMDAs of individuals, partnerships,			
and corporations	P757	N/A	M.7.a.2
b. Other savings deposit accounts of individuals, partnerships, and corporations (sum			
of Memorandum items 7.b.(1) and 7.b.(2) must be less than or equal to Memorandum			
item 2.a.(2) above):			
(1) Total deposits in those other savings deposit account deposit products intended			
primarily for individuals for personal, household, or family use	P758	N/A	M.7.b.1
(2) Deposits in all other savings deposit accounts of individuals, partnerships, and			
corporations	P759	N/A	M.7.b.2

## Schedule RC-F—Other Assets(1)

	ds	RCON	Amount			
1. Accrue	d interest receivable(2)			B556	0	1
2. Net def		2148	0	2		
3. Interes	t-only strips receivable (not in the form of a security)(4)			HT80	0	3
4. Equity i	investments without readily determinable fair values(5)			1752	0	4
5. Life ins	urance assets:					
a. Gene	eral account life insurance assets			K201	0	5.a
	arate account life insurance assets			K202	0	5.b
c. Hybr	id account life insurance assets			K270	0	5.c
6. All othe	er assets					
(itemiz	e and describe amounts greater than \$100,000 that exceed 25 percent of this item)			2168	0	6
a	. Prepaid expenses	2166	0			6.a
b	Repossessed personal property (including vehicles)	1578	0			6.b
с	. Derivatives with a positive fair value held for purposes other than trading	C010	0			6.c
d	. FDIC loss-sharing indemnification assets	J448	0			6.d
e	Computer software	FT33	0			6.e
f.		FT34	0			6.f
g	. Receivables from foreclosed government-					
	guaranteed mortgage loans	FT35	0			6.g
TE)	(т			,		
h. 354	19	3549	0			6.h
i. 355	50	3550	0			6.i
j. 355	51	3551	0			6.j
7. Total (s	sum of items 1 through 6) (must equal Schedule RC, item 11)			2160	0	7

(1) Institutions that have adopted ASU 2016-13 should report asset amounts in Schedule RC-F net of any applicable allowance for credit losses.

(2) Include accrued interest receivable on loans, leases, debt securities, and other interest-bearing assets. Exclude accrued interest receivable on interest-bearing assets that is reported elsewhere on the balance sheet.

(3) See discussion of deferred income taxes in Glossary entry on "income taxes".

(4) Report interest-only strips receivable in the form of a security as available-for-sale securities

in Schedule RC, item 2.b, or as trading assets in Schedule RC, item 5, as appropriate.

(5) Include Federal Reserve stock, Federal Home Loan Bank stock, and bankers' bank stock.

# Schedule RC-G—Other Liabilities

		RCON	Amount				
1. a. i	Interes		3645	0	1.a		
b.	Other of	expenses accrued and unpaid (includes accrued income taxes payable)			3646	500	1.b
		red tax liabilities(2)			3049	0	2
3. Alle	owance	for credit losses on off-balance sheet credit exposures(3)			B557	0	3
4. All	other I	iabilities					
(ite	emize a	nd describe amounts greater than \$100,000 that exceed 25 percent of this item)	_		2938	0	4
	a.	Accounts payable	3066	C	)		4.a
	b. Deferred compensation liabilities C011 (						4.b
	с.	Dividends declared but not yet payable	2932	C	2		4.c
	d.	Derivatives with a negative fair value held for purposes other than trading	C012	C	2		4.d
	e.	Operating lease liabilities	LB56	0	2		4.e
	TEXT						
f.	3552		3552	C	2		4.f
g.	3553		3553	C	2		4.g
h. 3554 3554 C							4.h
5. To	tal (sur	n of items 1 through 4) (must equal Schedule RC, item 20)			2930	500	5

<sup>(1)</sup> For savings banks, include "dividends" accrued and unpaid on deposits.

<sup>(2)</sup> See discussion of deferred income taxes in Glossary entry on "income taxes."

<sup>(3)</sup> Institutions that have adopted ASU 2016-13 should report in item 3 the allowance for credit losses on those

off-balance sheet credit exposures that fall within the scope of the standard.

# Schedule RC-K—Quarterly Averages (1)

Dollar Amounts in Thousands	RCON	Amount	
Assets			
1. Interest-bearing balances due from depository institutions	3381	0	1
2. U.S. Treasury securities and U.S. Government agency obligations(2)			
(excluding mortgage-backed securities)	B558	0	2
3. Mortgage-backed securities(2)	B559	0	3
4. All other debt securities(2) and equity securities with readily determinable			
fair values not held for trading(3)	B560	4,170	4
5. Federal funds sold and securities purchased under agreements to resell	3365	0	5
6. Loans:			
a. Total loans	3360	0	6.a
b. Loans secured by real estate:			
(1) Loans secured by 1-4 family residential properties	3465	0	6.b.1
(2) All other loans secured by real estate	3466	0	6.b.2
c. Commercial and industrial loans	3387	0	6.c
d. Loans to individuals for household, family, and other personal expenditures:			
(1) Credit cards	B561	0	6.d.1
(2) Other (includes revolving credit plans other than credit cards, automobile loans,			
and other consumer loans)	B562	0	6.d.2
Item 7 is to be completed by (1) banks that reported total trading assets of \$10 million or more in any			
of the four preceding calendar quarters and (2) all banks meeting the FDIC's definition of a large			
or highly complex institution for deposit insurance assessment purposes			
7. Trading assets	3401	N/A	7
8. Lease financing receivables (net of unearned income)	3484	0	8
9. Total assets(4)	3368	15,000	9
Liabilities			
10. Interest-bearing transaction accounts (interest-bearing demand deposits,			
NOW accounts, ATS accounts, and telephone and preauthorized transfer accounts)	3485	0	10
11. Nontransaction accounts:			
a. Savings deposits (includes MMDAs)	B563	0	11.a
b. Time deposits of \$250,000 or less	HK16	0	11.b
c. Time deposits of more than \$250,000	HK17	0	11.c
12. Federal funds purchased and securities sold under agreements to repurchase	3353	0	12
13. To be completed by banks with \$100 million or more in total assets:(5)			
Other borrowed money (includes mortgage indebtedness)	3355	N/A	13

(1) For all items, banks have the option of reporting either (1) an average of DAILY figures for the quarter,

or (2) an average of WEEKLY figures (i.e., the Wednesday of each week of the quarter).

(2) Quarterly averages for all debt securities should be based on amortized cost.

(3) Quarterly averages for equity securities with readily determinable fair values should be based on fair value.

(4) The quarterly average for total assets should reflect securities not held for trading as follows:

a. Debt securities at amortized cost.

b. Equity securities with readily determinable fair values at fair value.

c. Equity investments without readily determinable fair values at their balance sheet carrying values (i.e., fair value

or, if elected, cost minus impairment, if any, plus or minus changes resulting from observable price changes).

(5) For the \$100 million asset-size test for report dates through December 31, 2021, an institution may use the lesser of the total assets reported in its Report of Condition as of December 31, 2019, or June 30, 2020.

# Schedule RC-K—Quarterly Averages (1)—Continued

#### Memorandum

	Dollar Amounts in Thousands	RCON	Amount	
Memorandum item 1 is to be completed by:(2)				
<ul> <li>banks with \$300 million or more in total assets, and</li> </ul>				
<ul> <li>banks with less than \$300 million in total assets that have loans</li> </ul>				
to finance agricultural production and other loans to farmers				
(Schedule RC-C, Part 1, item 3) exceeding 5 percent of total loans.				
1. Loans to finance agricultural production and other loans to farmers		3386	N/A	M

(1) For all items, banks have the option of reporting either (1) an average of DAILY figures for the quarter,

or (2) an average of WEEKLY figures (i.e., the Wednesday of each week of the quarter).

(2) For the \$300 million asset-size test for report dates through December 31, 2021, an institution may use the lesser of the total assets reported in its Report of Condition as of December 31, 2019, or June 30, 2020. If the total assets reported as of one of these two report dates are less than \$300 million, the same report date should be used for the 5 percent of total loans test. If the total assets reported for both of these two report dates are less than \$300 million, the 5 percent of total loans test should be based on the total loans reported in the Report of Condition as of June 30, 2020.

# Schedule RC-L—Derivatives and Off-Balance-Sheet Items

Please read carefully the instructions for the preparation of Schedule RC-L. Some of the amounts reported in Schedule RC-L are regarded as volume indicators and not necessarily as measures of risk.

		Dollar Amounts ir	n Thous	ands	RCON	Amount	
1. Unused commitments:							
a. Revolving, open-end lines secured by 1-4 family residential proper	ties, e.g	g., home equity lir	nes		3814	0	1.a
Item 1.a.(1) is to be completed for the December report only.	, ,						
(1) Unused commitments for reverse mortgages outstanding that							
held for investment (included in item 1.a. above)		HT72	N/A	1.a.(1)			
b. Credit card lines					3815	0	1.b
Items 1.b.(1) and 1.b.(2) are to be completed semiannually in th	e June a	and December rep	oorts on	ly			
by banks with either \$300 million or more in total assets(1) or \$3				,			
lines(2) (sum of items 1.b.(1) and 1.b.(2) must equal item 1.b).							
(1) Unused consumer credit card lines					J455	N/A	1.b.(1)
(2) Other unused credit card lines					J456	N/A	1.b.(2)
c. Commitments to fund commercial real estate, construction, and la	nd deve	lopment loans:					
(1) Secured by real estate:		·					
(a) 1–4 family residential construction loan commitments					F164	0	1.c.1.a
(b) Commercial real estate, other construction loan, and land							
development loan commitments					F165	0	1.c.1.b
(2) NOT secured by real estate					6550	0	1.c.2
d. Securities underwriting					3817	0	1.d
e. Other unused commitments:							
(1) Commercial and industrial loans					J457	0	1.e.(1)
(2) Loans to financial institutions					J458	0	1.e.(2)
(3) All other unused commitments					J459	0	1.e.(3)
2. Financial standby letters of credit					3819	0	2
Item 2.a is to be completed by banks with \$1 billion or more in total	assets.	(1)					
a. Amount of financial standby letters of credit conveyed to others		. ,	3820	N/A			2.a
3. Performance standby letters of credit					3821	0	3
Item 3.a is to be completed by banks with \$1 billion or more in total		(1)					
a. Amount of performance standby letters of credit conveyed to othe		. ,	3822	N/A			3.a
4. Commercial and similar letters of credit					3411	0	4
5. Not applicable							
6. Securities lent and borrowed:							
a. Securities lent (including customers' securities lent where the cus	tomer is	5					
Indemnified against loss by the reporting bank)		3433	0	6.a.			
b. Securities borrowed					3432	0	6.b.
		(Column A)		(Column B)			
7. Credit derivatives:		old Protection	Purcha	sed Protection			
a. Notional amounts:	RCON	Amount	RCON	Amount			
(1) Credit default swaps	C968	(	C969	0			7.a.(1)
(2) Total return swaps	C970	C	C971	0			7.a.(2)
(3) Credit options	C972	C	C973	0			7.a.(3)
(4) Other credit derivatives	C974	(	C975	0			7.a.(4)

(1) For the \$300 million and \$1 billion asset-size tests for report dates through December 31, 2021, an institution may use the lesser of the total assets reported in its Report of Condition as of December 31, 2019, or June 30, 2020.

(2) The \$300 million credit card lines test is based on the credit card lines reported in the June 30, 2020, Report of Condition.

Legal Title of Bank FDIC Certificate Number: 57404

# Schedule RC-L—Continued

	S	(Column A) old Protection		(Column B) sed Protection			
Dollar Amounts in Thousands	RCON	Amount	RCON	Amount			
7.b. Gross fair values:							
(1) Gross positive fair value	C219	0	C221	0			7.b.(1)
(2) Gross negative fair value	C220	0	C222	0			7.b.(2)
7.c. Notional amounts by regulatory capital treatment:(1)					RCON	Amount	
(1) Positions covered under the Market Risk Rule:							
(a) Sold protection					G401	0	7.c.(1)(a)
(b) Purchased protection					G402	0	7.c.(1)(b)
(2) All other positions:							
(a) Sold protection					G403	0	7.c.(2)(a)
(b) Purchased protection that is recognized as a guarantee for	or regula	atory capital					
purposes	G404	0	7.c.(2)(b)				
(c) Purchased protection that is not recognized as a guarante	gulatory capital						
purposes					G405	0	7.c.(2)(c)

		Remaining Maturity of:						
	(Column A) (Column B)			(Column C)				
Dollar Amounts in Thousands	One Year or		Over One Year		Over Five Years			
		Less	Throug	gh Five Years				
7.d. Notional amounts by remaining maturity:	RCON	Amount	RCON	Amount	RCON	Amount		
(1) Sold credit protection:(2)								
(a) Investment grade	G406	0	G407	0	G408	0	7.d.(1)(a)	
(b) Subinvestment grade	G409	0	G410	0	G411	0	7.d.(1)(b)	
(2) Purchased credit protection:(3)								
(a) Investment grade	G412	0	G413	0	G414	0	7.d.(2)(a)	
(b) Subinvestment grade	G415	0	G416	0	G417	0	7.d.(2)(b)	

					RCON	Amount	
8. No	ot applie	able					
9. Al	other of	off-balance sheet liabilities (exclude derivatives) (itemize and describe each compone	ent				
of	this ite	m over 25 percent of Schedule RC, item 27.a, "Total bank equity capital")			3430	0	9
	a.	Not applicable					
	b.	Commitments to purchase when-issued securities	3434	0			9.b
	с.	Standby letters of credit issued by another party (e.g., a Federal Home					
		Loan Bank) on the bank's behalf	C978	0			9.c
		TEXT					
d.	3555		3555	0			9.d
e.	3556		3556	0			9.e
f.	3557		3557	0			9.f
10. All	other of	ff-balance sheet assets (exclude derivatives) (itemize and describe each component	t				
of	this ite	m over 25 percent of Schedule RC, item 27.a, "Total bank equity capital")			5591	0	10
		TEXT					
	а.	Commitments to sell when-issued securities	3435	0			10.a
b.	5592		5592	0			10.b
с.	5593		5593	0			10.c
d.	5594		5594	0			10.d
e.	5595		5595	0			10.e

(1) Sum of items 7.c.(1)(a) and 7.c.(2)(a), must equal sum of items 7.a.(1) through (4), column A. Sum of items 7.c.(1)(b), 7.c.(2)(b) and 7.c.(2)(c) must equal sum of items 7.a.(1) through (4), column B.

(2) Sum of items 7.d.(1)(a) and (b), columns A through C, must equal sum of items 7.a.(1) through (4), column A.

(3) Sum of items 7.d.(2)(a) and (b), columns A through C, must equal sum of items 7.a.(1) through (4), column B.

# Schedule RC-L—Continued

Dollar Amounts in Thousands	RCON	Amount	
Items 11.a and 11.b are to be completed semiannually in the June and December reports only.			
11. Year-to-date merchant credit card sales volume:			
a. Sales for which the reporting bank is the acquiring bank	C223	N/A	11.a
b. Sales for which the reporting bank is the agent bank with risk	C224	N/A	11.b

Dollar Amounts in Thousands	(Column A)	(Column B)	(Column C)	(Column D)	
	Interest	Foreign	Equity	Commodity	
Derivatives Position Indicators	Rate	Exchange	Derivative	and Other	
	Contracts	Contracts	Contracts	Contracts	
12. Gross amounts (e.g., notional amounts)					
(for each column, sum of items 12.a through	Amount	Amount	Amount	Amount	
12.e must equal sum of items 13 and 14):	RCON 8693	RCON 8694	RCON 8695	RCON 8696	
a. Futures contracts	0	0	0	0	12.a
	RCON 8697	RCON 8698	RCON 8699	RCON 8700	
b. Forward contracts	0	0	0	0	12.b
c. Exchange-traded option contracts:	RCON 8701	RCON 8702	RCON 8703	RCON 8704	
(1) Written options	0	0	0	0	12.c.1
	RCON 8705	RCON 8706	RCON 8707	RCON 8708	
(2) Purchased options	0	0	0	0	12.c.2
d. Over-the-counter option contracts:	RCON 8709	RCON 8710	RCON 8711	RCON 8712	
(1) Written options	0	0	0	0	12.d.1
	RCON 8713	RCON 8714	RCON 8715	RCON 8716	
(2) Purchased options	0	0	0	0	12.d.2
	RCON 3450	RCON 3826	RCON 8719	RCON 8720	
e. Swaps	0	0	0	0	12.e
13. Total gross notional amount of	RCON A126	RCON A127	RCON 8723	RCON 8724	
derivative contracts held for trading	0	0	0	0	13
14. Total gross notional amount of					
derivative contracts held for	RCON 8725	RCON 8726	RCON 8727	RCON 8728	
purposes other than trading	0	0	0	0	14
a. Interest rate swaps where the bank	RCON A589				
has agreed to pay a fixed rate	0				14.a

# Schedule RC-L—Continued

Dollar Amounts in Thousands		(Column A)		(Column B)		(Column C)		(Column D)	
		Interest		Foreign		Equity		Commodity	
Derivatives Position Indicators		Rate		Exchange		Derivative		and Other	
		Contracts		Contracts		Contracts		Contracts	
15. Gross fair values of derivative contracts:		Amount		Amount		Amount		Amount	
a. Contracts held for trading:		RCON 8733		RCON 8734		RCON 8735		RCON 8736	
(1) Gross positive fair value		0		(	D	0		0	15.a.1
		RCON 8737		RCON 8738		RCON 8739		RCON 8740	
(2) Gross negative fair value		0		(	D	0		0	15.a.2
b. Contracts held for purposes other					_				
than trading:		RCON 8741		RCON 8742		RCON 8743		RCON 8744	
(1) Gross positive fair value		0		(	D	0		0	15.b.1
		RCON 8745		RCON 8746		RCON 8747		RCON 8748	
(2) Gross negative fair value		0			0	0		0	15.b.2
	(	Column A)	(()	olumns B - D)	1	(Column E)			
		Banks		t applicable	Corpor	ations and All			
		and	110	e applicable	· ·	Counterparties			
	500	curities Firms				counterparties			
Dollar Amounts in Thousands	RCON	Amount			RCON	Amount			
Item 16 is to be completed only by									
banks with total assets of \$10 billion									
or more.(1)									
16. Over-the-counter derivatives:					_				
a. Net current credit exposure	G418	N/A			G422	N/A	16.a		
b. Fair value of collateral:									
(1) Cash - U.S. dollar	G423	N/A			G427	N/A	16.b(	(1)	
(2) Cash - Other currencies	G428	N/A			G432	N/A	16.b(	(2)	
(3) U.S. Treasury securities	G433	N/A			G437	N/A	16.b(	(3)	
(4) through (6) Not Applicable									
(7) All other collateral	G453	N/A			G457	N/A	16.b(	(7)	
(8) Total fair value of collateral									
(sum of items									
16.b.(1) through (7))	G458	N/A			G462	N/A	16.b(	(8)	

(1) For the \$10 billion asset-size test for report dates through December 31, 2021, an institution may use the lesser of the total assets reported in its Report of Condition as of December 31, 2019, or June 30, 2020.

Legal Title of Bank FDIC Certificate Number: 57404

## Schedule RC-M—Memoranda

Dollar Amounts in Thousands	RCON Ar	nount
1. Extensions of credit by the reporting bank to its executive officers, directors, principal		
shareholders, and their related interests as of the report date:		
a. Aggregate amount of all extensions of credit to all executive officers, directors, principal		
shareholders, and their related interests	6164	0 1.a
b. Number of executive officers, directors, and principal shareholders to whom the amount of		
all extensions of credit by the reporting bank (including extensions of credit to		
related interests) equals or exceeds the lesser of \$500,000 or 5 percent RCON Number		
of total capital as defined for this purpose in agency regulations6165	0	1.b
2. Intangible assets:		
a. Mortgage servicing assets	3164	0 2.a
(1) Estimated fair value of mortgage servicing assets A590	0	2.a.1
b. Goodwill	3163	98 2.b
c. All other intangible assets	JF76	0 2.c
d. Total (sum of items 2.a, 2.b, and 2.c) (must equal Schedule RC, item 10)	2143	<b>98</b> 2.d
3. Other real estate owned:		
a. Construction, land development, and other land	5508	0 3.a
b. Farmland	5509	0 3.b
c. 1-4 family residential properties	5510	0 3.c
d. Multifamily (5 or more) residential properties	5511	0 3.d
e. Nonfarm nonresidential properties	5512	0 3.e
f. Total (sum of items 3.a through 3.e) (must equal Schedule RC, item 7)	2150	<b>0</b> 3.f
4. Cost of equity securities with readily determinable fair values not held for trading		
(the fair value of which is reported in Schedule RC, item 2.c)(1)	JA29	4
5. Other borrowed money:		
a. Federal Home Loan Bank advances:		
(1) Advances with a remaining maturity or next repricing date of:(2)		
(a) One year or less	F055	0 5.a.1.a
(b) Over one year through three years	F056	0 5.a.1.b
(c) Over three years through five years	F057	0 5.a.1.c
(d) Over five years	F058	0 5.a.1.d
(2) Advances with a REMAINING MATURITY of one year or less (included in item		
5.a.(1)(a) above)(3)	2651	0 5.a.2
(3) Structured advances (included in items 5.a.(1)(a)-(d) above)	F059	0 5.a.3
b. Other borrowings:		
(1) Other borrowings with a remaining maturity or next repricing date of:(4)		
(a) One year or less	F060	0 5.b.1.a
(b) Over one year through three years	F061	0 5.b.1.b
(c) Over three years through five years	F062	0 5.b.1.c
(d) Over five years	F063	0 5.b.1.d
(2) Other borrowings with a REMAINING MATURITY of one year or less (included in		
item 5.b.(1)(a) above(5)	B571	0 5.b.2
c. Total (sum of items 5.a.(1)(a)-(d) and items 5.b.(1)(a)-(d)) (must equal Schedule RC, item 16)	3190	<b>0</b> 5.c

<sup>(1)</sup> Item 4 is to be completed only by insured state banks that have been approved by the FDIC to hold grandfathered equity investments. See instructions for this item and the Glossary entry for "Securities Activities" for further detail on accounting for investments in equity securities.

<sup>(2)</sup> Report fixed-rate advances by remaining maturity and floating-rate advances by next repricing date.

<sup>(3)</sup> Report both fixed- and floating-rate advances by remaining maturity. Exclude floating-rate advances with a next repricing date of one year or less that have a remaining maturity of over one year.

<sup>(4)</sup> Report fixed-rate other borrowings by remaining maturity and floating-rate other borrowings by next repricing date.

<sup>(5)</sup> Report both fixed and floating-rate other borrowings by remaining maturity. Exclude floating-rate other borrowings with a next repricing date of one year or less that have a remaining maturity of over one year.

Legal Title of Bank FDIC Certificate Number: 57404

## Schedule RC-M—Continued

Dollar Amounts in Thousands RCON	YES / NO	
6. Does the reporting bank sell private label or third party mutual funds and annuities?B569	NO	6
RCON	Amount	
7. Assets under the reporting bank's management in proprietary mutual funds and annuitiesB570	263,896	7
8. Internet web site addresses and physical office trade names:		
a. Uniform Resource Locator (URL) of the reporting institution's primary Internet web site (home page), if any (Example: w	vw.examplebank	com)
TEXT 4087 http://www.provtrust.com		8.a
b. URLs of all other public-facing Internet websites that the reporting institution uses to accept or solicit		
deposit from the public, if any (Example: www.examplebank.biz):(1)		
(1) TE01 N528	ן	8.b.1
TE02	, 1	8.b.2
(	<u> </u>	
(3) TE03 N528		8.b.3
(4) TE04 N528	]	8.b.4
(5) TEO5 (5) (5) (5) (5) (5) (5) (5) (5) (5) (5	ו	8.b.5
TEOG	, 1	0 6 6
(*)	<u> </u>	8.b.6
(7) TE07 N528		8.b.7
(8) TE08 N528	]	8.b.8
TE09	1	8.b.9
(*)	<u> </u>	
(10) TE10 N528		8.b.1
c. Trade names other than the reporting institution's legal title used to identify one or more of the institution's physical offices at which deposits are accepted or solicited from the public, if any:		
	-	
(1) TE01 N529		8.c.1
(2) TEO2 N529	]	8.c.2
TE03 N529	]	8.c.3
(3) N529 TE04 (4) N529	<u>,                                     </u>	
		8.c.4
(5) TE05 N529	]	8.c.5
(6) TE06 (N529)	ן	8.c.6
Item 9 is to be completed annually in the December report only.	,	
9. Do any of the bank's Internet web sites have transactional capability, i.e., allow the RCON	YES / NO	
bank's customers to execute transactions on their accounts through the web site? 4088	N/A	9
10. Secured liabilities:	Amount	
a. Amount of "Federal funds purchased" that are secured (included in Schedule RC, item 14.a) F064	0	10.a 10.b
		10.0
11. Does the bank act as trustee or custodian for Individual Retirement Accounts, Health       RCON         Savings Accounts, and other similar accounts?       G463	YES / NO YES	11
12. Does the bank provide custody, safekeeping, or other services involving the acceptance of		
orders for the sale or purchase of securities? G464	NO	12

(1) Report only highest level URLs (for example, report www.examplebank.biz, but do not also report www.examplebank.biz/checking). Report each top level domain name used (for example, report both www.examplebank.biz and www.examplebank.net).

Legal Title of Bank FDIC Certificate Number: 57404

# Schedule RC-M—Continued

Dollar Amounts in Thousands	RCON	Amount	
13. Assets covered by loss-sharing agreements with the FDIC:			
a. Loans and leases (included in Schedule RC, items 4.a and 4.b):			
(1) Loans secured by real estate:			
(a) Construction , land development, and other land loans:			
(1) 1-4 family residential construction loans	K169	0	13.a.(1)(a)(1)
(2) Other construction loans and all land development and other land loans	K170	0	13.a.(1)(a)(2)
(b) Secured by farmland	K171	0	13.a.(1)(b)
(c) Secured by 1-4 family residential properties:			
(1) Revolving, open-end loans secured by 1-4 family residential properties and			
extended under lines of credit	K172	0	13.a(1)(c)(1)
(2) Closed-end loans secured by 1-4 family residential properties:			
(a) Secured by first liens	K173	0	13.a.(1)(c)(2)(a)
(b) Secured by junior liens	K174	0	13.a.(1)(c)(2)(b)
(d) Secured by multifamily(5 or more) residential properties	K175	0	13.a.(1)(d)
(e) Secured by nonfarm nonresidential properties:			
(1) Loans secured by owner-occupied nonfarm nonresidential properties	K176	0	13.a.(1)(e)(1)
(2) Loans secured by other nonfarm nonresidential properties	K177	0	13.a.(1)(e)(2)
(2) through (4) Not applicable			
(5) All other loans and all leases	K183	0	13.a.(5)
b. Other real estate owned (included in Schedule RC, item 7):			
(1) Construction, land development, and other land	K187	0	13.b.(1)
(2) Farmland	K188	0	13.b.(2)
(3) 1-4 family residential properties	K189	0	13.b.(3)
(4) Multifamily (5 or more) residential properties	K190	0	13.b.(4)
(5) Nonfarm nonresidential properties	K191	0	13.b.(5)
(6) Not applicable			
(7) Portion of covered other real estate owned included in items 13.b.(1) through (5)			
above that is protected by FDIC loss-sharing agreements	K192	0	13.b.(7)
c. Debt securities (included in Schdule RC. items 2.a and 2.b)	J461	0	13.c
d. Other assets (exclude FDIC loss-sharing indemnification assets)	J462	0	13.d
Items 14.a and 14.b are to be completed annually in the December report only.			
14. Captive insurance and reinsurance subsidiaries:			
a. Total assets of captive insurance subsidiaries(1)	K193	N/A	14.a
b. Total assets of captive reinsurance subsidiaries(1)	K194	N/A	14.b
Item 15 is to be completed by institutions that are required or have elected to be			
treated as a Qualified Thrift Lender.			
15. Qualified Thrift Lender (QTL) test:			
a. Does the institution use the Home Owners' Loan Act (HOLA) QTL test or the Internal Revenue Service		-	
Domestic Building and Loan Association (IRS DBLA) test to determine its QTL compliance? (for the HOLA	RCON	Number	
QTL test, enter 1; for the IRS DBLA test, enter 2)	L133	N/A	15.a
b. Has the institution been in compliance with the HOLA QTL test as of each month end during the quarter		YES / NO	
or the IRS DBLA test for its most recent taxable year, as applicable?	L135	N/A	15.b

(1) Report total assets before eliminating intercompany transactions between the consolidated insurance or reinsurance subsidiary and other offices or consolidated subsidiaries of the reporting bank.

Legal Title of Bank FDIC Certificate Number: 57404

## Schedule RC-M—Continued

Dollar Amounts in Thousands	RCON	Number	
Item 16.a and, if appropriate, items 16.b.(1) through 16.b.(3) are to be completed			
annually in the December report only.			
16. International remittance transfers offered to consumers:(1)			
(a) Estimated number of international remittance transfers provided by your			
institution during the calendar year ending on the report date	N523	N/A	16.a
Items 16.b.(1) through 16.b.(3) are to be completed by institutions that reported 501 or			
more international remittance transfers in item 16.a in either or both of the current report			
or the most recent prior report in which item 16.a was required to be completed.(2)			
(b) Estimated dollar value of remittance transfers provided by your institution and usage			
of regulatory exceptions during the calendar year ending on the report date:		Amount	
(1) Estimated dollar value of international remittance transfers	N524	N/A	16.b.1
(2) Estimated number of international remittance transfers for which your institution		Number	
applied the permanent exchange rate exception	MM07	N/A	16.b.2
(3) Estimated number of international remittance transfers for which your institution			
applied the permanent covered third- party fee exception	MQ52	N/A	16.b.3
17. U.S. Small Business Administration Paycheck Protection Program(PPP) loans(3)			
and the Federal Reserve PPP Liquidity Facility(PPPLF):		Number	
a. Number of PPP loans outstanding	LG26	0	17.a
		Amount	
b. Outstanding balance of PPP loans	LG27	0	17.b
c. Outstanding balance of PPP loans pledged to the PPPLF	LG28	0	17.c
d. Outstanding balance of borrowings from Federal Reserve Banks under the			
PPPLF with a remaining maturity of:			
(1) One year or less	LL59	0	
(2) More than one year	LL60	0	17.d.2
e. Quarterly average amount of PPP loans pledged to the PPPLF and excluded from "Total			
assets for the leverage ratio" reported in Schedule RC-R, Part I, item 30	LL57	0	17.e
18. Money Market Mutual Fund Liquidity Facility (MMLF):			
a. Outstanding balance of assets purchased under the MMLF	LL61	0	18.a
b. Quarterly average amount of assets purchased under the MMLF and excluded from "Total			101
assets for the leverage ratio" reported in Schedule RC-R, Part I, item 30	LL58	0	18.b

(1) Report information about international electronic transfers of funds offered to consumers in the United States that: (a) are "remittance transfers" as defined by subpart B of Regulation E (12 CFR § 1005.30(e)), or

(b) would qualify as "remittance transfers" under subpart B of Regulation E (12 CFR § 1005.30(e)) but are excluded from that definition only because the provider is not providing those transfers in the normal course of its business. See 12 CFR § 1005.30(f). For purposes of this item 16, such transfers are referred to as international remittance transfers.

Exclude transfers sent by your institution as a correspondent bank for other providers. Report information only about transfers for which the reporting institution is the provider.

- (2) For the December 31, 2021, report date, your institution should complete Schedule RC-M, items 16.b.(1) through 16.b.(3), only if it reports 501 or more international remittance transfers in Schedule RC-M, item 16.a, in the December 31, 2021, Call Report or if it reported a combined total of 501 or more international remittance transfers in Schedule RC-M, item 16.d.(1), in the June 30 and December 31, 2020, Call Reports.
- (3) Paycheck Protection Program (PPP) covered loans as defined in sections 7(a)(36) and 7(a)(37) of the Small Business Act(15 U.S.C. 636(a)(36) and (37)).

Legal Title of Bank FDIC Certificate Number: 57404

## Schedule RC-N—Past Due and Nonaccrual Loans, Leases, and Other Assets

	30	(Column A)(Column B)Past duePast due 9030 through 89days or moredays and stilland stillaccruingaccruing		(Column C) Nonaccrual			
Dollar Amounts in Thousands	RCON	Amount	RCON	Amount	RCON	Amount	
1. Loans secured by real estate:							
a. Construction, land development, and other land loans:							
(1) 1-4 family residential construction loans	F172	0	F174	(	F176	0	1.a.(1)
(2) Other construction loans and all land							
development and other land loans	F173	0	F175	(	F177	0	1.a.(2)
b. Secured by farmland	3493	0	3494	(	3495	0	1.b
c. Secured by 1-4 family residential properties:							
(1) Revolving, open-end loans secured by							
1-4 family residential properties and							
extended under lines of credit	5398	0	5399	(	5400	0	1.c.(1)
(2) Closed-end loans secured by 1-4 family							
residential properties:							
(a) Secured by first liens	C236	0			C229	0	1.c.(2)(a)
(b) Secured by junior liens	C238	0	C239	(	C230	0	1.c.(2)(b)
d. Secured by multifamily (5 or more) residential							
properties	3499	0	3500	(	3501	0	1.d
e. Secured by nonfarm nonresidential properties:							
(1) Loans secured by owner-occupied nonfarm							
nonresidential properties	F178	0	F180	(	F182	0	1.e(1)
(2) Loans secured by other nonfarm							
nonresidential properties	F179	0	F181	(	F183	0	1.e(2)
2. Loans to depository institutions and							
acceptances of other banks	B834	0	B835	(	B836	0	2
3. Not applicable							
4. Commercial and industrial loans	1606	0	1607	(	1608	0	4
5. Loans to individuals for household, family,							
and other personal expenditures:		-					_
a. Credit cards	B575		B576		B577	0	5.a
b. Automobile loans	K213	0	K214	(	K215	0	5.b
c. Other (includes revolving credit plans other		-					_
than credit cards and other consumer loans)	K216	0	K217	(	K218	0	5.c
6. Not applicable		-					_
7. All other loans(1)	5459	0			5461	0	7
8. Lease financing receivables	1226	0			1228	0	8
9. Total loans and leases (sum of items 1 through 8)	1406	0	1407		1403	0	9
10. Debt securities and other assets (exclude other	0.505	_	2564		0505		10
real estate owned and other repossessed assets)	3505	0	3506	(	3507	0	10

(1) Includes past due and nonaccrual "Loans to finance agricultural productions and other loans to farmers," "Obligations (other than securities and leases) of states and political subdivisions in the U.S.," and "Loans to nondepository financial institutions and other loans."

## Schedule RC-N—Continued

Amounts reported by loan and lease category in Schedule RC-N, items 1 through 8, include guaranteed and unguaranteed portions of past due and nonaccrual loans and leases. Report in items 11 and 12 below certain guaranteed loans and leases that have already been included in the amounts reported in items 1 through 8.

	(Column A) Past due 30 through 89 days and still		(Column B) Past due 90 days or more and still		(Column C) Nonaccrual		
Dollar Amounts in Thousands	RCON	accruing Amount	RCON	accruing Amount	RCON	Amount	
11. Loans and leases reported in items 1 through 8 above							
that are wholly or partially guaranteed by the U.S.							
Government, excluding loans and leases covered by				-			
loss-sharing agreements with the FDIC	K036	C	) K037	0	K038	0	11
a. Guaranteed portion of loans and leases included in				I			
item 11 above, excluding rebooked "GNMA loans"	K039	0	) K040	0	K041	0	11.a
b. Rebooked "GNMA loans" that have been							
repurchased or are eligible for repurchase included				1			
in item 11 above	K042	0	) K043	0	K044	0	11.b
12. Loans and leases reported in items 1 through 8 above							
that are covered by loss-sharing agreements with the							
FDIC:							
a. Loans secured by real estate:							
(1) Construction, land development, and other							
land loans:							
(a) 1-4 family residential construction loans	K045	0	) K046	0	K047	0	12.a.(1)(a)
(b) Other construction loans and all land				1			
development and other land loans	K048		) K049		K050	0	12.a.(1)(b)
(2) Secured by farmland	K051	0	) K052	C	K053	0	12.a.2
(3) Secured by 1-4 family residential properties							
(a) Revolving, open-end loans secured by							
1-4 family residential properties and extended				1			
under lines of credit	K054	0	) K055	C	K056	0	12.a.(3)(a)
(b) Closed-end loans secured by 1-4 family							
residential properties:				1			
(1) Secured by first liens	K057		) K058		K059	0	12.a.(3)(b)(1)
(2) Secured by junior liens	K060	0	) K061	0	K062	0	12.a.(3)(b)(2)
(4) Secured by multifamily (5 or more) residential				1			
properties	K063	0	) K064	0	K065	0	12.a.(4)
(5) Secured by nonfarm nonresidential							
properties:							
(a) Loans secured by owner-occupied							
nonfarm nonresidential properties	K066	0	) K067	C	K068	0	12.a.(5)(a)
(b) Loans secured by other nonfarm				1			
nonresidential properties	K069	0	K070	0	K071	0	12.a.(5)(b)
b. through d. Not applicable				r		-	
e. All other loans and all leases	K087	0	) K088	0	K089	0	12.e
f. Portion of covered loans and leases included in							
items 12.a through 12.e above that is protected by							
FDIC loss-sharing agreements	K102	C	K103	0	K104	0	12.f

# Schedule RC-N—Continued

		(Column A)		(Column B)		(Column C)	
Memoranda		Past due	F	Past due 90		Nonaccrual	
	30	through 89	d	ays or more			
	da	ays and still		and still			
		accruing		accruing			
Dollar Amounts in Thousands	RCON	Amount	RCON	Amount	RCON	Amount	
1. Loans restructured in troubled debt							
restructurings included in Schedule RC-N,							
items 1 through 7, above (and not reported in							
Schedule RC-C, Part I, Memorandum item 1):							
a. Construction, land development, and other							
land loans:							
(1) 1-4 family residential construction loans	K105	0	K106	0	K107	0	M.1.a.(1)
(2) Other construction loans and all land							
development and other land loans	K108	0	K109	0	K110	0	M.1.a.(2)
b. Loans secured by 1-4 family residential properties	F661	0	F662	0	F663	0	M.1.b
c. Secured by multifamily (5 or more)							
residential properties	K111	0	K112	0	K113	0	M.1.c
d. Secured by nonfarm nonresidential properties:							
(1) Loans secured by owner-occupied nonfarm							
nonresidential properties	K114	0	K115	0	K116	0	M.1.d.(1)
(2) Loans secured by other nonfarm nonresidential							
properties	K117	0	K118	0	K119	0	M.1.d.(2)
e. Commercial and industrial loans	K257	0	K258	0	K259	0	M.1.e
Memorandum items 1.e.(1) and (2) are to be							
completed by banks with \$300 millon or							
more in total assets. (sum of Memorandum							
items 1.e.(1) and (2) must equal							
Memorandum item 1.e):(1)							
(1) To U.S. addressees (domicile)	K120	N/A	K121		K122	N/A	M.1.e.(1)
(2) To non-U.S. addressees (domicile)	K123	N/A	K124	N/A	K125	N/A	M.1.e.(2)
f. All other loans (Include loans to individuals for							
household, family, and other personal expenditures)	K126	0	K127	0	K128	0	M.1.f
Itemize loan categories included in Memorandum item 1.f,							
above that exceed 10 percent of total loans restructured in							
troubled debt restructurings that are past due 30 days or							
more or in nonaccrual status (sum of Memorandum items 1.a							
through 1.e plus 1.f, columns A through C):							
(1) Loans secured by farmland	K130	0	K131	0	K132	0	M.1.f.(1)
(2) and (3) Not applicable			-	·~	-		
(2) and $(3)$ Not applicable							

(1) For the \$300 million asset-size test for report dates through December 31, 2021, an institution may use the lesser of the total assets reported in its Report of Condition as of December 31, 2019, or June 30, 2020.

## Schedule RC-N—Continued

	(	Column A)		(Column B)		(Column C)	
Memoranda—Continued		Past due	P	Past due 90	Nonaccrual		
	30 through 89 days or more						
	da	ays and still		and still			
		accruing		accruing			
Dollar Amounts in Thousands	RCON	Amount	RCON	Amount	RCON	Amount	
1. f. (4) Loans to individuals for household, family, and							
other personal expenditures:							
(a) Credit cards	K274	0	K275	0	K276	0	M.1.f.(4)(a)
(b) Automobile loans	K277	0	K278	0	K279	0	M.1.f.(4)(b)
(c) Other (includes revolving credit plans							
other than credit cards and other							
consumer loans)	K280	0	K281	0	K282	0	M.1.f.(4)(c)
Memorandum item 1.f.(5) is to be completed by:(1)							
- Banks with \$300 million or more in total assets							
- Banks with less than \$300 million in total assets							
that have loans to finance agricultural production							
and other loans to farmers (Schedule RC-C, part 1,							
item 3) exceeding 5 percent of total loans							
(5) Loans to finance agricultural production and							
other loans to farmers included in Schedule							
RC-N, Memorandum item 1.f, above	K138	N/A	K139	N/A	K140	N/A	M.1.f.(5)
1. g. Total loans restructured in troubled debt							
restructurings included in Schedule RC-N, items 1							
through 7, above (sum of Memorandum					1		
items 1.a.(1) through 1.e plus 1.f)(2)	HK26	0	HK27	0	HK28	0	M.1.g.
2. Loans to finance commercial real estate,							
construction, and land development activities							
(not secured by real estate)							
included in Schedule RC-N, items 4 and 7, above	6558	0	6559	0	6560	0	M.2
3. Memorandum items 3.a through 3.d are to be completed							
by banks with \$300 million or more in total assets:(1)							
a. Loans secured by real estate to non-U.S. addressees				r		-	
(domicile) (included in Schedule RC-N, item 1, above)	1248	N/A	1249	N/A	1250	N/A	M.3.a
b. Loans to and acceptances of foreign banks							
(included in Schedule RC-N, item 2, above)	5380	N/A	5381	N/A	5382	N/A	M.3.b
c. Commercial and industrial loans to non-U.S.							
addressees (domicile) (included in				l de la companya de la			
Schedule RC-N, item 4, above)	1254	N/A	1255	N/A	1256	N/A	M.3.c

- (1) For the \$300 million asset-size test for report dates through December 31, 2021, an institution may use the lesser of the total assets reported in its Report of Condition as of December 31, 2019, or June 30, 2020. If the total assets reported as of one of these two report dates are less than \$300 million, the same report date should be used for the 5 percent of total loans test. If the total assets reported for both of these two report dates are less than \$300 million, the 5 percent of total loans test should be based on the total loans reported in the Report of Condition as of June 30, 2020.
   (2) Solution assets are assets and the total loans reported in the Report of Condition as of June 30, 2020.
- (2) Exclude amounts reported in Memorandum items 1.e.(1), 1.e.(2), and 1.f.(1) through 1.f.(5) when calculating the total in Memorandum item 1.g.

## Schedule RC-N—Continued

Memoranda—Continued	(Column A) Past due 30 through 89 days and still accruing		(Column B) Past due 90 days or more and still accruing		ast due 90 Nonaccrual ys or more and still		
Dollar Amounts in Thousands	RCON	Amount	RCON	Amount	RCON	Amount	
3.d. Leases to individuals for household, family, and other personal expenditures (included in Schedule RC-N, item 8, above)	F166	N/A	F167	N/A	F168	N/A	M.3.d
<ul> <li>Memorandum item 4 is to be completed by:(1)</li> <li>banks with \$300 million or more in total assets</li> <li>banks with less than \$300 million in total assets that have loans to finance agricultural production and other loans to farmers (Schedule RC-C, Part I, item 3) exceeding 5 percent of total loans:</li> </ul>							
4. Loans to finance agricultural production and other loans to	1594	NI/A	1597	N/A	1583	N/A	M.4
farmers (included in Schedule RC-N, item 7, above) 5. Loans and leases held for sale (included Schedule RC-N,	1551	N/7	1357		1505	11/7	
items 1 through 8, above)	C240	0	C241	0	C226	0	M.5
<ul> <li>6. Not applicable</li> <li><i>Memorandum items 7, 8, 9.a, and 9.b are to be completed semiannu in the June and December reports only.</i></li> <li>7. Additions to nonaccrual assets during the previous six months</li> </ul>					RCON C410 C411	Amount N/A N/A	M.7 M.8
8. Nonaccrual assets sold during the previous six months					C411	IN/A	11.0
	30	(Column A) Past due through 89 ays and still accruing	F	(Column B) Past due 90 ays or more and still accruing		(Column C) Nonaccrual	
Dollar Amounts in Thousands	RCON	Amount	RCON	Amount	RCON	Amount	
<ol> <li>Purchased credit-impaired loans accounted for in accordance with FASB ASC 310-30 (former AICPA Statement of Position 03-3):(2)</li> </ol>							
a. Outstanding balance	L183	N/A	L184	N/A	L185	N/A	M.9.a
b. Amount included in Schedule		• • • •					MOL
RC-N, items 1 through 7, above	L186	N/A	L187	N/A	L188	N/A	M.9.b

(1) For the \$300 million asset-size test for report dates through December 31, 2021, an institution may use the lesser of the total assets reported in its Report of Condition as of December 31, 2019, or June 30, 2020. If the total assets reported as of one of these two report dates are less than \$300 million, the same report date should be used for the 5 percent of total loans test. If the total assets reported for both of these two report dates are less than \$300 million, the 5 percent of total loans test should be based on the total loans reported in the Report of Condition as of June 30, 2020.

(2) Memorandum items 9.a and 9.b should be completed only by institutions that have not yet adopted ASU 2016-13.

Legal Title of Bank FDIC Certificate Number: 57404

## Schedule RC-O—Other Data for Deposit Insurance Assessments

All FDIC-insured depository institutions must complete items 1 and 2, 4 through 9, 10, and 11, Memorandum item 1, and, if applicable, item 9.a, Memorandum items 2, 3, and 5 through 18 each quarter. Unless otherwise indicated, complete items 1 through 11 and Memorandum items 1 through 3 on an"unconsolidated single FDIC certificate number basis" (see instructions) and complete Memorandum items 5 through 18 on a fully consolidated basis.

Dollar Amounts in Thousands	RCON	Amount	
1. Total deposit liabilities before exclusions (gross) as defined in Section 3(I) of the Federal			
Deposit Insurance Act and FDIC regulations	F236	N/A	1
2. Total allowable exclusions, including interest accrued and unpaid on allowable exclusions	F237	N/A	2
3. Not applicable			
4. Average consolidated total assets for the calendar quarter	K652	N/A	4
a. Averaging method used (for daily averaging, enter 1, for weekly Number			
averaging, enter 2)K653	N/A		4.a
		Amount	
5. Average tangible equity for the calendar quarter(1)	K654	N/A	5
6. Holdings of long-term unsecured debt issued by other FDIC-insured depository institutions	K655	N/A	6
7. Unsecured "Other borrowings" with a remaining maturity of (sum of items 7.a through 7.d			
must be less than or equal to Schedule RC-M, items 5.b.(1)(a)-(d) minus item 10.b):			
a. One year or less	G465	N/A	7.a
b. Over one year through three years	G466	N/A	7.b
c. Over three years through five years	G467	N/A	7.c
d. Over five years	G468	N/A	7.d
8. Subordinated notes and debentures with a remaining maturity of (sum of items 8.a through			
8.d must equal Schedule RC, item 19):			
a. One year or less	G469	N/A	8.a
b. Over one year through three years	G470	N/A	8.b
c. Over three years through five years	G471	N/A	8.c
d. Over five years	G472	N/A	8.d
9. Brokered reciprocal deposits (included in Schedule RC-E, Memorandum item 1.b)	G803	N/A	9
Item 9.a is to be completed on a fully consolidated basis by all institutions that own another			
insured depository institution.			
a. Fully consolidated brokered reciprocal deposits	L190	N/A	9.a
10. Banker's bank certification:			
Does the reporting institution meet both the statutory definition of a banker's bank and the		YES / NO	
business conduct test set forth in FDIC regulations?	K656	N/A	10
If the answer to item 10 is "YES," complete items 10.a and 10.b.		Amount	
a. Banker's bank deduction	K657	N/A	10.a
b. Banker's bank deduction limit	K658	N/A	10.b
11. Custodial bank certification:		-	
Does the reporting institution meet the definition of a custodial bank set forth in FDIC		YES / NO	
regulations?	K659	N/A	11
If the answer to item 11 is "YES," complete items 11.a and 11.b(2).		Amount	
a. Custodial bank deduction	K660	N/A	11.a
b. Custodial bank deduction limit	K661	N/A	11.b

(1) See instructions for averaging methods. For deposit insurance assessment purposes, tangible equity is defined as Tier 1 capital as set forth in the banking agencies' regulatory capital standards and reported in Schedule RC-R, Part I, item 26, except as described in the instructions.

(2) If the amount reported in item 11.b is zero, item 11.a may be left blank.

## Schedule RC-O—Continued

#### Memoranda

Dollar Amou	RCON	Amount			
1. Total deposit liabilities of the bank, including related interest accrued and unpaid, less allo					
exclusions, including related interest accrued and unpaid (sum of Memorandum items 1.a	.(1),				
1.b.(1), 1.c.(1), and 1.d.(1) must equal Schedule RC-O, item 1 less item 2):					
a. Deposit accounts (excluding retirement accounts) of \$250,000 or less:(1)					
(1) Amount of deposit accounts (excluding retirement accounts) of \$250,000 or less			F049	N/A	M.1.a.(1)
(2) Number of deposit accounts (excluding retirement accounts)	RCON	Number			
of \$250,000 or less	F050	N/A			M.1.a.(2)
b. Deposit accounts (excluding retirement accounts) of more than \$250,000:(1)					
(1) Amount of deposit accounts (excluding retirement accounts) of more than \$250,00			F051	N/A	M.1.b.(1)
(2) Number of deposit accounts (excluding retirement accounts)	RCON	Number			
of more than \$250,000	F052	N/A			M.1.b.(2)
c. Retirement deposit accounts of \$250,000 or less:(1)					
(1) Amount of retirement deposit accounts of \$250,000 or less			F045	N/A	M.1.c.(1)
	RCON	Number			
(2) Number of retirement deposit accounts of \$250,000 or less	F046	N/A			M.1.c.(2)
d. Retirement deposit accounts of more than \$250,000:(1)					
(1) Amount of retirement deposit accounts of more than \$250,000			F047	N/A	M.1.d.(1)
	RCON	Number			
(2) Number of retirement deposit accounts of more than \$250,000	F048	N/A			M.1.d.(2)
Memorandum item 2 is to be completed by banks with \$1 billion or more in total assets.(2)					
2. Estimated amount of uninsured deposits including related interest accrued and unpaid					
(see instructions):(3)			5597	N/A	M.2
3. Has the reporting institution been consolidated with a parent bank or savings association					
in that parent bank's or parent savings association's Call Report?					
If so, report the legal title and FDIC Certificate Number of the parent bank or parent savir	ngs				
association:					
TEXT			RCON	FDIC Cert No.	
A545			A545	N/A	M.3
4 Natapplicable					

4. Not applicable

(1) The dollar amounts used as the basis for reporting in Memorandum items 1.a through 1.d reflect the deposit insurance limits in effect on the report date.

(2) For the \$1 billion asset-size test for report dates through December 31, 2021, an institution may use the lesser of the total assets reported in its Report of Condition as of December 31, 2019, or June 30, 2020.

(3) Uninsured deposits should be estimated based on the deposit insurance limits set forth in Memorandum items 1.a through 1.d.

Legal Title of Bank FDIC Certificate Number: 57404

## Schedule RC-O—Continued

Amounts reported in Memorandum items 6 through 9, 14, and 15 will not be made available to the public on an individual institution basis.

## Memoranda—Continued

Dollar Amounts in Thousands	RCON A	Amount	
Memorandum items 5 through 12 are to be completed by "large institutions" and "highly			
complex institutions" as defined in FDIC regulations.			
5. Applicable portion of the CECL transitional amount or modified CECL transitional amount			
that has been added to retained earnings for regulatory capital purposes as of the current			
report date and is attributable to loans and leases held for investment	MW53	N/A	M.5
6. Criticized and classified items:			
a. Special mention	K663	N/A	M.6.a
b. Substandard	K664	N/A	M.6.b
c. Doubtful	K665	N/A	M.6.c
d. Loss	K666	N/A	M.6.d
7. "Nontraditional 1–4 family residential mortgage loans" as defined for assessment purposes			
only in FDIC regulations:			
a. Nontraditional 1-4 family residential mortgage loans	N025	N/A	M.7.a
b. Securitizations of nontraditional 1-4 family residential mortgage loans	N026	N/A	M.7.b
8. "Higher-risk consumer loans" as defined for assessment purposes only in FDIC regulations:			
a. Higher-risk consumer loans	N027	N/A	M.8.a
b. Securitizations of higher-risk consumer loans	N028	N/A	M.8.b
9. "Higher-risk commercial and industrial loans and securities" as defined			
for assessment purposes only in FDIC regulations:			
a. Higher-risk commercial and industrial loans and securities	N029	N/A	M.9.a
b. Securitizations of higher-risk commercial and industrial loans and securities	N030	N/A	M.9.b
10. Commitments to fund construction, land development, and other land loans secured by			
real estate :			
a. Total unfunded commitments	K676	N/A	M.10.a
b. Portion of unfunded commitments guaranteed or insured by the U.S. government			
(including the FDIC)	K677	N/A	M.10.b
11. Amount of other real estate owned recoverable from the U.S. government under guarantee			
or insurance provisions (excluding FDIC loss-sharing agreements)	K669	N/A	M.11
12. Nonbrokered time deposits of more than \$250,000 in domestic offices (included in Schedule RC-E, Part I,			
Memorandum item 2.d)	K678	N/A	M.12
Memorandum item 13.a is to be completed by "large institutions" and "highly complex			
institutions" as defined in FDIC regulations. Memorandum items 13.b through 13.h are to be			
completed by "large institutions" only.			
13. Portion of funded loans and securities guaranteed or insured by the U.S. government			
(including FDIC loss-sharing agreements):			
a. Construction, land development, and other land loans secured by real estate	N177	N/A	M.13.a
b. Loans secured by multifamily residential and nonfarm nonresidential properties	N178	N/A	M.13.b
c. Closed-end loans secured by fi rst liens on 1-4 family residential properties	N179	N/A	M.13.c
d. Closed-end loans secured by junior liens on 1-4 family residential properties and			
revolving, open-end loans secured by 1-4 family residential properties and extended			
under lines of credit	N180	N/A	M.13.d
e. Commercial and industrial loans	N181	N/A	M.13.e
f. Credit card loans to individuals for household, family, and other personal expenditures	N182	N/A	M.13.f
g. All other loans to individuals for household, family, and other personal expenditures	N183	N/A	M.13.g
h. Non-agency residential mortgage-backed securities	M963	N/A	M.13.h
Memorandum items 14 and 15 are to be completed by "highly complex			
institutions" as defined in FDIC regulations.			
14. Amount of the institution's largest counterparty exposure	K673	N/A	M.14
15. Total amount of the institution's 20 largest counterparty exposures	K674	N/A	M.15

# Schedule RC-O—Continued

### Memoranda—Continued

Dollar Amounts in Thousands	RCON	Amount	
Memorandum item 16 is to be completed by "large institutions" and "highly complex institutions" as defined in FDIC regulations.			
16. Portion of loans restructured in troubled debt restructurings that are in compliance with their modified terms and are guaranteed or insured by the U.S. government (including the FDIC) (included in Schedule RC-C, Part I, Memorandum item 1)	L189	N/A	M.16
Memorandum item 17 is to be completed on a fully consolidated basis by those "large institutions" and "highly complex institutions" as defined in FDIC regulations that own another insured depository institution.			
<ul><li>17. Selected fully consolidated data for deposit insurance assessment purposes:</li><li>a. Total deposit liabilities before exclusions (gross) as defined in Section 3(I) of the</li></ul>			
Federal Deposit Insurance Act and FDIC regulations	L194	N/A	M.17.a
b. Total allowable exclusions, including interest accrued and unpaid on allowable exclusions	L195	N/A	M.17.b
c. Unsecured "Other borrowings" with a remaining maturity of one year or less	L196	N/A	M.17.c
d. Estimated amount of uninsured deposits, including related interest accrued and unpaid	L197	N/A	M.17.d

Legal Title of Bank FDIC Certificate Number: 57404 FFIEC 041 Page 56 of 87 RC-40

## Schedule RC-O—Continued

Memorandum item 18 is to be completed by "large institutions" and "highly complex institutions" as defined in FDIC regulations. Amounts reported in Memorandum item 18 will not be made available to the public on an individual institution basis.

			Two-Year Prob	ability of Default (P	D)			
	(Column A)	(Column B)	(Column C)	(Column D)	(Column E)	(Column F)	(Column G)	(Column H)
	≤ 1%	1.01-4%	4.01–7%	7.01–10%	10.01–14%	14.01–16%	16.01–18%	18.01–20%
Dollar Amounts in Thousands	Amount	Amount	Amount	Amount	Amount	Amount	Amount	Amount
. Outstanding balance of 1-4 family								
residential mortgage loans, consumer								
loans, and consumer leases by two-year								
probability of default:								
a. "Nontraditional 1-4 family								
residential mortgage loans" as								
defined for assessment purposes	RCON M964	RCON M965	RCON M966	RCON M967	RCON M968	RCON M969	RCON M970	RCON M971
only in FDIC regulations	N/A	N/A	N/A	N/A	N/A	N/A	N/A	N/A
b. Closed-end loans secured by								
first liens on 1-4 family	RCON M979	RCON M980	RCON M981	RCON M982	RCON M983	RCON M984	RCON M985	RCON M986
residential properties	N/A	N/A	N/A	N/A	N/A	N/A	N/A	N/A
c. Closed-end loans secured by							_	
junior liens on 1-4 family	RCON M994	RCON M995	RCON M996	RCON M997	RCON M998	RCON M999	RCON N001	RCON N002
residential properties	N/A	N/A	N/A	N/A	N/A	N/A	N/A	N/A
d. Revolving, open-end loans secured							_	
by 1–4 family residential properties	RCON N010	RCON N011	RCON N012	RCON N013	RCON N014	RCON N015	RCON N016	RCON N017
and extended under lines of credit	N/A	N/A	N/A	N/A	N/A	N/A	N/A	N/A
	RCON N040	RCON N041	RCON N042	RCON N043	RCON N044	RCON N045	RCON N046	RCON N047
e. Credit cards	N/A	N/A	N/A	N/A	N/A	N/A	N/A	N/A
	RCON N055	RCON N056	RCON N057	RCON N058	RCON N059	RCON N060	RCON N061	RCON N062
f. Automobile loans	N/A	N/A	N/A	N/A	N/A		N/A	
	RCON N070	RCON N071	RCON N072	RCON N073	RCON N074	RCON N075	RCON N076	RCON N077
g. Student loans	N/A	N/A	N/A	N/A	N/A	N/A	N/A	N/A
h. Other consumer loans and revolving	RCON N085	RCON N086	RCON N087	RCON N088	RCON N089	RCON N090	RCON N091	RCON N092
credit plans other than credit cards	N/A	N/A	N/A	N/A	N/A	N/A	N/A	
	RCON N100	RCON N101	RCON N102	RCON N103	RCON N104	RCON N105	RCON N106	RCON N107
. Consumer leases	N/A	N/A	N/A	N/A	N/A	N/A	N/A	
	RCON N115	RCON N116	RCON N117	RCON N118	RCON N119	RCON N120	RCON N121	RCON N122
j. Total	N/A	N/A	N/A	N/A	N/A	N/A	N/A	N/A

Legal Title of Bank FDIC Certificate Number: 57404 FFIEC 041 Page 57 of 87 RC-41

## Schedule RC-O—Continued

Memorandum item 18 is to be completed by "large institutions" and "highly complex institutions" as defined in FDIC regulations. Amounts reported in Memorandum item 18 will not be made available to the public on an individual institution basis.

		Two-Year Probability of Default (PD)						
	(Column I)	(Column J)	(Column K)	(Column L)	(Column M)	(Column N)	Using(1)	
	20.01-22%	22.01-26%	26.01-30%	> 30%	Unscoreable	Total		
Dollar Amounts in Thousands	Amount	Amount	Amount	Amount	Amount	Amount	Number	]
18. Outstanding balance of 1-4 family								
residential mortgage loans, consumer								
loans, and consumer leases by two-year								
probability of default:								
a. "Nontraditional 1-4 family								
residential mortgage loans" as								4
defined for assessment purposes	RCON M972	RCON M973	RCON M974	RCON M975	RCON M976	RCON M977	RCON M978	4
only in FDIC regulations	N/A	N/A	N/A	N/A	N/A	N/A	N/A	M.18.a
b. Closed-end loans secured by								4
first liens on 1-4 family	RCON M987	RCON M988	RCON M989	RCON M990	RCON M991	RCON M992	RCON M993	4
residential properties	N/A	N/A	N/A	N/A	N/A	N/A	N/A	M.18.b
c. Closed-end loans secured by								4
junior liens on 1-4 family	RCON N003	RCON N004	RCON N005	RCON N006	RCON N007	RCON N008	RCON N009	4
residential properties	N/A	N/A	N/A	N/A	N/A	N/A	N/A	M.18.c
d. Revolving, open-end loans secured								4
by 1–4 family residential properties	RCON N018	RCON N019	RCON N020	RCON N021	RCON N022	RCON N023	RCON N024	4
and extended under lines of credit	N/A	N/A	N/A	N/A	N/A	N/A		M.18.d
	RCON N048	RCON N049	RCON N050	RCON N051	RCON N052	RCON N053	RCON N054	4
e. Credit cards	N/A	N/A	N/A	N/A	N/A	N/A		M.18.e
	RCON N063	RCON N064	RCON N065	RCON N066	RCON N067	RCON N068	RCON N069	4
f. Automobile loans	N/A	N/A	N/A	N/A	N/A	N/A		M.18.f
	RCON N078	RCON N079	RCON N080	RCON N081	RCON N082	RCON N083	RCON N084	4
g. Student loans	N/A	N/A	N/A	N/A	N/A	N/A		M.18.g
h. Other consumer loans and revolving	RCON N093	RCON N094	RCON N095	RCON N096	RCON N097	RCON N098	RCON N099	4
credit plans other than credit cards	N/A	N/A	N/A	N/A	N/A	N/A		M.18.h
	RCON N108	RCON N109	RCON N110	RCON N111	RCON N112	RCON N113	RCON N114	I
i. Consumer leases	N/A	N/A	N/A	N/A	N/A	N/A	N/A	M.18.i
	RCON N123	RCON N124	RCON N125	RCON N126	RCON N127	RCON N128		
j. Total	N/A	N/A	N/A	N/A	N/A	N/A		M.18.j

(1) For PDs derived using scores and default rate mappings provided by a third-party vendor, enter 1; for PDs derived using an internal approach, enter 2;

for PDs derived using third-party vendor mappings for some loans within a product type and an internal approach for other loans within the same product type, enter 3. If the total reported in Column N for a product type is zero, enter 0.

Legal Title of Bank FDIC Certificate Number: 57404

# Schedule RC-P—1-4 Family Residential Mortgage Banking Activities

Schedule RC-P is to be completed by banks at which either 1-4 family residential mortgage loan originations and purchases for resale(1) from all sources, loan sales, or quarter-end loans held for sale or trading exceed \$10 million for two consecutive quarters.

Dollar Amounts in Thousands	RCON	Amount	
1. Retail originations during the quarter of 1-4 family residential mortgage			
loans for sale (1)	HT81	0	1
2. Wholesale originations and purchases during the quarter of 1-4 family			
residential mortgage loans for sale(1)	HT82	0	2
3. 1-4 family residential mortgage loans sold during the quarter	FT04	0	3
4. 1-4 family residential mortgage loans held for sale or trading at quarter-end (included in			
Schedule RC, items 4.a and 5)	FT05	0	4
5. Noninterest income for the quarter from the sale, securitization, and servicing of 1-4 family	RIAD		
residential mortgage loans (included in Schedule RI, items 5.c,5.f, 5.g, and 5.i)	HT85	0	5
6. Repurchases and indemnifications of 1-4 family residential mortgage loans during	RCON		
the quarter	HT86	0	6
7. Representation and warranty reserves for 1–4 family residential mortgage loans sold:			
a. For representations and warranties made to U.S. government agencies and government-			
sponsored agencies	L191	0	7.a
b. For representations and warranties made to other parties	L192	0	7.b
c. Total representation and warranty reserves (sum of items 7.a and 7.b)	M288	0	7.c

(1) Exclude originations and purchases of 1-4 family residential mortgage loans that are held for investment.

## Schedule RC-Q—Assets and Liabilities Measured at Fair Value on a Recurring Basis

Schedule RC-Q is to be completed by banks that:

(1) Have elected to report financial instruments or servicing assets and liabilities at fair value under a fair value option with changes in fair value recognized in earnings, or (2) Are required to complete Schedule RC-D, Trading Assets and Liabilities.

	Tot Re	(Column A) al Fair Value eported on chedule RC	LE: Ne De	(Column B) SS: Amounts etted in the etermination otal Fair Value	Lev	Column C) el 1 Fair Value easurements	Leve	Column D) I 2 Fair Value vasurements	Level 3 F	mn E) air Value rements	
Dollar Amounts in Thousands	RCON	Amount	RCON	Amount	RCON	Amount	RCON	Amount	RCON	Amount	
Assets 1. Available-for-sale debt securities and equity securities with readily determinable fair values not held											
for trading(1)	JA36	N/A	G474	N/A	G475	N/A	G476	N/A	G477	N/A	1
2. Not applicable										_	
3. Loans and leases held for sale	G483	N/A	G484	N/A	G485	N/A	G486	N/A	G487	N/A	3
4. Loans and leases held for					1	-					
investment	G488	N/A	G489	N/A	G490	N/A	G491	N/A	G492	N/A	4
5. Trading assets:						r				-	
a. Derivative assets	3543		G493		G494		G495	N/A	G496	N/A	5.a
b. Other trading assets	G497	N/A	G498	N/A	G499	N/A	G500	N/A	G501	N/A	5.b
<ol> <li>Nontrading securities at fair value with changes in fair value reported in current earnings (included in Schedule RC-Q,</li> </ol>											
item 5.b, above)	F240	N/A	F684	N/A	F692	N/A	F241	N/A	F242	N/A	5.b.1
6. All other assets	G391	N/A	G392	N/A	G395	N/A	G396	N/A	G804	N/A	6
<ol> <li>Total assets measured at fair value on a recurring basis(sum of</li> </ol>											
items 1 through 5b plus item 6.)	G502	N/A	G503	N/A	G504	N/A	G505	N/A	G506	N/A	7

(1) The amount reported in item 1, column A, must equal the sum of Schedule RC, items 2.b and 2.c.

Legal Title of Bank FDIC Certificate Number: 57404

# Schedule RC-Q—Continued

	R	(Column A) Ital Fair Value Reported on Schedule RC	LES N De	Column B) SS: Amounts etted in the termination otal Fair Value	Leve	Column C) el 1 Fair Value easurements	Leve	Column D) I 2 Fair Value Pasurements	Level 3 F	mn E) air Value rements	
Dollar Amounts in Thousands	RCON	Amount	RCON		RCON	Amount	RCON	Amount	RCON	Amount	
Liabilities											
8. Deposits	F252	N/A	F686	N/A	F694	N/A	F253	N/A	F254	N/A	8
9. Not applicable											
10. Trading liabilities:		-									
a. Derivative liabilities	3547		G512	N/A	G513		G514	N/A	G515	N/A	10.a
b. Other trading liabilities	G516	N/A	G517	N/A	G518	N/A	G519	N/A	G520	N/A	10.b
11. and 12. Not applicable											
13. All other liabilities	G805	N/A	G806	N/A	G807	N/A	G808	N/A	G809	N/A	13
14. Total liabilities measured at											
fair value on a recurring basis											
(sum of items 8 through 13)	G531	N/A	G532	N/A	G533	N/A	G534	N/A	G535	N/A	14

Legal Title of Bank FDIC Certificate Number: 57404

# Schedule RC-Q—Continued

Schedule RC-Q—Continue	d										
	(0	Column A)	· ·	Column B)	(	Column C)	(	Column D)	(Col	umn E)	
		l Fair Value		S: Amounts		el 1 Fair Value			Level 3		
		orted on		etted in the	Me	asurements	Me	asurements	Meas	urements	
	Sch	edule RC		ermination							
Dollar Amounts in Thousands	RCON	Amount	RCON	otal Fair Value Amount	RCON	Amount	RCON	Amount	RCON	Amount	1
Memoranda										•	
1. All other assets (itemize and											
describe amounts included											
in Schedule											
RC-Q, item 6, that are greater											
than \$100,000 and exceed											
25 percent of item 6):									-		
a. Mortgage servicing assets	G536		) G537		) G538	(	) G539	0		0	
b. Nontrading derivative assets	G541	(	) G542	(	) G543	(	) G544	0	G545	0	M.1.b
TEXT										-	
c. G546	G546		) G547		) G548	(	) G549	0		0	
d. G551	G551	(	) G552	(	) G553	(		0		0	
e. G556	G556	(	) G557	(	) G558	(		0		0	
f. G561	G561	(	) G562	(	) G563	(	) G564	0	G565	0	M.1.f
2. All other liabilities (itemize and											
describe amounts included in											
Schedule RC-Q, item 13, that											
are greater than \$100,000 and											
exceed 25 percent of item 13):											
a. Loan commitments (not										-	
accounted for as derivatives)	F261		) F689		) F697		) F262	0		0	
b. Nontrading derivative liabilities	G566	(	) G567	(	G568	(	) G569	0	G570	0	M.2.b
техт											
c. G571	G571		) G572		) G573		) G574	0		0	
d. G576	G576	(	) G577	(	) G578	(	) G579	0		0	
e. G581	G581	(	) G582	(	) G583	(	,	0		0	
f. G586	G586	(	) G587	(	) G588	(	) G589	0	G590	0	M.2.f

# Schedule RC-Q—Continued

## Memoranda - Continued

-

Dollar Amounts in Thousands	RCON	Amount	
3. Loans measured at fair value (included in Schedule RC-C, Part I, items 1 through 9):			
a. Loans secured by real estate:			
(1) Secured by 1-4 family residential properties	HT87	N/A	M.3.a.1
(2) All other loans secured by real estate	HT88	N/A	M.3.a.2
b. Commercial and industrial loans	F585	N/A	M.3.b
c. Loans to individuals for household, family, and other personal			
expenditures (i.e., consumer loans) (includes purchased paper)	HT89	N/A	M.3.c
d. Other loans	F589	N/A	M.3.d
4. Unpaid principal balance of loans measured at fair value (reported in Schedule RC-Q, Memorandum item 3):			
a. Loans secured by real estate:			
(1) Secured by 1-4 family residential properties	HT91	N/A	M.4.a.1
(2) All other loans secured by real estate	HT92	N/A	M.4.a.2
b. Commercial and industrial loans	F597	N/A	M.4.b
c. Loans to individuals for household, family, and other personal			
expenditures (i.e., consumer loans) (includes purchased paper)	HT93	N/A	M.4.c
d. Other loans	F601	N/A	M.4.d

## Part I. Regulatory Capital Components and Ratios

### Part I is to be completed on a consolidated basis.

	Dollar Amounts in Thousa	nds	RCOA	Amount	
Common Equity Tier 1 Capital					
1. Common stock plus related surplus, net of treasury stock and unearned emplo	oyee				
stock ownership plan (ESOP) shares			P742	2,067	1
2. Retained earnings(1)			KW00	14,507	2
a. To be completed only by institutions that have adopted ASU 2016-13:					
Does your institution have a CECL transition election in effect as of the	quarter-end report date?				
(enter "0" for No; enter "1" for Yes with a 3-year CECL transition			RCOA		
election; enter "2" for Yes with a 5-year 2020 CECL transition election.)	)		JJ29	N/A	2.a
			RCFA	Amount	
3. Accumulated other comprehensive income (AOCI)			B530	4	3
a. AOCI opt-out election (enter "1" for Yes; enter "0" for No.) (Advanced	[	0=No	RCOA		
approaches institutions must enter "0" for No.)		1=Yes	P838	1	3.a
4. Common equity tier 1 minority interest includable in common equity tier 1 cap		P839	0	4	
5. Common equity tier 1 capital before adjustments and deductions (sum of iten		P840	16,578	5	
Common Equity Tier 1 Capital: Adjustments and Deductions					
6. LESS: Goodwill net of associated deferred tax liabilities (DTLs)			P841	98	6
7. LESS: Intangible assets (other than goodwill and mortgage servicing assets					
(MSAs)), net of associated DTLs			P842	0	7
8. LESS: Deferred tax assets (DTAs) that arise from net operating loss and tax c	redit				
carryforwards, net of any related valuation allowances and net of DTLs			P843	0	8
9. AOCI-related adjustments (if entered $``1''$ for Yes in item 3.a, complete only ite	ems 9.a through 9.e; if ent	ered			
"0" for No in item 3.a, complete only item 9.f):					
a. LESS: Net unrealized gains (losses) on available-for-sale debt securities (i	f a gain,				
report as a positive value; if a loss, report as a negative value)			P844	4	9.a
b. Not applicable.					
c. LESS: Accumulated net gains (losses) on cash flow hedges (if a gain, repo					
positive value; if a loss, report as a negative value)			P846	0	9.c
d. LESS: Amounts recorded in AOCI attributed to defined benefit postretiren					
the initial and subsequent application of the relevant GAAP standards that			<b>DO 47</b>	-	
(if a gain, report as a positive value; if a loss, report as a negative value			P847	0	9.d
e. LESS: Net unrealized gains (losses) on held-to-maturity securities that are			<b>D040</b>		
included in AOCI (if a gain, report as a positive value; if a loss, report as a	a negative value)		P848	0	9.e
f. To be completed only by institutions that entered "0" for No in item 3.a:					
LESS: Accumulated net gain (loss) on cash flow hedges included in AOCI,					
income taxes, that relates to the hedging of items that are not recognized			P849		
balance sheet (if a gain, report as a positive value; if a loss, report as a ne	egative value)		P049	N/A	9.f

(1) Institutions that have adopted ASU 2016-13 and have elected to apply the 3-year or the 5-year 2020 CECL transition provision should include the applicable portion of the CECL transitional amount or the modified CECL transitional amount, respectively in this item.

## Schedule RC-R—Continued

### Part I — Continued

	Dollar Amounts in Thousands	RCOA	Amount	
10. Other deductions from (additions to) common equity tier 1 capital before				
threshold-based deductions:				
a. LESS: Unrealized net gain (loss) related to changes in the fair value of liab	vilities			
that are due to changes in own credit risk (if a gain, report as a positive	value;			
if a loss, report as a negative value)		Q258	0	10.a
b. LESS: All other deductions from (additions to) common equity tier 1 capita	al			
before threshold-based deductions		P850	0	10.b
11. Not applicable				
12. Subtotal (item 5 minus items 6 through 10b)		P852	16,476	12
13. LESS: Investments in the capital of unconsolidated financial institutions,				
net of associated DTLs, that exceed 25 percent of item 12		LB58	0	13
14. LESS: MSAs, net of associated DTLs, that exceed 25 percent of item 12		LB59	0	14
15. LESS: DTAs arising from temporary differences that could not be realized three	ough			
net operating loss carrybacks, net of related valuation allowances and net o	f DTLs,			
that exceed 25 percent of item 12		LB60	0	15
16. Not applicable.				
17. LESS: Deductions applied to common equity tier 1 capital due to insufficient				
amounts of additional tier 1 capital and tier 2 capital (1) to cover deductions		P857	0	17
18. Total adjustments and deductions for common equity tier 1 capital (sum of				
items 13 through 17)		P858	0	18
19. Common equity tier 1 capital (item 12 minus item 18)		P859	16,476	19
Additional Tier 1 Capital				
20. Additional tier 1 capital instruments plus related surplus		P860	0	20
21. Non-qualifying capital instruments subject to phase out from additional tier 1	capital	P861	0	21
22. Tier 1 minority interest not included in common equity tier 1 capital		P862	0	22
23. Additional tier 1 capital before deductions (sum of items 20, 21, and 22)		P863	0	23
24. LESS: Additional tier 1 capital deductions		P864	0	24
25. Additional tier 1 capital (greater of item 23 minus item 24, or zero)		P865	0	25
Tier 1 Capital				
26. Tier 1 capital (sum of items 19 and 25)		8274	16,476	26
Total Assets for the Leverage Ratio				
_		KW03	15,000	27
<ul><li>27. Average total consolidated assets(2)</li><li>28. LESS: Deductions from common equity tier 1 capital and additional tier 1 cap</li></ul>	ital (sum of		10,000	21
items 6, 7, 8, 10.b, 13 through 15, 17, and certain elements of item 24 - se	•	P875	98	28
29. LESS: Other deductions from (additions to) assets for leverage ratio purpose		B596	0	20 29
30. Total assets for the leverage ratio (item 27 minus items 28 and 29)		A224	14,902	29 30
50. TOTAL ASSETS FOR THE REVERAGE FALLO (ILENTI 27 THILLIS ILENTS 20 AND 29)			17,552	30

(1) An institution that has a CBLR framework election in effect as of the quarter-end report date is neither required to calculate tier 2 capital nor make any deductions that would have been taken from tier 2 capital as of the report date.

(2) Institutions that have adopted ASU 2016-13 and have elected to apply the 3-year or the 5-year 2020 CECL transition provision should include the applicable portion of the CECL transitional amount or the modified CECL transitional amount, respectively in item 27.

# Schedule RC-R—Continued

#### Part I — Continued

Leverage Ratio*		RCOA	Percentage	
31. Leverage ratio (item 26 divided by item 30)		7204	110.5623%	31
a. Does your institution have a community bank leverage ratio (CBLR) framework				
election in effect as of the guarter-end report date? (enter "1" for Yes ;	0=No	RCOA		
enter "0" for No)	1=Yes	LE74	0	31.a

If your institution entered "1" for Yes in item 31.a:

- Complete items 32 through 37 and, if applicable, items 38.a through 38.c,
- Do not complete items 39 through 55.b, and
- Do not complete Part II of Schedule RC-R.

If your institution entered "0" for No in item 31.a:

- Skip (do not complete) items 32 through 38.c,
- Complete items 39 through 55.b, as applicable, and
- Complete Part II of Schedule RC-R.

### Qualifying Criteria and Other Information for CBLR Institutions\*

Dollar Amounts in Thousands		(Column A)		(Column B)	
	RCOA	Amount	RCOA	Percentage	
32. Total assets(1)	2170	N/A			32
33. Trading assets and trading liabilities(Schedule RC, sum of items					
5 and 15). Report as a dollar amount in column A and as a					
percentage of total assets (5% limit) in column B	KX77	N/A	KX78	N/A	33
34. Off- balance sheet exposures:					
a. Unused portion of conditionally cancellable					
commitments	КХ79	N/A			34.a
b. Securities lent and borrowed (Schedule RC-L, sum of items 6.a and 6.b)	KX80	N/A			34.b
c. Other off-balance sheet exposures	KX81	N/A			34.c
d. Total off-balance sheet exposures (sum of items 34.a through 34.c).					
Report as a dollar amount in column A and as a percentage					
of total assets (25% limit) in column B	KX82	N/A	KX83	N/A	34.d

Dollar Amounts in Thousands	RCOA	Amount	
35. Unconditionally cancellable commitments	S540	N/A	35
36. Investments in the tier 2 capital of unconsolidated financial institutions	LB61	N/A	36
37. Allocated transfer risk reserve	3128	N/A	37
38. Amount of allowances for credit losses on purchased credit-deteriorated assets:(2)			
a. Loans and leases held for investment	JJ30	N/A	38.a
b. Held-to-maturity debt securities	JJ31	N/A	38.b
c. Other financial assets measured at amortized cost	JJ32	N/A	38.c

If your institution entered "0" for No in item 31.a, complete items 39 through 55.b, as applicable, and Part II of Schedule RC-R. If your institution entered "1" for Yes in item 31.a, do not complete items 39 through 55.b or Part II of Schedule RC-R.

	Dollar Amounts in Thousands	RCOA	Amount	
Tier 2 Capital(3)				
39. Tier 2 capital instruments plus related surplus		P866	0	39
40. Non-qualifying capital instruments subject to phase out from tier 2 capital		P867	0	40

\* Report each ratio as a percentage, rounded to four decimal places, e.g., 12.3456.

(1) For report dates through December 31, 2021, report the lesser of total assets reported in Schedule

RC, item 12, as of December 31, 2019, or the current report date, which must be less than \$10 billion.

(2) Items 38.a through 38.c should be completed only by institutions that have adopted ASU 2016-13.

(3) An institution that has a CBLR framework election in effect as of the quarter-end report date is neither required to calculate tier 2 capital nor make any deductions that would have been taken from tier 2 capital as of the report date.

# Schedule RC-R—Continued

## Part I — Continued

	Dollar Amounts in Thousands	RCOA	Amount	
41. Total capital minority interest that is not included in tier 1 capital		P868	0	41
42. Allowance for loan and lease losses includable in tier 2 capital(1,2)		5310	0	
43. Not applicable.				
44. Tier 2 capital before deductions (sum of items 39 through 42)		P870	0	44
45. LESS: Tier 2 capital deductions		P872	0	45
46. Tier 2 capital (greater of item 44 minus item 45, or zero) Total Capital		5311	0	46
47. Total capital (sum of items 26 and 46)		3792	16,476	47
Total Risk-Weighted Assets				
48. Total risk-weighted assets (from Schedule RC-R, Part II, item 31)		A223	3,852	48
Risk-Based Capital Ratios*		RCOA	Percentage	l
49. Common equity tier 1 capital ratio (item 19 divided by item 48)		P793	427.7259%	49
50. Tier 1 capital ratio (item 26 divided by item 48)		7206	427.7259%	50
51. Total capital ratio (item 47 divided by item 48)		7205	427.7259%	51
Capital Buffer*				
52. Institution-specific capital buffer necessary to avoid limitations on distr bonus payments:	ibutions and discretionary			
a. Capital conservation buffer		H311	419.7259%	52.a
b. Institutions subject to Category III capital standards only:		RCOW		
Total applicable capital buffer		H312	N/A	52.b
		RCOA	Amount	
53. Eligible retained income(3)		H313	N/A	53
54. Distributions and discretionary bonus payments during the quarter(4)_		H314	0	54
Supplementary Leverage Ratio*				
55. Institutions subject to Category III capital standards only: Supplemental leverage ratio information:	ary			
a. Total leverage exposure(5)		H015	N/A	55.a
			Percentage	
b. Supplementary leverage ratio		H036	N/A	55.b

\* Report each ratio as a percentage, rounded to four decimal places, e.g., 12.3456.

- (1) Institutions that have adopted ASU 2016-13 should report the amount of adjusted allowances for credit losses (AACL), as defined in the regulatory capital rule, includable in tier 2 capital in item 42.
- (2) Institutions that have adopted ASU 2016-13 and have elected to apply the 3-year or the 5-year 2020 CECL transition provision should subtract the applicable portion of the AACL transitional amount or the modified AACL transitional amount, respectively from the AACL, as defined in the regulatory capital rule, before determining the amount of AACL includable in tier 2 capital. See instructions for further detail on the CECL transition provisions.
- (3) Non-advanced approaches institutions other than Category III institutions must complete item 53 only if the amount reported in item 52.a above is less than or equal to 2.5000 percent. Category III institutions must complete item 53 only if the amount reported in item 52.a above is less than or equal to the amount reported in item 52.b above.
- (4) Non-advanced approaches institutions other than Category III institutions must complete item 54 only if the amount reported in Schedule RC-R, Part I, item 52.a, in the Call Report for the previous calendar quarter-end report date was less than or equal to 2.5000 percent. Category III institutions must complete item 54 only if the amount reported in Schedule RC-R, Part I, item 52.a, in the Call Report for the previous calendar quarter-end report date was less than or equal to the amount reported in Schedule RC-R, Part I, item 52.b, in the Call Report for that previous report date.
- (5) Institutions that have adopted ASU 2016-13 and have elected to apply the 3-year or the 5-year 2020 CECL transition provision should include the applicable portion of the CECL transitional amount or the modified CECL transitional amount, respectively in item 55.a.

## Schedule RC-R—Continued

#### Part II. — Risk Weighted Assets

Institutions that entered "1" for Yes in Schedule RC-R, Part I, item 31.a, do not have to complete Schedule RC-R, Part II.

Institutions are required to assign a 100 percent risk weight to all assets not specifically assigned a risk weight under Subpart D of the federal banking agencies' regulatory capital rules (1) and not deducted from tier 1 or tier 2 capital.

	(Column A)	(Column B)	(Column C)	(Column D)	(Column E)	(Column F)	(Column G)	(Column H)	1
	Totals From	Adjustments to		•	Allocation by Ris	k-Weight Catego	bry		
	Schedule RC	Totals Reported							
		in Column A	0%	2%	4%	10%	20%	50%	
Dollar Amounts in Thousands	Amount	Amount	Amount	Amount	Amount	Amount	Amount	Amount	
Balance Sheet Asset Categories (2)									
1. Cash and balances due from	RCON D957	RCON S396	RCON D958				RCON D959	RCON S397	1
depository institutions	12,806	0	0				12,806	0	1
2. Securities :									
a. Held-to-maturity	RCON D961	RCON S399	RCON D962	RCON HJ74	RCON HJ75		RCON D963	RCON D964	1
securities(3)	0	0	0	0	0		0	0	2.a.
b. Available-for-sale debt securities									
and equity securities with readily				_		1			
determinable fair values not held	RCON JA21	RCON S402	RCON D967	RCON HJ76	RCON HJ77		RCON D968	RCON D969	
for trading	4,165	4	1,580	0	0		0	2,581	2.b.
3. Federal funds sold and									
securities purchased under									
agreements to resell:									
	RCON D971		RCON D972				RCON D973	RCON S410	
a.Federal funds sold	0		0				0	0	3.a
b. Securities purchased	RCON H171	RCON H172							
under agreements to resell	0	0							3.b
4. Loans and leases held for									
sale:									
a. Residential mortgage	RCON S413	RCON S414	RCON H173				RCON S415	RCON S416	
exposures	0	0	0				0	0	4.a.
b. High volatility commercial	RCON S419	RCON S420	RCON H174				RCON H175	RCON H176	
real estate exposures	0	0	0				0	0	4.b.

(1) For national banks and federal savings associations, 12 CFR Part 3; for state member banks, 12 CFR Part 217; and for state nonmember banks and state savings associations, 12 CFR Part 324.


(2) All securitization exposures held as on-balance sheet assets of the reporting institution are to be excluded from items 1 through 8 and are to be reported instead in item 9.

(3) Institutions that have adopted ASU 2016-13 and have reported held-to-maturity securities net of allowances for credit losses in item 2.a, column A, should report as a negative number in item 2.a, column B, those allowances for credit losses eligible for inclusion in tier 2 capital, which excludes allowances for credit losses on purchased credit-deteriorated assets.

## Schedule RC-R—Continued

#### Part II — Continued

Institutions are required to assign a 100 percent risk weight to all assets not specifically assigned a risk weight under Subpart D of the federal banking agencies' regulatory capital rules (1) and not deducted from tier 1 or tier 2 capital.



(1) For national banks and federal savings associations, 12 CFR Part 3; for state member banks, 12 CFR Part 217; and for state nonmember banks and state savings associations 12 CFR Part 324.

(2) All securitization exposures held as on-balance sheet assets of the reporting institution are to be excluded from items 1 through 8 and are to be reported instead in item 9.

Legal Title of Bank FDIC Certificate Number: 57404

# Schedule RC-R—Continued

#### Part II — Continued

							(Column Q)	-	
Allocation by Risk-Weight Category									
250%	300%	400%		600%	625%	937.5%	1250%		
Amount	Amount	Amount		Amount	Amount	Amount	Amount	4	
								1	
								2.a.	
				_	ı				
	RCON S405			RCON S406					
	0			0	J			2.b.	
								3.a	
								3.b	
								4.a.	
								4.b.	
			Amount Amount Amount	Amount Amount Amount	Amount Amount Amount Amount	Amount Amount Amount Amount Amount	Amount Amount Amount Amount Amount Amount Amount	Amount     Amount     Amount     Amount     Amount	

Legal Title of Bank FDIC Certificate Number: 57404

## Schedule RC-R—Continued

Part II — Continued

	(Column R)	(Column S)	
	Applicat	tion of Other	
	Risk-V	Weighting	
	Appro	baches(1)	
	Exposure	Risk-Weighted	
	Amount	Asset	
		Amount	
Dollar Amounts in Thousands	Amount	Amount	
Balance Sheet Asset Categories(continued)			
1. Cash and balances due from			
depository institutions			1
2. Securities:			
a. Held-to-maturity securities		2	2.a.
b. Available-for-sale debt securities and			
equity securities with readily determinable	RCON H271	RCON H272	
fair values not held for trading		0 0	2.b.
3. Federal funds sold and			
securities purchased under			
agreements to resell:			
a. Federal funds sold		-	3.a
b. Securities purchased under agreements to resell		· · · · · · · · · · · · · · · · · · ·	3.b
4. Loans and leases held for			
sale:			
a. Residential mortgage	RCON H273	RCON H274	
exposures			4.a.
b. High volatility commercial	RCON H275	RCON H276	
real estate exposures		0 0	4.b.

(1) Includes, for example, investments in mutual funds/investment funds, exposures collateralized by securitization exposures or mutual funds, separate account bank-owned life insurance, and default fund contributions to central counterparties.

Legal Title of Bank FDIC Certificate Number: 57404

#### FFIEC 041 Page 68 of 87 RC-52

## Schedule RC-R—Continued

#### Part II — Continued

	(Column A)	(Column B)	(	Column C)		(Column D)	(Column E)	(Column F)	(Column G)	(Column H)	]
	Totals	Adjustments to		Allocation by Risk-Weight Category					1		
	from Schedule	Totals Reported									1
	RC	in Column A		0%		2%	4%	10%	20%	50%	
Dollar Amounts in Thousands	Amount	Amount		Amount		Amount	Amount	Amount	Amount	Amount	
4. Loans and leases held for											
sale (continued):											
c. Exposures past due 90											4
days or more or on	RCON S423	RCON S424	F	RCON S425		RCON HJ78	RCON HJ79		RCON S426	RCON S427	_
nonaccrual(1)	0	0		0		0	0		0	0	) 4.c.
	RCON S431	RCON S432	F	RCON S433		RCON HJ80	RCON HJ81		RCON S434	RCON S435	4
d. All other exposures	0	0		0		0	0		0	C	) 4.d.
5. Loans and leases held for investment:(2)			_								
a. Residential mortgage	RCON S439	RCON S440	F	RCON H178					RCON S441	RCON S442	1
exposures	0	0		0					0	0	) 5.a.
b. High volatility commercial	RCON S445	RCON S446	F	RCON H179					RCON H180	RCON H181	1
real estate exposures	0	0		0					0	0	) 5.b.
c. Exposures past due 90								•			
days or more or on	RCON S449	RCON S450	F	RCON S451		RCON HJ82	RCON HJ83		RCON S452	RCON S453	1
nonaccrual(3)	0	0		0		0	0		0	0	) 5.c
	RCON S457	RCON S458	F	RCON S459		RCON HJ84	RCON HJ85		RCON S460	RCON S461	
d. All other exposures	0	0		0		0	0		0	0	) 5.d.
6. LESS: Allowance for loan	RCON 3123	RCON 3123									
and lease losses(4)	0	0									6

(1) For loans and leases held for sale, exclude residential mortgage exposures, high volatility commercial real estate exposures, or sovereign exposures that are past due 90 days or more or on nonaccrual.

(2) Institutions that have adopted ASU 2016-13 should report as a positive number in column B of items 5.a through 5.d, as appropriate, any allowances for credit losses on

purchased credit-deteriorated assets reported in column A of items 5.a through 5.d, as appropriate.

(3) For loans and leases held for investment, exclude residential mortgage exposures, high volatility commercial real estate exposures, or sovereign exposures that are past due 90 days or more or on nonaccrual.

(4) Institutions that have adopted ASU 2016-13 should report the allowance for credit losses on loans and leases in item 6, columns A and B.

Legal Title of Bank FDIC Certificate Number: 57404

## Schedule RC-R—Continued

#### Part II — Continued

Part II — Continued			
	(Column I)	(Column J)	
	Allocation	by Risk-Weight	
	Ca	tegory	
	100%	150%	
Dollar Amounts in Thousands	Amount	Amount	
4. Loans and leases held for			
sale (continued):			
c. Exposures past due 90			
days or more or on	RCON S428	RCON S429	
nonaccrual(1)		0 0	4.c.
	RCON S436	RCON S437	
d. All other exposures		0 0	4.d.
5. Loans and leases held for investment:		_	
a. Residential mortgage	RCON S443		
exposures		0	5.a.
b. High volatility			
commercial real estate	RCON H182	RCON S447	
exposures		0 0	5.b.
c. Exposures past due 90			
days or more or on	RCON S454	RCON S455	
nonaccrual(2)		0 0	5.c.
	RCON S462	RCON S463	
d. All other exposures		0 0	5.d.
6. LESS: Allowance for loan			
and lease losses			6.

(1) For loans and leases held for sale, exclude residential mortgage exposures, high volatility commercial real estate exposures, or sovereign exposures that are past due 90 days or more or on nonaccrual.

(2) For loans and leases held for investment, exclude residential mortgage exposures, high volatility commercial real estate exposures, or sovereign exposures that are past due 90 days or more or on nonaccrual.

Legal Title of Bank FDIC Certificate Number: 57404

# Schedule RC-R—Continued

#### Part II — Continued

	(Column K)	(Column L)	(Column M)		(Column N)	(Column O)	(Column P)	(Column Q)
			Allocation by Ris	sk-Weig	ht Category			
	250%	300%	400%		600%	625%	937.5%	1250%
Dollar Amounts in Thousands	Amount	Amount	Amount		Amount	Amount	Amount	Amount
<ol> <li>Loans and leases held for sale (continued):</li> <li>c. Exposures past due 90</li> </ol>								
days or more or on nonaccrual(2) d. All other exposures	_							
5. Loans and leases held for investment:								
a. Residential mortgage exposures								
b. High volatility commercial real estate								
exposures								
c. Exposures past due 90								
days or more or on nonaccrual(3)								
d. All other exposures								
6. LESS: Allowance for loan and lease losses								

(2) For loans and leases held for sale, exclude residential mortgage exposures, high volatility commercial real estate exposures, or sovereign exposures that are past due 90 days or more or on nonaccrual.

(3) For loans and leases held for investment, exclude residential mortgage exposures, high volatility commercial real estate exposures, or sovereign exposures that are past due 90 days or more or on nonaccrual.

Legal Title of Bank FDIC Certificate Number: 57404

# Schedule RC-R—Continued

#### Part II — Continued

Application of Other Risk-Weighting Approaches(1)         Exposure Risk-Weighted Amount         4. Loans and leases held for sale (continued):         c. Exposures past due 90 days or more or on nonaccrual(2)         KCON H277       RCON H278         CON H277       RCON H278         RCON H277       RCON H278         A.L oans and leases held for sale (continued):       0         c. Exposures past due 90       0         d. All other exposures       0       0         5. Loans and leases held for investment:       0       0         a. Residential mortgage       0       0       0         exposures       0       0       0       5.a.         b. High volatility commercial real estate exposures       0       0       0       5.b.         c. Exposures past due 90 days or more or on nonaccrual(3)       0       0       5.b.         c. Exposures       0       0       0       5.b.         c. Exposures       0       0       0       5.b.         d. All other exposures       0       0       0       5.c.         d. All other exposures       0       0       0       5.c.         d. All other exposures       0       0       5.c.		(Column R)	(Column S)
Dollar Amounts in Thousands       Amount       Asset Amount         4. Loans and leases held for sale (continued):       amount       amount       amount         c. Exposures past due 90 days or more or on nonaccrual(2)       RCON H277       RCON H278       q. c.         d. All other exposures       0       0       4.d.         5. Loans and leases held for investment:       0       0       4.d.         a. Residential mortgage       RCON H281       RCON H282       6.d.         b. High volatility       RCON H283       RCON H284       5.b.         c. Exposures past due 90       0       0       0       5.b.         days or more or on nonaccrual(3)       RCON H287       RCON H285       RCON H286         c. Exposures past due 90       RCON H287       RCON H286       5.b.         c. Exposures		Risk-W	/eighting
Dollar Amounts in Thousands       Amount       Amount         4. Loans and leases held for sale (continued):		-	-
4. Loars and leases held for sale (continued):       Contract       Contract       Contract         c. Exposures past due 90 days or more or on nonaccrual(2)       RCON H277       RCON H278       4.c.         d. All other exposures       0       0       0       4.d.         5. Loans and leases held for investment:       0       0       0       0         a. Residential mortgage       RCON H281       RCON H282       6.a.       5.a.         b. High volatility       RCON H283       RCON H284       5.b.         c. Exposures past due 90       0       0       0       0         days or more or on nonaccrual(3)       RCON H283       RCON H284       6.c.       6.c.         d. All other exposures_       0       0       0       0       0       0         d. All other exposures_       0       0       0       0       0       0       5.b.         c. Exposures past due 90       RCON H285       RCON H285       RCON H286       0		Amount	Asset Amount
sale (continued):         .	Dollar Amounts in Thousands	Amount	Amount
c. Exposures past due 90         RCON H277         RCON H278         RCON H278           days or more or on         nonaccrual(2)         RCON H279         RCON H280         A.c.           d. All other exposures         RCON H279         RCON H280         A.d.           s. Loans and leases held for investment:         RCON H281         RCON H282         A.d.           a. Residential mortgage         RCON H283         RCON H283         RCON H283         A.d.           b. High volatility         RCON H283         RCON H283         S.b.         A.d.           c. Exposures past due 90         RCON H283         RCON H283         S.b.           days or more or on         RCON H283         RCON H284         A.d.           nonaccrual(3)         RCON H284         RCON H285         RCON H286         A.d.           d. All other exposures         Image: RCON H286         RCON H286         A.d.         A.d.           d. All other exposures         Image: RCON H286         RCON H286         A.d.         A.d.           d. All other exposures         Image: RCON H286         RCON H286         A.d.         A.d.           d. All other exposures         Image: RCON H286         RCON H286         A.d.         A.d.           f. LESS: Allowance for Ioan	4. Loans and leases held for		
days or more or on nonaccrual(2)         RCON H277         RCON H278         A           0	sale (continued):		
duly of infore of on nonaccrual(2)         Image	c. Exposures past due 90		
Induction (2)       RCON H279       RCON H279       RCON H280         d. All other exposures       0       0       4.d.         5. Loans and leases held for investment:       a. Residential mortgage       RCON H281       RCON H282       6.d.         a. Residential mortgage       0       0       0       0       6.a.         b. High volatility       RCON H283       RCON H283       RCON H284       6.a.         c. Exposures past due 90       0       0       0       0       0         days or more or on       nonaccrual(3)       RCON H285       RCON H286       5.c.         d. All other exposures       0       0       0       0       5.c.         c. LESS: Allowance for loan       0       0       0       0       0       0	days or more or on	RCON H277	RCON H278
d. All other exposures	nonaccrual(2)		<u>0 0</u> 4.c.
c. All other exposures		RCON H279	RCON H280
a. Residential mortgage       RCON H281       RCON H282         exposures	d. All other exposures		0 0 4.d.
a. Residential mortgage       0       0       5.a.         exposures	5. Loans and leases held for investment:		
b. High volatility commercial real estate exposures	a. Residential mortgage	RCON H281	RCON H282
b. high volatily       0	exposures		0 0 5.a.
c. Exposures past due 90       RCON H285       RCON H286         days or more or on       0       0       5.c.         nonaccrual(3)       RCON H287       RCON H288       5.d.         d. All other exposures       0       0       5.d.         6. LESS: Allowance for loan       C       C       C	b. High volatility	RCON H283	RCON H284
days or more or on nonaccrual(3)         RCON H285         RCON H286         5.c.           d. All other exposures         0         0         0         5.d.           6. LESS: Allowance for loan         CON H287         CON H288         5.d.	commercial real estate exposures		0 0 5.b.
Index of hole of on         Image: Constraint of the of on         Image: Constraint of the of on         S.c.         S.c. <t< td=""><td>c. Exposures past due 90</td><td></td><td></td></t<>	c. Exposures past due 90		
RCON H287     RCON H288       d. All other exposures     0     0       6. LESS: Allowance for loan     0     0	days or more or on	RCON H285	RCON H286
d. All other exposures     0     0     5.d.       6. LESS: Allowance for loan     0     0     0	nonaccrual(3)		0 0 5.c.
6. LESS: Allowance for loan		RCON H287	RCON H288
6. LESS: Allowance for loan	d. All other exposures		0 0 5.d.
and lease losses6.			
	and lease losses		6.

(1) Includes, for example, investments in mutual funds/investment funds, exposures collateralized by securitization exposures or mutual funds, separate account bank-owned life insurance, and default fund contributions to central counterparties.

(2) For loans and leases held for sale, exclude residential mortgage exposures, high volatility commercial real estate exposures, or sovereign exposures that are past due 90 days or more or on nonaccrual.

(3) For loans and leases held for investment, exclude residential mortgage exposures, high volatility commercial real estate exposures, or sovereign exposures that are past due 90 days or more or on nonaccrual.

Legal Title of Bank FDIC Certificate Number: 57404

# Schedule RC-R—Continued

#### Part II — Continued

	(Column A)	(Column B)		(Column C)		(Column D)	(Column E)	(Column F)	(Column G)	(Column H)	1
	Totals	Adjustments to	1	Allocation by Risk-Weight Category							
	from Schedule	Totals Reported									1
	RC	in Column A		0%		2%	4%	10%	20%	50%	
Dollar Amounts in Thousands	Amount	Amount		Amount		Amount	Amount	Amount	Amount	Amount	
	RCON D976	RCON S466		RCON D977		RCON HJ86	RCON HJ87		RCON D978	RCON D979	
7. Trading assets	0	(	)	0		0	C		0	C	)7
	RCON D981	RCON S469		RCON D982		RCON HJ88	RCON HJ89		RCON D983	RCON D984	
8. All other assets(1, 2, 3)	108	108	3	0		0	C		0	0	8
a. Separate account											
bank-owned life											
insurance	_										8.a
b. Default fund											
contributions to central											
counterparties											8.b

(1) Includes premises and fixed assets; other real estate owned; investments in unconsolidated subsidiaries and associated companies; direct and indirect investments in real estate ventures; intangible assets; and other assets.

(2) Institutions that have adopted ASU 2016-13 and have elected to apply the 3-year or the 5-year 2020 CECL transition provision should report as a positive number in item 8, column B, the applicable portion of the DTA transitional amount as determined in accordance with the 3-year or the 5-year 2020 CECL transitional amount, respectively.

(3) Institutions that have adopted ASU 2016-13 and have reported any assets net of allowances for credit losses in item 8, column A, should report as a negative number in item 8, column B, those allowances for credit losses eligible for inclusion in tier 2 capital, which excludes allowances for credit losses on purchased credit-deteriorated assets.

Legal Title of Bank FDIC Certificate Number: 57404

# Schedule RC-R—Continued

#### Part II — Continued

	(Column I)	(Column J)	]
	Allocation by	/ Risk-Weight	
	Cate	egory	
	100%	150%	
Dollar Amounts in Thousands	Amount	Amount	
	RCON D980	RCON S467	
7. Trading assets	0	0	7.
	RCON D985	RCON H185	
8. All other assets(1, 2, 3)	0	0	8.
a. Separate account			
bank-owned life			
insurance			8.a
b. Default fund			
contributions to central			
counterparties			8.b

(1) Includes premises and fixed assets; other real estate owned; investments in unconsolidated subsidiaries and associated companies; direct and indirect investments in real estate ventures; intangible assets; and other assets.

(2) Institutions that have adopted ASU 2016-13 and have elected to apply the 3-year or the 5-year 2020 CECL transition provision should report as a positive number in item 8, column B, the applicable portion of the DTA transitional amount as determined in accordance with the 3-year or the 5-year 2020 or the modified CECL transition rule, respectively..

(3) Institutions that have adopted ASU 2016-13 and have reported any assets net of allowances for credit losses in item 8, column A, should report as a negative number in item 8, column B, those allowances for credit losses eligible for inclusion in tier 2 capital, which excludes allowances for credit losses on purchased credit-deteriorated assets.

Legal Title of Bank FDIC Certificate Number: 57404

# Schedule RC-R—Continued

Part II — Continued
---------------------

	(Column K)	(Column L)	(Column M)		(Column N)	(Column O)	(Column P)	(Column Q)					
		Allocation by Risk-Weight Category											
	250%	300%	400%		600%	625%	937.5%	1250%					
Dollar Amounts in Thousands	Amount	Amount	Amount		Amount	Amount	Amount	Amount					
7. Trading assets	RCON H293	RCON H186 0 RCON H188	RCON H290 0 RCON S470		RCON H187 0 RCON S471								
<ol> <li>All other assets(2)</li> <li>a. Separate account bank-owned life</li> </ol>	0	0	0	J	0	ļ							
insuranceb. Default fund	-												
contributions to central counterparties													

(2) Includes premises and fixed assets; other real estate owned; investments in unconsolidated subsidiaries and associated companies; direct and indirect investments in real estate ventures; intangible assets; and other assets.

Legal Title of Bank FDIC Certificate Number: 57404

# Schedule RC-R—Continued

Part II — Continued

	(Column R)	(Column S)	
	Application	n of Other	
	Risk-We Approa	eighting ches(1)	
	Exposure	Risk-Weighted	
	Amount	Asset Amount	
Dollar Amounts in Thousands	Amount	Amount	
	RCON H291	RCON H292	
7. Trading assets	0	0	7.
-	RCON H294	RCON H295	
8. All other assets(2)	0	0	8.
a. Separate account	RCON H296	RCON H297	
bank-owned life insurance	0	0	8.a.
b. Default fund	RCON H298	RCON H299	
contributions to central counterparties	0	0	8.b.

(1) Includes, for example, investments in mutual funds/investment funds, exposures collateralized by securitization exposures or mutual funds, separate account bank-owned life insurance, and default fund contributions to central counterparties.

(2) Includes premises and fixed assets; other real estate owned; investments in unconsolidated subsidiaries and associated companies; direct and indirect investments in real estate ventures; intangible assets; and other assets.

Legal Title of Bank FDIC Certificate Number: 57404

# Schedule RC-R—Continued

#### Part II — Continued

	(Column A)	(Column B) Adjustments	Column Q Allocation by Risk-Weight	(Column T)	(Column U)	
	Totals	to Totals	Category	Total Risk-We	eighted Asset	
		Reported in	(Exposure	Amount by	Calculation	
		Column A	Amount)	Method	lology	
			1250%	SSFA(1)	Gross-Up	
Dollar Amounts in Thousands	Amount	Amount	Amount	Amount	Amount	
Securitization Exposures: On- and Off-Balance Sheet						
9. On-balance sheet securitization exposures:	RCON S475	RCON S476	RCON S477	RCON S478	RCON S479	
a. Held-to-maturity securities(2)	0	0	0	0	0	9.a.
	RCON S480	RCON S481	RCON S482	RCON S483	RCON S484	
b. Available-for-sale securities	0	0	0	0	0	9.b.
	RCON S485	RCON S486	RCON S487	RCON S488	RCON S489	
c. Trading assets	0	0	0	0	0	9.c.
	RCON S490	RCON S491	RCON S492	RCON S493	RCON S494	
d. All other on-balance sheet securitization exposures	0	0	0	0	0	9.d.
	RCON S495	RCON S496	RCON S497	RCON S498	RCON S499	1
10. Off-balance sheet securitization exposures	0	0	0	0	0	10.

(1) Simplified Supervisory Formula Approach.

(2) Institutions that have adopted ASU 2016-13 and have reported held-to-maturity securities net of allowances for credit losses in item 9.a, column A, should report as a negative number in item 9.a, column B, those allowances for credit losses eligible for inclusion in tier 2 capital, which excludes allowances for credit losses on purchased credit-deteriorated assets.

Legal Title of Bank FDIC Certificate Number: 57404

# Schedule RC-R—Continued

Part II — Continued

	(Column A)	(Column B)	(Column C)	(Column D)	(Column E)	(Column F)	(Column G)	(Column H)	1
	Totals	Adjustments to			Allocation by Ri	isk-Weight Catego	Jry		1
	from Schedule	Totals Reported					· · · ·		1
	RC	in Column A	0%	2%	4%	10%	20%	50%	
Dollar Amounts in Thousands	Amount	Amount	Amount	Amount	Amount	Amount	Amount	Amount	
	RCON 2170	RCON S500	RCON D987	RCON HJ90	RCON HJ91		RCON D988	RCON D989	
11. Total balance sheet Assets(1)	17,079	112	1,580	(	) (	3	12,806	2,581	1
		(Column I)	(Column J)						
							Allocation by R	Risk-Weight	1
							Categ	jory	1
							,		1
							100%	150%	
Dollar Amounts in Thousands								Amount	
							RCON D990	RCON S503	
11. Total balance sheet Assets(1)							0	0	1

(1) For each of columns A through R of item 11, report the sum of items 1 through 9. For item 11, the sum of columns B through R must equal column A. Item 11, column A, must equal Schedule RC, item 12.

Legal Title of Bank FDIC Certificate Number: 57404

11.

# Schedule RC-R—Continued

#### Part II — Continued

	(Column K)		(Column L)		(Column M)		(Column N)	(Column O)	(Column P)	(Column Q)	(Column R)	
											Application of	
					Allocation by Ris	sk-Weig	ht Category				Other Risk-	
											Weighting	
											Exposure	
	250%		300%		400%		600%	625%	937.5%	1250%	Amount	
Dollar Amounts in Thousands	Amount		Amount		Amount		Amount	Amount	Amount	Amount	Amount	
	RCON S504		RCON S505		RCON S506		RCON S507			RCON S510	RCON H300	
11. Total balance sheet Assets(1)	0		0		0		0			0	0	

(1) For each of columns A through R of item 11, report the sum of items 1 through 9. For item 11, the sum of columns B through R must equal column A. Item 11, column A, must equal Schedule RC, item 12.

Legal Title of Bank FDIC Certificate Number: 57404

# Schedule RC-R—Continued

#### Part II — Continued

	(Column A)		(Column B)	(Column C)	((	Column D)	(Column E)	(Column F)	(Column G)	(Column H)	
	Face, Notional,	CCF	Credit		`	;	ation by Risk-We	, ,			
	or Other	(1)	Equivalent								
	Amount		Amount(2)	0%		2%	4%	10%	20%	50%	
Dollar Amounts in Thousands	Amount		Amount	Amount		Amount	Amount	Amount	Amount	Amount	
Derivatives, Off-Balance											
Sheet Items, and Other											
Items Subject to Risk											
Weighting (Excluding											
Securitization											
Exposures)(3)	-	<b>,</b> ,						1			
12. Financial standby letters of	RCON D991		RCON D992	RCON D993		RCON HJ92	RCON HJ93		RCON D994	RCON D995	
credit	C	1.0	0	0		0	0	J	0	0	12
13. Performance standby											
letters of credit and		, I									
transaction-related	RCON D997		RCON D998	RCON D999					RCON G603	RCON G604	
contingent items	C	0.5	0	0					0	0	13
14. Commercial and similar											
letters of credit with an		, I						ı			
original maturity of one	RCON G606		RCON G607	RCON G608		RCON HJ94	RCON HJ95		RCON G609	RCON G610	
year or less	C	0.2	0	0		0	0	J	0	0	14
15. Retained recourse on small		, I									
business obligations sold	RCON G612		RCON G613	RCON G614					RCON G615	RCON G616	
with recourse	0	1.0	0	0					0	0	15

(1) Credit conversion factor.

(2) Column A multiplied by credit conversion factor. For each of items 12 through 21, the sum of columns C through J plus column R must equal column B.

(3) All derivatives and off-balance sheet items that are securitization exposures are to be excluded from items 12 through 21 and are to be reported instead in item 10.

Legal Title of Bank FDIC Certificate Number: 57404

# Schedule RC-R—Continued

#### Part II — Continued

	(Column I)	(Column J)
	Allocation by	Risk-Weight Category
	100%	150%
Dollar Amounts in Thousands	Amount	Amount
Derivatives, Off-Balance		
Sheet Items, and Other		
Items Subject to Risk-		
Weighting (Excluding		
Securitization		
Exposures)(1)		
12. Financial standby letters of	RCON D996	RCON S511
credit	0	0 12
13. Performance standby		
letters of credit and		
transaction-related	RCON G605	RCON S512
contingent items	0	0 13
14. Commercial and similar		
letters of credit with an		
original maturity of one	RCON G611	RCON S513
year or less	0	0 14
15. Retained recourse on small		
business obligations sold	RCON G617	RCON S514
with recourse	0	0 15

(1) All derivatives and off-balance sheet items that are securitization exposures are to be excluded from items 12 through 21 and are to be reported instead in item 10.

Legal Title of Bank FDIC Certificate Number: 57404 FFIEC 041 Page 75 of 87 RC-59

# Schedule RC-R—Continued

#### Part II — Continued

	(Column A)		(Column B)		(Column C)	(Column D)	(Column E)	(Column F)	(Column G)	
	Face, Notional,	CCF	Credit				Allocation by Ris	k-Weight Catego	ry	
	or Other	(1)	Equivalent							ĺ
	Amount		Amount(2)		0%	2%	4%	10%	20%	
Dollar Amounts in Thousands	Amount		Amount		Amount	Amount	Amount	Amount	Amount	
16. Repo-style	RCON S515		RCON S516		RCON S517	RCON S518	RCON S519		RCON S520	ĺ
transactions(3)	0	1.0	C		0	0	0		0	16.
17. All other off-balance sheet	RCON G618		RCON G619		RCON G620				RCON G621	l
liabilities	0	1.0			0				0	17.
18. Unused commitments (exclude unused										
commitments to asset-backed commercial										
paper conduits):				-				,		
a. Original maturity of one	RCON S525		RCON S526		RCON S527	RCON HJ96	RCON HJ97		RCON S528	
year or less	0	0.2			0	0	0		0	18.a.
b. Original maturity	RCON G624		RCON G625		RCON G626	RCON HJ98	RCON HJ99		RCON G627	
exceeding one year	0	0.5			0	0	0	ļ	0	18.b.
19. Unconditionally cancelable	RCON S540		RCON S541							
commitments	0	0.0								19.
20. Over-the-counter			RCON S542		RCON S543	RCON HK00	RCON HK01	RCON S544	RCON S545	
derivatives	-				0	0	0	0	0	20.
21. Centrally cleared			RCON S549		RCON S550	RCON S551	RCON S552		RCON S554	
derivatives			(		0	0	0	J	0	21.
22. Unsettled transactions	RCON H191				RCON H193				RCON H194	
(failed trades)(4)	0				0				0	22.

(1) Credit conversion factor.

(2) For items 16 through 19, column A multiplied by credit conversion factor.

(3) Includes securities purchased under agreements to resell (reverse repos), securities sold under agreements to repurchase (repos), securities borrowed, and securities lent.

(4) For item 22, the sum of columns C through Q must equal column A.

Legal Title of Bank FDIC Certificate Number: 57404

Schedule RC-R—Continued

#### Part II — Continued

	(Column H)	(Column I)	(Column J)	
	Allocati	ion by Risk-Weight Catego	ry	
	50%	100%	150%	
Dollar Amounts in Thousands	Amount	Amount	Amount	
16. Repo-style	RCON S521	RCON S522	RCON S523	
transactions(1)	0	0	0	16.
17. All other off-balance sheet	RCON G622	RCON G623	RCON S524	
liabilities	0	0	0	17.
<ol> <li>Unused commitments (exclude unused commitments to asset-backed commercial paper conduits):</li> </ol>				
a. Original maturity of one	RCON S529	RCON S530	RCON S531	
year or less	0	0	0	18.a.
b. Original maturity	RCON G628	RCON G629	RCON S539	
exceeding one year	0	0	0	18.b.
19. Unconditionally cancelable commitments				19.
20. Over-the-counter	RCON S546	RCON S547	RCON S548	
derivatives	0	0	0	20.
21. Centrally cleared	RCON S555	RCON S556	RCON S557	
derivatives	0	0	0	21.
22 . Unsettled transactions	RCON H195	RCON H196	RCON H197	
(failed trades)(2)	0	0	0	22.

(1) Includes securities purchased under agreements to resell (reverse repos), securities sold under agreements to repurchase (repos), securities borrowed, and securities lent.

(2) For item 22, the sum of columns C through Q must equal column A.

Legal Title of Bank FDIC Certificate Number: 57404

## Schedule RC-R—Continued

Part II — Continued

	(Column	O) (Column F	) (Column Q)	(Column R)	(Column S)	]
				Applicati	on of Other	1
				Risk-W	/eighting	
				Approa	aches(1)	
				Credit	Risk-Weighted	1
	625%	937.5%	1250%	Equivalent	Asset	
				Amount	Amount	
Dollar Amounts in Thousands	Amoun	Amount	Amount	Amount	Amount	]
16. Repo-style				RCON H301	RCON H302	
transactions(2)					o 0	) 16.
17. All other off-balance sheet						
liabilities						17.
18. Unused commitments (exclude unused						
commitments to asset-backed						
commercial paper conduits):					-	
a. Original maturity of one				RCON H303	RCON H304	4
year or less					0 0	) 18.a.
b. Original maturity				RCON H307	RCON H308	4
exceeding one year					0 0	) 18.b.
19. Unconditionally cancelable						
commitments				_	-	19.
20. Over-the-counter				RCON H309	RCON H310	4
derivatives					0 0	20.
21. Centrally cleared						
derivatives				-		21.
22 . Unsettled transactions	RCON H1	98 RCON H199	RCON H200			L
(failed trades)(3)		0	0	0		22.

(1) Includes, for example, exposures collateralized by securitization exposures or mutual funds.

(2) Includes securities purchased under agreements to resell (reverse repos), securities sold under agreements to repurchase (repos), securities borrowed, and securities lent.

(3) For item 22, the sum of columns C through Q must equal column A.

Legal Title of Bank FDIC Certificate Number: 57404

# Schedule RC-R—Continued

#### Part II — Continued

	(Column C)	(Column D)	(Column E)		(Column F)	(Column G)	(Column H)	(Column I)	(Column J)	1
			Allocation by	Risk-Weig	ght Category					]
	0%	2%	4%		10%	20%	50%	100%	150%	
Dollar Amounts in Thousands	Amount	Amount	Amount		Amount	Amount	Amount	Amount	Amount	]
<ol> <li>Total assets, derivatives,</li> <li>off-balance sheet items, and</li> <li>other items subject to risk-weighting</li> <li>by risk-weight category(for each of columns C</li> </ol>										
through P,sum of items 11 through	RCON G630	RCON S558	RCON S559		RCON S560	RCON G631	RCON G632	RCON G633	RCON S561	]
22; for column Q, sum of items 10 through 22)	1,580	0		0	0	) 12,806	2,581	0	C	0 23
24. Risk weight factor	X 0%	X 2%	X 4%		X 10%	X 20%	X 50%	X 100%	X 150%	24
25. Risk-weighted assets by risk-weight category (for			_							
each column, item 23	RCON G634	RCON S569	RCON S570		RCON S571	RCON G635	RCON G636	RCON G637	RCON S572	]
multiplied by item 24)	0	0		0	0	2,561	1,291	0	(	<b>o</b> 25

Legal Title of Bank FDIC Certificate Number: 57404

### Schedule RC-R—Continued

#### Part II — Continued

	(Column K)		(Column L)		(Column M)		(Column N)	(Column O)	(Column P)	(Column Q)	]
					Allocation by Ris	k-Weig	ht Category				
	250%		300%		400%		600%	625%	937.5%	1250%	
Dollar Amounts in Thousands	Amount		Amount		Amount		Amount	Amount	Amount	Amount	
23. Total assets, derivatives, off-balance sheet items, and other items subject to risk-weighting by risk-weight category(for each of column C											
through P,sum of items 11 through	RCON S562		RCON S563		RCON S564		RCON S565	RCON S566	RCON S567	RCON S568	-
22; for column Q, sum ofitems 10 through 22)	0		0		0		0	0		· · · · · ·	23
24. Risk weight factor	X 250%		X 300%	J	X 400%		X 600%	X 625%	X 937.5%	X 1250%	24
25. Risk-weighted assets by risk-weight	RCON S573		RCON S574	1	RCON S575	1	RCON S576	RCON S577	RCON S578	RCON S579	
category (for each column, item 23	RCON 5573		RCON 5574		RCON 5575		RCUN 5576				25
multiplied by item 24)	Y		0		0		· · · · ·	· ·	/ C	/j 0	<u> </u>
							Totals				
	Dollar Amounts in						Amount				
26. Risk-weighted assets base for purposes of calculation	ing the allowance f	or loan	and lease				RCON S580				
losses 1.25 percent threshold(1)							3,852	26			
27. Standardized market-risk weighted assets (applical	ble only to banks th	nat are	covered				RCON S581				
by the market risk capital rules)							0	27			
28. Risk-weighted assets before deductions for excess allowance for loan and lease losses							RCON B704 3,852				
and allocated transfer risk reserve (2, 3)	d allocated transfer risk reserve (2, 3)							28			
29. LESS: Excess allowance for loan and lease losses(4	ess allowance for loan and lease losses(4, 5)						RCON A222 0	29			
							RCON 3128				
30. LESS: Allocated transfer risk reserve								30			
31. Total risk-weighted assets (item 28 minus items 29	and 30)						RCON G641 3,852	31			

(1) For institutions that have adopted ASU 2016-13, the risk-weighted assets base reported in item 26 is for purposes of calculating the adjusted allowances for credit losses( AACL) 1.25 percent threshold.

(2) Sum of items 2.b through 20, column S; items 9.a, 9.b, 9.c, 9.d, and 10, columns T and U; item 25, columns C through Q; and item 27 (if applicable).

- (3) For institutions that have adopted ASU 2016-13, the risk-weighted assets reported in item 28 represents the amount of risk-weighted assets before deductions for excess AACL and allocated transfer risk reserve.
- (4) Institutions that have adopted ASU 2016-13 should report the excess AACL.
- (5) Institutions that have adopted ASU 2016-13 and have elected to apply the 3-year or the 5-year 2020 CECL transition provision should subtract the applicable portion of the AACL transitional amount or the modified AACL transitional amount, respectively, from the AACL, as defined in the regulatory capital rule, before determining the amount of excess AACL.

Legal Title of Bank FDIC Certificate Number: 57404

# Schedule RC-R—Continued

#### Part II — Continued

#### Memoranda

Dollar Amounts in Thousands	Amount				
1. Current credit exposure across all derivative contracts covered by the regulatory					
capital rules	0	M.1			

		W	ith a ren	naining maturity	/ of		]
		(Column A) One year or less		(Column B) Over one year through five years		Column C) r five years	
Dollar Amounts in Thousands	RCON	Amount	RCON	Amount	RCON	Amount	1
2. Notional principal amounts of over-the-							
counter derivative contracts:							4
a. Interest rate	S582	0	S583		S584	0	<u>^</u>
b. Foreign exchange rate and gold	S585	0			S587	0	<u>^</u>
c. Credit (investment grade reference asset)	S588	-	S589		S590	0	<u>^</u>
d. Credit (non-investment grade reference asset)	S591	-	S592		S593	0	<u></u> ∧
e. Equity	S594		S595	-	S596	0	<u>^</u>
f. Precious metals (except gold)	S597		S598	-	S599	0	) ľ
g. Other	S600	0	S601	0	S602	0	) [
. Notional principal amounts of centrally							
cleared derivative contracts:							4
a. Interest rate	S603	0			S605	0	) ľ
b. Foreign exchange rate and gold	S606		S607		S608	0	) N
c. Credit (investment grade reference asset)	S609		S610		S611	0	<u>^</u>
d. Credit (non-investment grade reference asset)	S612		S613		S614	0	<u></u> ∧
e. Equity	S615	-	S616		S617	0	) <b>∧</b>
f. Precious metals (except gold)	S618		S619		S620	0	) <b>∧</b>
g. Other	S621	0	S622	0	S623	0	) [

	DollarAmounts in Thousands	RCON	Amount	
4. Amount of allowances for credit losses on purchased credit-deteriorated as	sets:(1)			
a. Loans and leases held for investment		JJ30	N/A	M.4.a.
b. Held-to-maturity debt securities		JJ31	N/A	M.4.b.
c. Other financial assets measured at amortized cost		JJ32	N/A	M.4.c.

(1) Memorandum items 4.a through 4.c should be completed only by institutions that have adopted ASU 2016-13.

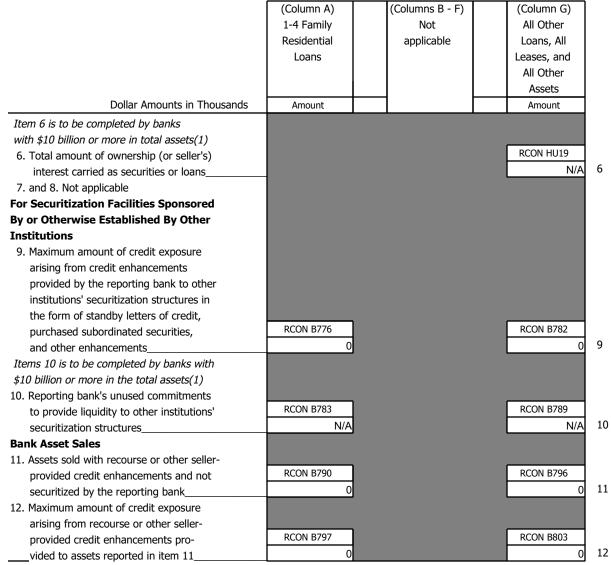
Legal Title of Bank FDIC Certificate Number: 57404 FFIEC 041 Page 80 of 87 RC-64

# Schedule RC-S—Servicing, Securitization, and Asset Sale Activities

	(Column A)	(Columns B - F)	(Column G)	
	1-4 Family	Not	All Other	
	Residential	applicable	Loans, All	
	Loans		Leases, and	
			All Other	
			Assets	
Dollar Amounts in Thousands	Amount		Amount	
Bank Securitization Activities				
1. Outstanding principal balance of assets sold				
and securitized by the reporting bank with		-		
servicing retained or with recourse or other	RCON B705		RCON B711	
seller-provided credit enhancements	0		0	1
2. Maximum amount of credit exposure				
arising from recourse or other				
seller-provided credit enhancements				
provided to structures reported in	RCON HU09		RCON HU15	
item 1 in the form of:	0		0	2
3. Not applicable				
4. Past due loan amounts included in item 1:	RCON B733		RCON B739	
a. 30-89 days past due	0		0	4.a
	RCON B740		RCON B746	
b. 90 days or more past due	0		0	4.b
5. Charge-offs and recoveries on assets sold				
and securitized with servicing retained or				
with recourse or other seller-provided credit				
enhancements (calendar year-to-date):	RIAD B747		RIAD B753	
a. Charge-offs	0		0	5.a
	RIAD B754		RIAD B760	
b. Recoveries	0		0	5.b

Legal Title of Bank FDIC Certificate Number: 57404 FFIEC 041 Page 80a of 87 RC-64a

### Schedule RC-S—Continued



(1) For the \$10 billion asset-size test for report dates through December 31, 2021, an institution may use the lesser of the total assets reported in its Report of Condition as of December 31, 2019, or June 30, 2020.

Legal Title of Bank FDIC Certificate Number: 57404

# Schedule RC-S—Continued

Dollar Amounts in Thousands	RCON	Amount	
1. Not applicable			
2. Outstanding principal balance of assets serviced for others (includes participations serviced for others):		•	
a. Closed-end 1-4 family residential mortgages serviced with recourse or other servicer-provided credit enhancements	B804	0	M.2.a
b. Closed-end 1-4 family residential mortgages serviced with no recourse or other servicer-provided credit enhancements	B805	0	M.2.b
c. Other financial assets (includes home equity lines)(1)	A591	0	M.2.c
d. 1-4 family residential mortgages serviced for others that are in process of foreclosure at quarter-end			
(includes closed-end and open-end loans)	F699	0	M.2.d
Memorandum item 3 is to be completed by banks with \$10 billion or more in total assets(2)			
3. Asset-backed commercial paper conduits:(2)			
a. Maximum amount of credit exposure arising from credit enhancements provided to conduit structures in the form of standby letters of			
credit, subordinated securities, and other enhancements:			
(1) Conduits sponsored by the bank, a bank affiliate, or the bank's holding company	B806	N/A	M.3.a.1
(2) Conduits sponsored by other unrelated institutions	B807	N/A	M.3.a.2
b. Unused commitments to provide liquidity to conduit structures:			
(1) Conduits sponsored by the bank, a bank affiliate, or the bank's holding company	B808	N/A	M.3.b.1
(2) Conduits sponsored by other unrelated institutions	B809	N/A	M.3.b.2
4. Outstanding credit card fees and finance charges included in Schedule RC-S, item 1, column G(2, 3)	C407	0	M.4

(1) Memorandum item 2.c is to be completed if the principal balance of other financial assets serviced for others is more than \$10 million.

(2) For the \$10 billion asset-size test for report dates through December 31, 2021, an institution may use the lesser of the total assets reported in its Report of Condition as of December 31, 2019, or June 30, 2020.

(3) Memorandum item 4 is to be completed by banks with \$10 billion or more in total assets that (1) together with affiliated institutions, have outstanding credit card receivables (as defined in the instructions) that exceed \$500 million as of the report date or (2) are credit card specialty banks as defined for Uniform Bank Performance Report purposes.

Legal Title of Bank FDIC Certificate Number: 57404

# Schedule RC-T—Fiduciary and Related Services

			1
	RCON	YES / NO	
1. Does the institution have fiduciary powers? (If "NO," do not complete Schedule RC-T)	A345	YES	1
	RCON	YES / NO	
2. Does the institution exercise the fiduciary powers it has been granted?	A346	YES	2
			_
3. Does the institution have any fiduciary or related activity (in the form of assets or accounts)	RCON	YES / NO	
to report in this schedule? (If "NO," do not complete the rest of Schedule RC-T.)	B867	YES	3

If the answer to item 3 is "YES," complete the applicable items of Schedule RC-T, as follows:

Institutions with total fiduciary assets (item 10, sum of columns A and B) greater than \$250 million (as of the preceding December 31) or with gross fiduciary and related services income greater than 10 percent of revenue (net interest income plus noninterest income) for the preceding calendar year must complete:

- Items 4 through 22 and Memorandum item 3 quarterly,
- Items 23 through 26 annually with the December report, and
- Memorandum items 1,2, and 4 annually with the December report.

Institutions with total fiduciary assets (item 10, sum of columns A and B) less than or equal to

\$250 million (as of the preceding December 31) that do not meet the fiduciary income test for quarterly reporting must complete:

- Items 4 through 13 annually with the December report, and
- Memorandum items 1 through 3 annually with the December report.
- Institutions with total fiduciary assets greater than \$100 million but less than or equal to \$250 million (as of the preceding December 31) that do not meet the fiduciary income test for quarterly reporting must also complete Memorandum item 4 annually with the December report.

	(Caluma A)	(Column D)				
	(Column A)	(Column B)		(Column C)	(Column D)	
	Managed	Non-Managed		Number of	Number of	
	Assets	Assets		Managed	Non-Managed	
				Accounts	Accounts	
Dollar Amounts in Thousands	Amount	Amount		Number	Number	
Fiduciary and Related Assets	RCON B868	RCON B869		RCON B870	RCON B871	
4. Personal trust and agency accounts	271,248	0		110	0	4
5. Employee benefit and retirement-			_			
related trust and agency accounts:	RCON B872	RCON B873		RCON B874	RCON B875	
a. Employee benefit-defined contribution	4,655	0		2	0	5.a
	RCON B876	RCON B877		RCON B878	RCON B879	
b. Employee benefit-defined benefit	9,596	0		5	0	5.b
c. Other employee benefit and	RCON B880	RCON B881		RCON B882	RCON B883	
retirement-related accounts	398,879	0		361	0	5.c
	RCON B884	RCON B885		RCON C001	RCON C002	
6. Corporate trust and agency accounts	0	0		0	0	6
7. Investment management and	RCON B886	RCON J253		RCON B888	RCON J254	
investment advisory agency accounts	4,456,480	0		682	0	7
8. Foundation and endowment trust and	RCON J255	RCON J256		RCON J257	RCON J258	
agency accounts	830,467	0		52	0	8
	RCON B890	RCON B891		RCON B892	RCON B893	
9. Other fiduciary accounts	0	0		0	0	9
10. Total fiduciary accounts	RCON B894	RCON B895		RCON B896	RCON B897	
(sum of items 4 through 9)	5,971,325	0		1,212	0	10

# Schedule RC-T—Continued

	(Column A)	(Column B)		(Column C)	(Column D)	
	Managed	Non-Managed		Number of	Number of	
	Assets	Assets		Managed	Non-Managed	
				Accounts	Accounts	
Dollar Amounts in Thousands	Amount	Amount		Number	Number	
		RCON B898			RCON B899	
11. Custody and safekeeping accounts		1,352			3	11
12. Not applicable						
13. Individual Retirement Accounts,						
Health Savings Accounts, and			,			
other similar accounts (included in	RCON J259	RCON J260		RCON J261	RCON J262	
items 5.c and 11)	398,879	0		361	0	13

	Dollar Amounts in Thousands	RIAD	Amount	
Fiduciary and Related Services Income				
14. Personal trust and agency accounts		B904	1,103	14
15. Employee benefit and retirement-related trust and agency accounts:				
a. Employee benefit—defined contribution		B905	19	15.a
b. Employee benefit—defined benefit		B906	39	15.b
c. Other employee benefit and retirement-related accounts		B907	1,732	15.c
16. Corporate trust and agency accounts		A479	0	16
17. Investment management and investment advisory agency accounts		J315	15,894	17
18. Foundation and endowment trust and agency accounts		J316	2,823	18
19. Other fiduciary accounts		A480	0	19
20. Custody and safekeeping accounts		B909	2	20
21. Other fiduciary and related services income		B910	0	21
22. Total gross fiduciary and related services income (sum of items 14 through 21)				
(must equal Schedule RI, item 5.a)		4070	21,612	22
23. LESS: Expenses		C058	N/A	23
24. LESS: Net losses from fiduciary and related services		A488	N/A	24
25. PLUS: Intracompany income credits for fiduciary and related services		B911	N/A	25
26. Net fiduciary and related services income		A491	N/A	26

		(Column A)	(Column B)		(Column C)		
	Perso	nal Trust and	Emp	oloyee Benefit	All Other Accounts		
		Agency and	and	l Retirement-			
		Investment	Rela	ted Trust and			
Memoranda	M   M	lanagement	Age	ncy Accounts			
Dollar Amounts in Thousands	Age	ncy Accounts					
1. Managed assets held in fiduciary accounts:	RCON	Amount	RCON	Amount	RCON	Amount	
a. Noninterest-bearing deposits	J263	N/A	J264	N/A	J265	N/A	M.1.a
b. Interest-bearing deposits	J266	N/A	J267	N/A	J268	N/A	M.1.b
c. U.S. Treasury and U.S.							
Government agency obligations	J269	N/A	J270	N/A	J271	N/A	M.1.c
d. State, county, and municipal obligations	J272	N/A	J273		J274	N/A	M.1.d
e. Money market mutual funds	J275	N/A	J276	N/A	J277	N/A	M.1.e
f. Equity mutual funds	J278	N/A	J279		J280	N/A	M.1.f
g. Other mutual funds	J281	N/A	J282	N/A	J283	N/A	M.1.g
h. Common trust funds and							
collective investment funds	J284		J285		J286	N/A	M.1.h
i. Other short-term obligations	J287	N/A	J288	N/A	J289	N/A	M.1.i
j. Other notes and bonds	J290	N/A	J291	N/A	J292	N/A	M.1.j
k. Investments in unregistered funds and							
private equity investments	J293	N/A	J294	N/A	J295	N/A	M.1.k

# Schedule RC-T—Continued

	(Column A)			Column B)	((	Column C)	
Memoranda—Continued	Perso	Personal Trust and Employee Benefit			All Of	ther Accounts	
	A	gency and	and	Retirement-			
	I	nvestment	Rela	ted Trust and			
	М	anagement	Age	ncy Accounts			
Dollar Amounts in Thousands	Age	ncy Accounts					
	RCON	Amount	RCON	Amount	RCON	Amount	
1. I. Other common and preferred stocks	J296	N/A	J297	N/A	J298	N/A	M.1.I
m. Real estate mortgages	J299	N/A	J300	N/A	J301	N/A	M.1.m
n. Real estate	J302	N/A	J303	N/A	J304	N/A	M.1.n
o. Miscellaneous assets	J305	N/A	J306	N/A	J307	N/A	M.1.o
p. Total managed assets held in							
fiduciary accounts (for each							
column, sum of Memorandum							
items 1.a through 1.o)	J308	N/A	J309	N/A	J310	N/A	M.1.p
				(Column A)	· `	Column B) Jumber of	
			Mar	aged Assets			
						ged Accounts	
Dollar Amounts ir	n Thous	ands	RCON	Amount	RCON	Number	
1. q. Investments of managed fiduciary accounts in							
advised or sponsored mutual funds			J311	N/A	J312	N/A	M.1.q
				(Column A)		(Column B)	
				Number of		incipal Amount	
				Issues	(	Dutstanding	
Dollar Amounts ir	n Thousa	ands	RCON	Number		Amount	
2. Corporate trust and agency accounts:			0007			RCON B928	M 2 -
a. Corporate and municipal trusteeships			B927	N/A		N/A	M.2.a
			J313			RCON J314 N/A	M.2.a.1
(1) Issues reported in Memorandum item 2.a. that are in default_			B929	N/A N/A			M.2.a.1 M.2.b
b. Transfer agent, registrar, paying agent, and other corporate agency			0929	N/A			11.2.0
Memorandum items 3.a through 3.h are to be completed by banks wi	th colle	ctive investment f	unds ar	nd common trust	funds		
with a total market value of \$1 billion or more as of the preceding Dec	ember .	31.					

Memorandum item 3.h only is to be completed by banks with collective investment funds and common trust funds with a total market value of less than \$1 billion as of the preceding December 31		(Column A) Number of Funds	Mai Fi		
Dollar Amounts in Thousands	RCON	Number	RCON	Amount	
3. Collective investment funds and common trust funds:					
a. Domestic equity	B931	N/A	B932	N/A	M.3.a
b. International/Global equity	B933	N/A	B934	N/A	M.3.b
c. Stock/Bond blend	B935	N/A	B936	N/A	M.3.c
d. Taxable bond	B937	N/A	B938	N/A	M.3.d
e. Municipal bond	B939	N/A	B940	N/A	M.3.e
f. Short term investments/Money market	B941	N/A	B942	N/A	M.3.f
g. Specialty/Other	B943	N/A	B944	N/A	M.3.g
h. Total collective investment funds (sum of Memorandum items 3.a through 3.g)	B945	0	B946	0	M.3.h

# Schedule RC-T—Continued

		(Column A) (Column B) Gross Losses Gross Losses		(Column B)			
Memoranda—Continued	G			Recoveries			
	Managed Non-Managed						
		Accounts		Accounts			
Dollar Amounts in Thousands	RIAD	Amount	RIAD	Amount	RIAD	Amount	
4. Fiduciary settlements, surcharges and other losses:		_					
a. Personal trust and agency accounts	B947	N/A	B948	N/A	B949	N/A	M.4.a
b. Empolyee benefit and							
retirement related trust and agency accounts	B950	N/A	B951	N/A	B952	N/A	M.4.b
c. Investment management							
and investment advisory agency accounts	B953	N/A	B954	N/A	B955	N/A	M.4.c
d. Other fiduciary accounts and related services	B956	N/A	B957	N/A	B958	N/A	M.4.d
e. Total fiduciary settlements, surcharges, and other losses							
(sum of Memorandum items 4.a through 4.d) (sum of							
columns A and B minus column C must equal					-		
Schedule RC-T, item 24)	B959	N/A	B960	N/A	B961	N/A	M.4.e

Person to whom questions about Schedule RC-T—Fiducia	ary and Related Services should be directed:
Tammy Messmer	
Name and Title (TEXT B962)	
tmessmer@provtrust.com	
E-mail Address (TEXT B926)	
(262) 521-2322	
Telephone: Area Code/Phone Number/Extension (	TEXT B963) FAX: Area Code/Phone Number (TEXT B964)

# Schedule RC-V— Variable Interest Entities (1)

		Column A) zation Vehicles			Column B) Other VIEs	
Dollar Amounts in Thousands	RCON	Amount		RCON	Amount	
1. Assets of consolidated variable	liteen	, inconte		noon	, anounc	
interest entities (VIEs) that can						
be used only to settle obligations						
of the consolidated VIEs:						
a. Cash and balances due						
from depository institutions	J981	0		JF84	0	1.a
b. Securities not held for trading	HU20	0		HU21	0	1.b
c. Loans and leases held for investment,						
net of allowance, and held for sale	HU22	0		HU23	0	1.c
d. Other real estate owned	K009	0		JF89	0	1.d
e. Other assets	JF91	0		JF90	0	1.e
2. Liabilities of consolidated VIEs						
for which creditors do not have						
recourse to the general credit of						
the reporting bank:						
a. Other borrowed money	JF92	0		JF85	0	2.a
b. Other liabilties	JF93	0		JF86	0	2.b
3. All other assets of consolidated						
VIEs (not included in items 1.a.						
through 1.k above)	K030	0		JF87	0	3
4. All other liabilities of						
consolidated VIEs (not included			1			
in items 2.a through 2.e above)	K033	0		JF88	0	4
5. Total assets of asset-backed commercial paper				RCON	Amount	
(ABCP) conduit VIEs	_			JF77	0	5
6. Total liabilities of ABCP conduit VIEs				JF78	0	6

(1) Institutions that have adopted ASU 2016-13 should report assets net of any applicable allowance for credit losses.

# Optional Narrative Statement Concerning the Amounts Reported in the Consolidated Reports of Condition and Income

The management of the reporting bank may, if it wishes, submit a brief narrative statement on the amounts reported in the consolidated Reports of Condition and Income. This optional statement will be made available to the public, along with the publicly available data in the consolidated Reports of Condition and Income, in response to any request for individual bank report data. However, the information reported in Schedule RI-E, item 2.g; Schedule RC-C, part I, Memorandum items 17.a and 17.b; Schedule RC-O, Memorandum items 6 through 9,14, 15 and 18; and Schedule RC-P, items 7.a and 7.b, is regarded as confidential and will not be made available to the public on an individual institution basis. BANKS CHOOSING TO SUBMIT THE NARRATIVE STATEMENT SHOULD ENSURE THAT THE STATEMENT DOES NOT CONTAIN THE NAMES OR OTHER IDENTIFICATIONS OF INDIVIDUAL BANK CUSTOMERS, REFERENCES TO THE AMOUNTS REPORTED IN THE CONFIDENTIAL ITEMS IDENTIFIED ABOVE, OR ANY OTHER INFORMATION THAT THEY ARE NOT WILLING TO HAVE MADE PUBLIC OR THAT WOULD COMPROMISE THE PRIVACY OF THEIR CUSTOMERS. Banks choosing not to make a statement may check the "No comment" box below and should make no entries of any kind in the space provided for the narrative statement; i.e., DO NOT enter in this space such phrases as "No statement," "Not applicable," "N/A", "No comment," and "None."

The optional statement must be entered on this sheet. The statement should not exceed 100 words. Further, regardless of the number of words, the statement must not exceed 750 characters, including punctuation, indentation, and standard spacing between words and sentences. If any submission should exceed 750 characters, as defined, it will be truncated at 750 characters with no notice to the submitting bank and the truncated statement will appear as the bank's statement both on agency computerized records and in computer-file releases to the public.

All information furnished by the bank in the narrative statement must be accurate and not misleading. Appropriate efforts shall be taken by the submitting bank to ensure the statement's accuracy.

If, subsequent to the original submission, material changes are submitted for the data reported in the consolidated Reports of Condition and Income, the existing narrative statement will be deleted from the files, and from disclosure; the bank, at its option, may replace it with a statement, appropriate to the amended data.

The optional narrative statement will appear in agency records and in release to the public exactly as submitted (or amended as described in the preceding paragraph) by the management of the bank (except for the truncation of the statements exceeding the 750-character limit described above). THE STATEMENT WILL NOT BE EDITED OR SCREENED IN ANY WAY BY THE SUPERVISORY AGENCIES FOR ACCURACY OR RELEVANCE. DISCLOSURE OF THE STATEMENT SHALL NOT SIGNIFY THAT ANY FEDERAL SUPERVISORY AGENCY HAS VERIFIED OR CONFIRMED THE ACCURACY OF THE INFORMATION CONTAINED THEREIN. A STATEMENT TO THIS EFFECT WILL APPEAR ON ANY PUBLIC RELEASE OF THE OPTIONAL STATEMENT SUBMITTED BY THE MANAGEMENT OF THE REPORTING BANK.

	RCON	YES / NO
Comments?	6979	NO

BANK MANAGEMENT STATEMENT (please type or print clearly;750 character limit):

Consolidating domestic subsidiaries of

Provident Trust Company

in the state of WI at close of business on September 30, 2021

published in response to call made by (Enter additional information below)

### **Statement of Resources and Liabilities**

### ASSETS

Dollar Amounts in Thousands

Cash and balances due from depository institutions:		
Noninterest-bearing balances and currency and coin		12,806
Interest-bearing balances		0
Securities:	I	·
		0
Held-to-maturity securities		
Available-for-sale securities		1,865
Equity securities with readily determinable fair values not held for trading		2,299
Federal funds sold and securities purchased under agreements to resell:	ſ	
Federal funds sold		0
Securities purchased under agreements to resell		0
Loans and lease financing receivables:	ſ	
Loans and leases held for sale		0
Loans and leases, net of unearned income	0	
LESS: Allowance for loan and lease losses	0	
Loans and leases, net of unearned income and allowance		0
Trading Assets		0
Premises and fixed assets (including capitalized leases)		10
Other real estate owned		0
Investments in unconsolidated subsidiaries and associated companies		0
Direct and indirect investments in real estate ventures		0
Intangible assets (from Schedule RC-M)		98
Other assets		0
Total assets		17,078

# **REPORT OF CONDITION (Continued)**

#### LIABILITIES

Dollar Amounts in Thousands

Deposits:		
In domestic offices		0
Noninterest-bearing	0	
Interest-bearing	0	
Federal funds purchased and securities sold under agreements to repurchase:		
Federal funds purchased		0
Securities sold under agreements to repurchase		0
Trading liabilities		0
Other borrowed money (includes mortgage indebtedness and obligations under capitalized leases)		0
Subordinated notes and debentures		0
Other liabilities		500
Total liabilities		500

#### **EQUITY CAPITAL**

Bank Equity Capital	
Perpetual preferred stock and related surplus	0
Common stock	400
Surplus (excludes all surplus related to preferred stock)	1,667
Retained earnings	14,507
Accumulated other comprehensive income	4
Other equity capital components	0
Total bank equity capital	16,578
Noncontrolling (minority) interest in consolidated subsidiaries	0
Total equity capital	16,578
Total liabilities and equity capital	17,078

We, the undersigned directors (trustees), attest to the correctness of the Reports of Condition and Income (including the supporting schedules) for this report date and declare that the Reports of Condition and Income have been examined by us and to the best of our knowledge and belief have been prepared in conformance with the instructions issued by the appropriate Federal regulatory authority and are true and correct.

Director #1	
Director #2	
Director #3	

#### I, James Daley, Compliance Officer

(Name, Title)

of the above named bank do hereby declare that this Report of Condition is true and correct to the best of my knowledge and belief.